
TIP-ON

for doors







Opening handle-less doors

Handle-less furniture are becoming more and more popular in the living area. Blum is able to assist with this trend through TIP-ON — the mechanical solution for opening doors.



Optimal opening

Doors open easily with just a light touch. Doors only open far enough to allow a glimpse of the inside without affecting the freedom of movement within the room.



Secure closing

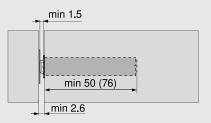
With TIP-ON, doors close simply and securely. All you need to do is press on the door or push it closed. A magnet along with a screw-on plate ensures that the door remains securely closed.

i

Easy assembly

TIP-ON for doors has few parts and is easy to assemble.
Ideally, TIP-ON should be located at the optimum handle fixing position. There is a standard version for overlay doors and an extended version for high cabinets and inset doors.

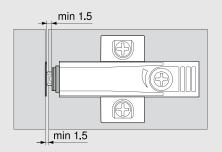
TIP-ON assembly options:



() For extended version

1. Drilling assembly

TIP-ON can be easily installed by drilling the end panel. When drilling, you only need to plan a front gap of 2.6 mm.



2. Assembly with adapter plate

Can also be assembled using an adapter plate (horizontal or cruciform). Fixing using an adapter plate requires a gap of only 1.5 mm.