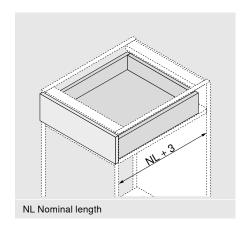
# TAND EM 19 mm The runner system for thick drawer sides Technical data sheet **Ablum** www.blum.com



# 560F locking device feature – full extension – BLUMOTION



- Concealed TANDEM 19 mm full extension for wooden drawers with a panel thickness of 17 to 19 mm
- Includes integrated BLUMOTION motion technology for soft and effortless closing
- Compatible with the SERVO-DRIVE electrical opening support system
- Low-friction cylindrical nylon rollers ensure a feather-light glide
- Tool-free height adjustment via a locking device
- Tool-free integrated front tilt adjustment

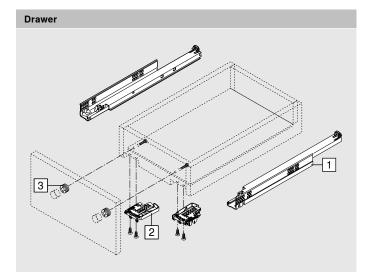


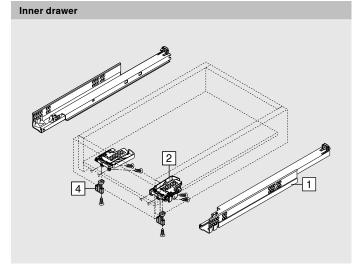
# **Ordering information**

1	Runners left/right	
	Nominal length NL (mm)	30 kg
	250	560F2500B
	270	560F2700B
	300	560F3000B
	350	560F3500B
	400	560F4000B
	450	560F4500B
	500	560F5000B
	550	560F5500B
	600	560F6000B

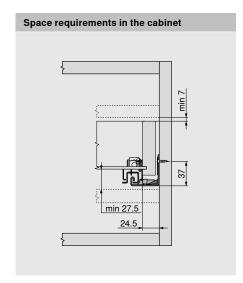
2	Locking device left/right		
	Colour	Material	
	Orange	Nylon/zinc	T51.1700.04
With height adjus	stment		
Order left/right			

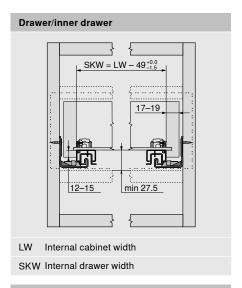
3	Front adjuster		
	Colour	Material	
	Natural	Nylon	295.1000
4	POSISTOP		
	Colour	Material	
	RAL 7037 dust grey	Nylon	298.5500
Depth stop			
Can only be combined with locking device T51.1700.04			
Only for inset applications			

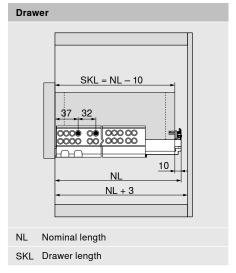


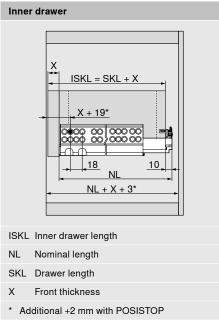


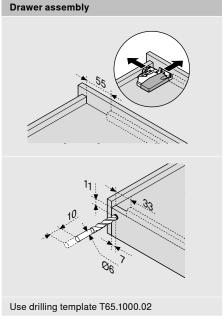
# 560F locking device feature - full extension - BLUMOTION







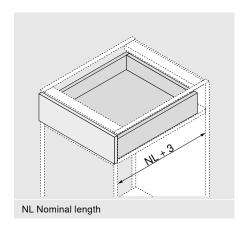




# 560F locking device feature - full extension - TIP-ON



- Concealed TANDEM 19 mm full extension for wooden drawers with a panel thickness of 17 to 19 mm
- Includes integrated TIP-ON motion technology the mechanical opening support system
- Low-friction cylindrical nylon rollers ensure a feather-light glide
- Tool-free height adjustment via a locking device
- Tool-free integrated front tilt adjustment
- Tool-free integrated depth adjustment
- Recommendation: optional TIP-ON synchronisation for secure triggering even with wide fronts

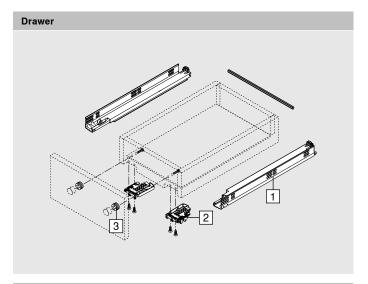


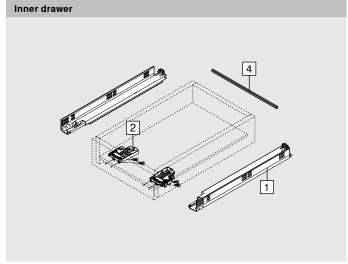
# **Ordering information**

1	Runners left/right	
	Nominal length NL (mm)	30 kg
	250	560F2500T
	270	560F2700T
	300	560F3000T
	350	560F3500T
	400	560F4000T
•	450	560F4500T
	500	560F5000T
	550	560F5500T
	600	560F6000T

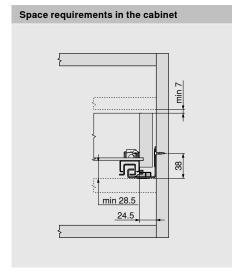
2	Locking device left/right		
	Colour	Material	
	Orange	Nylon/zinc	T51.1700.04
With height adjus	stment		
Order left/right			

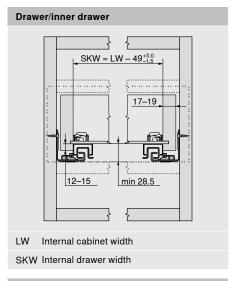
3	Front adjuster			
	Colour	Material		
	Natural	Nylon	295.1000	
4	TIP ON ovnobroni	action linkage		
4	TIP-ON synchroni	Sation illikage		
	Cabinet width KB (mm)	Version		
	Up to 1200	Profile linkage	T57.1140S	
For cutting to size				
We recommend the use of a synchronisation linkage for every cabinet width.  Cutting dimensions: internal cabinet width LW - 39 mm				

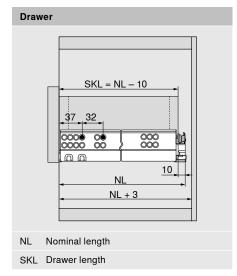


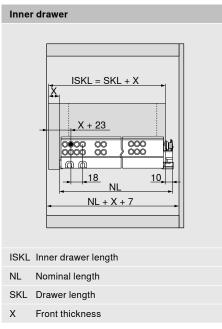


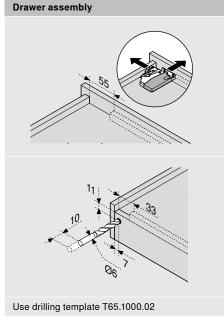
#### 560F locking device feature - full extension - TIP-ON

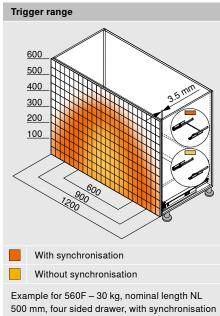













# 550F locking device feature - single extension - BLUMOTION



- Concealed TANDEM 19 mm single extension for wooden drawers with a panel thickness of 17 to 19 mm
- With soft end stop when opening and integrated BLUMOTION motion technology for soft and effortless closing
- Compatible with the SERVO-DRIVE electrical opening support system
- Low-friction cylindrical nylon rollers ensure a feather-light glide
- Tool-free height adjustment via a locking device



# **Ordering information**

1	Runners left/right		
	Nominal length NL (mm)	30 kg	
	270	550F2700B	
	300	550F3000B	
	350	550F3500B	
	400	550F4000B	
	450	550F4500B	
	500	550F5000B	
	550	550F5500B	
	600	550F6000B	
	650	550F6500B	

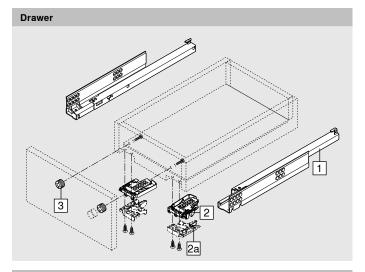
2	Locking device left/right		
	Colour	Material	
	Orange	Nylon/zinc	T51.1700.04
With height adjus	stment		
Order left/right			

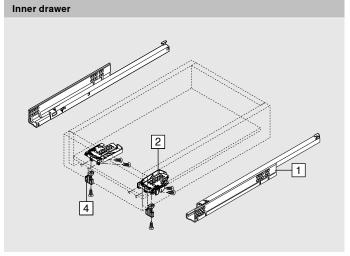
## Alternative to 2

2a	Single part locking device left/right		
	Colour	Material	
	RAL 7037 dust grey	Nylon	T51.1400
Order left/right			
Cannot be combined with POSISTOP			

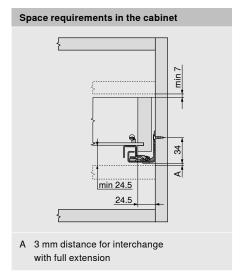
3	Front adjuster		
	Colour	Material	
	Natural	Nylon	295.1000

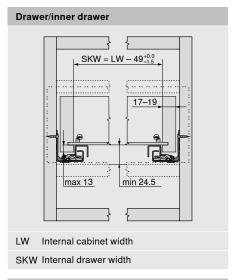
4	POSISTOP		
	Colour	Material	
	RAL 7037 dust grey	Nylon	298.5500
Depth stop			
Can only be combined with locking device T51.1700.04			
Only for inset applications			

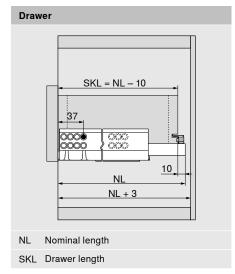


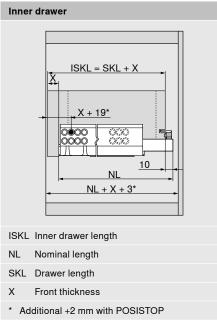


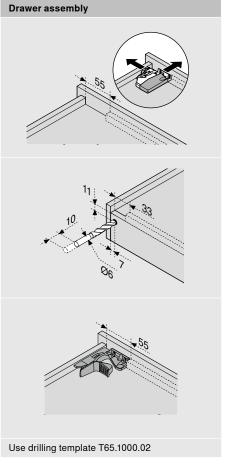
# 550F locking device feature - single extension - BLUMOTION












# 550F locking device feature - single extension - TIP-ON



- Concealed TANDEM 19 mm single extension for wooden drawers with a panel thickness of 17 to 19 mm
- With soft end stop when opening
- Includes integrated TIP-ON motion technology the mechanical opening support system
- Low-friction cylindrical nylon rollers ensure a feather-light glide
- Tool-free height adjustment via a locking device
- Tool-free integrated depth adjustment
- Recommendation: optional TIP-ON synchronisation for secure triggering even with wide fronts



# **Ordering information**

1	Runners left/right	
	Nominal length NL (mm)	30 kg
	270	550F2700T
	300	550F3000T
	350	550F3500T
	400	550F4000T
	450	550F4500T
•	500	550F5000T
	550	550F5500T
	600	550F6000T
	650	550F6500T

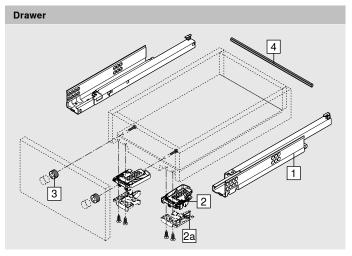
2	Locking device left/right			
	Colour	Material		
	Orange	Nylon/zinc	T51.1700.04	
With height adjustment				
Order left/right				

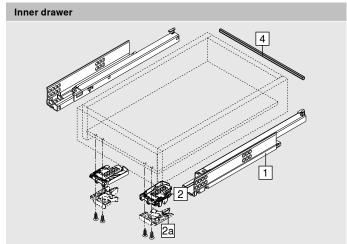
## Alternative to 2

2a	Single part locking device left/right		
20	Colour	Material	
	RAL 7037 dust grey	Nylon	T51.1400
Order left/right			
Cannot be combined with POSISTOP			

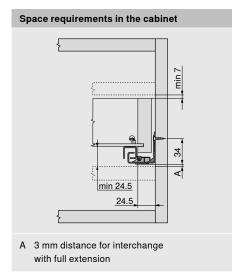
3	Front adjuster		
	Colour	Material	
	Natural	Nylon	295.1000

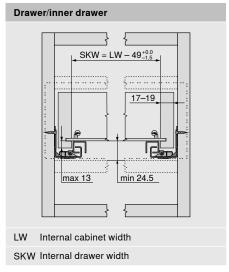
4	TIP-ON synchronisation linkage		
	Cabinet width KB (mm)		
	Up to 1200	Profile linkage	T57.1140S
For cutting to size			
We recommend the use of a synchronisation linkage for every cabinet width.  Cutting dimensions: internal cabinet width LW - 39 mm			

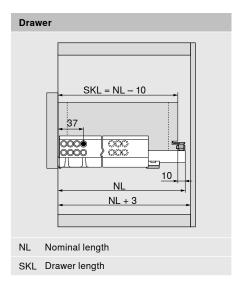


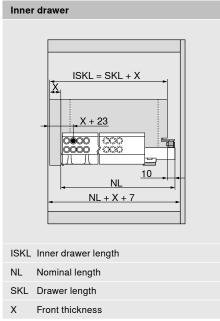


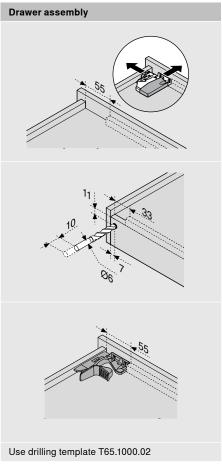
#### 550F locking device feature - single extension - TIP-ON

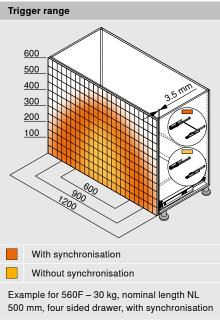













# 561F hook and peg feature - full extension - BLUMOTION



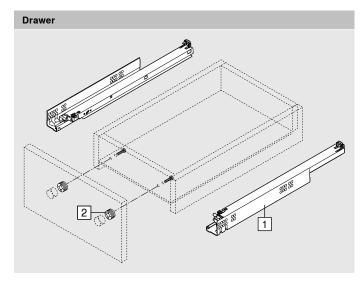
- Concealed TANDEM 19 mm full extension for wooden drawers with a panel thickness of 17 to 19 mm
- Includes integrated BLUMOTION motion technology for soft and effortless closing
- Compatible with the SERVO-DRIVE electrical opening support system
- Low-friction cylindrical nylon rollers ensure a feather-light glide
- Integrated lift-off stop and height and front tilt adjustment

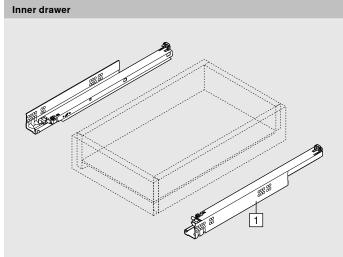


# **Ordering information**

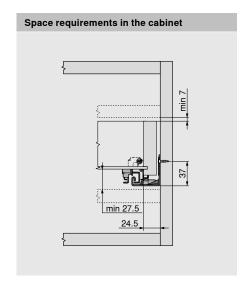
1	Runners left/right		
	Nominal length NL (mm)	30 kg	
	260	561F2601B	
	310	561F3101B	
	360	561F3601B	
	410	561F4101B	
	460	561F4601B	
	510	561F5101B	
	560	561F5601B	

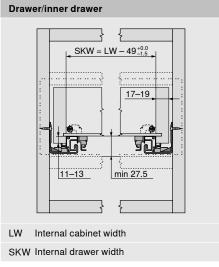
2	Front adjuster		
	Colour	Material	
	Natural	Nylon	295.1000

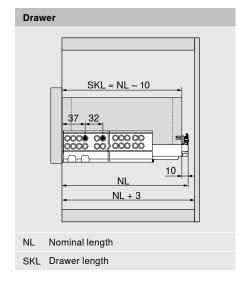


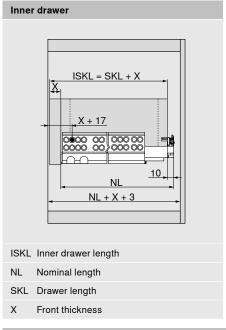


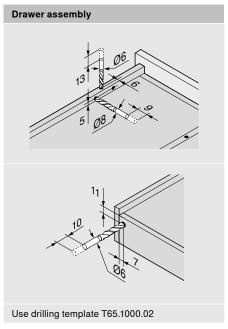
# 561F hook and peg feature - full extension - BLUMOTION

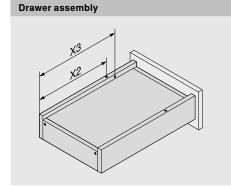












Nominal length NL (mm)	Hook X2 (mm)	Lift-off stop X3 (mm)
260	205	185
310	230	242
360	275	287
410	300	344
460	335	379
510	360	436
560	405	481

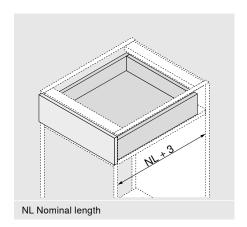
#### 561F hook and peg feature - full extension - TIP-ON



- Concealed TANDEM 19 mm full extension for wooden drawers with a panel thickness of 17 to 19 mm
- Includes integrated TIP-ON motion technology the mechanical opening support system
- Low-friction cylindrical nylon rollers ensure a feather-light glide
- Integrated lift-off stop and height and front tilt adjustment
- Tool-free integrated depth adjustment

T57.1140S

 Recommendation: optional TIP-ON synchronisation for secure triggering even with wide fronts



# **Ordering information**

1	Runners left/right	
	Nominal length NL (mm)	30 kg
	260	561F2601T
	310	561F3101T
	360	561F3601T
	410	561F4101T
	460	561F4601T
	510	561F5101T
	560	561F5601T

# Accessories

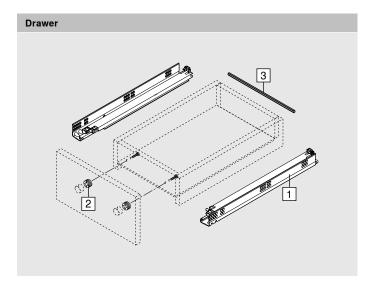
2	Front adjuster			
	Colour	Material		
	Natural	Nylon	295.1000	
•				
3	TIP-ON synchronisation linkage			
	Cabinet width KB (mm)	Version		

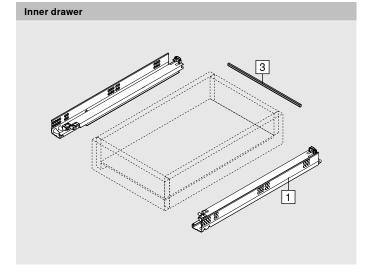
Profile linkage

# For cutting to size

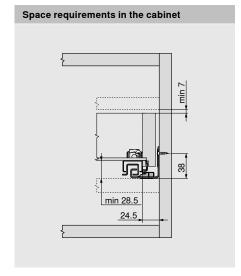
We recommend the use of a synchronisation linkage for every cabinet width. Cutting dimensions: internal cabinet width LW - 39 mm

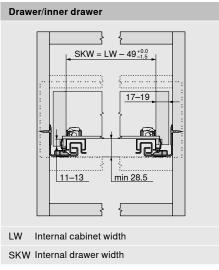
Up to 1200

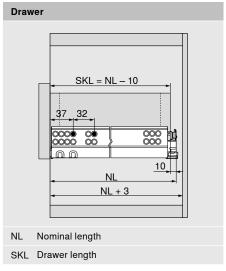


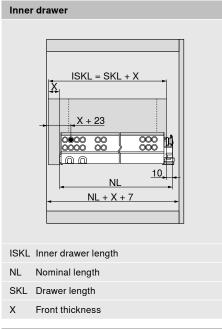


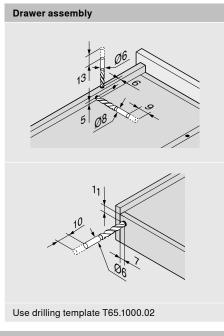
#### 561F hook and peg feature - full extension - TIP-ON

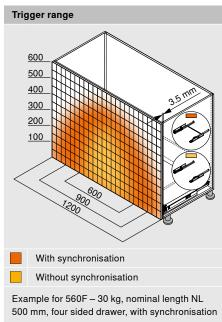


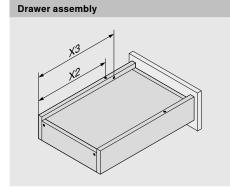










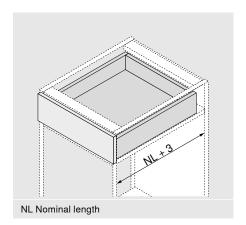


Nominal length NL (mm)	Hook X2 (mm)	Lift-off stop X3 (mm)
260	205	185
310	230	242
360	275	287
410	300	344
460	335	379
510	360	436
560	405	481

# 551F hook and peg feature - single extension - BLUMOTION



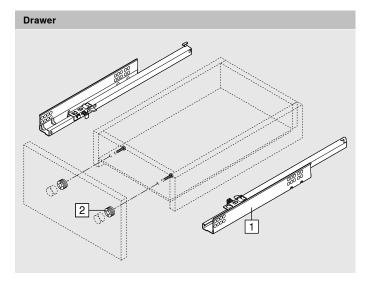
- Concealed TANDEM 19 mm single extension for wooden drawers with a panel thickness of 17 to 19 mm
- With soft end stop when opening and integrated BLUMOTION motion technology for soft and effortless closing
- Compatible with the SERVO-DRIVE electrical opening support system
- Low-friction cylindrical nylon rollers ensure a feather-light glide
- Lift-off stop and height adjustment integrated into runner system

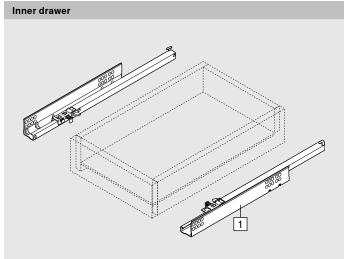


# **Ordering information**

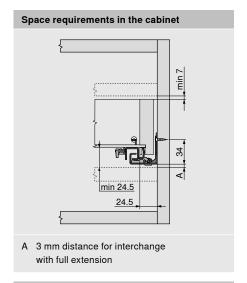
1	Runners left/right		
	Nominal length NL (mm)	30 kg	
	260	551F2601B	
	310	551F3101B	
	360	551F3601B	
	410	551F4101B	
	460	551F4601B	
	510	551F5101B	
	560	551F5601B	

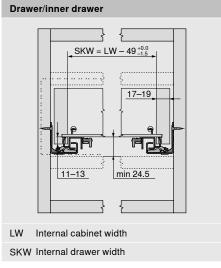
2	Front adjuster		
	Colour	Material	
	Natural	Nylon	295.1000

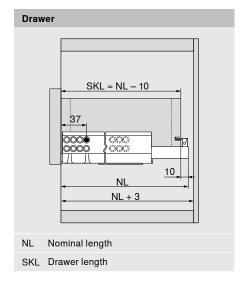


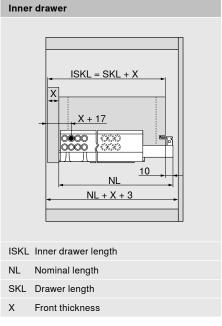


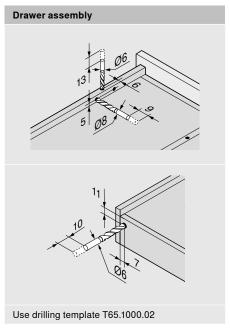
# 551F hook and peg feature - single extension - BLUMOTION

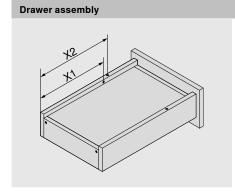










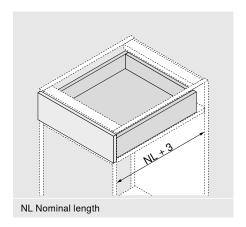


Nominal length NL (mm)	Hook X2 (mm)	Lift-off stop X1 (mm)
260	205	185
310	230	210
360	275	255
410	300	280
460	335	315
510	360	340
560	405	385

# 551F hook and peg feature - single extension - TIP-ON



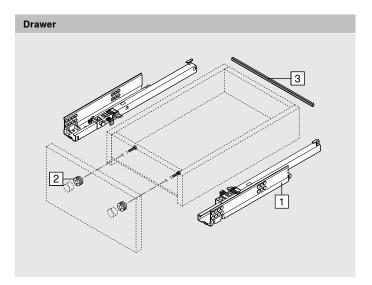
- Concealed TANDEM 19 mm single extension for wooden drawers with a panel thickness of 17 to 19 mm
- Includes integrated TIP-ON motion technology the mechanical opening support system
- Low-friction cylindrical nylon rollers ensure a feather-light glide
- Lift-off stop and height adjustment integrated into runner system
- Tool-free integrated depth adjustment
- Recommendation: optional TIP-ON synchronisation for secure triggering even with wide fronts

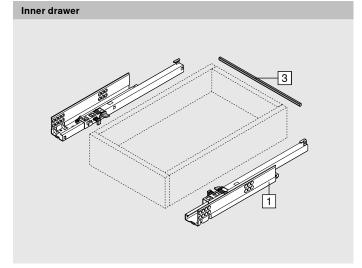


# **Ordering information**

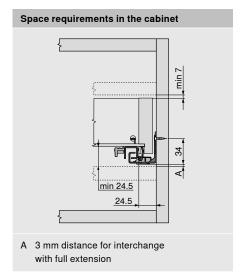
1	Runners left/right		
	Nominal length NL (mm)	30 kg	
	260	551F2601T	
	310	551F3101T	
	360	551F3601T	
	410	551F4101T	
	460	551F4601T	
	510	551F5101T	
	560	551F5601T	

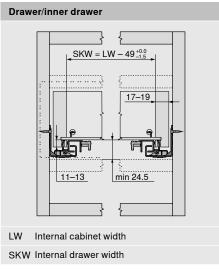
2	Front adjuster		
	Colour	Material	
	Natural	Nylon	295.1000
3 TIP-ON synchronisation linkage			
	Cabinet width KB (mm)	Version	
	Up to 1200	Profile linkage	T57.1140S
For cutting to size			
We recommend the use of a synchronisation linkage for every cabinet width. Cutting dimensions: internal cabinet width LW - 39 mm			

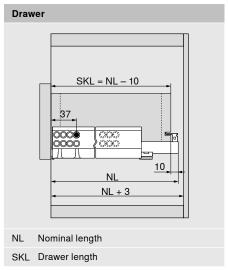


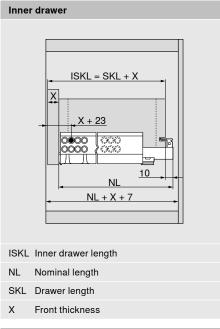


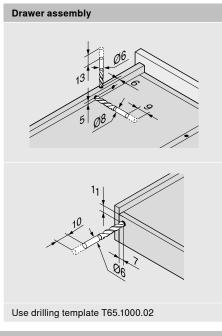
#### 551F hook and peg feature - single extension - TIP-ON

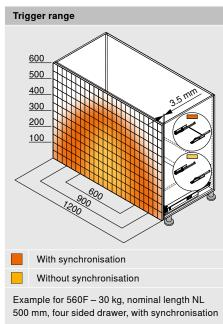


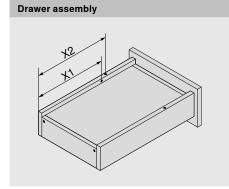








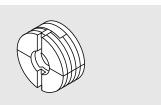




Nominal length NL (mm)	Hook X2 (mm)	Lift-off stop X1 (mm)
260	205	185
310	230	210
360	275	255
410	300	280
460	335	315
510	360	340
560	405	385

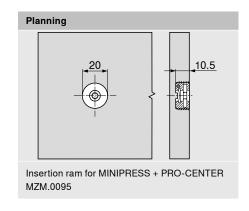
#### Accessories

#### Front adjuster

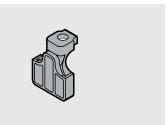


- With threaded steel washer insert
- For 4-sided drawers
- 2-dimensional front adjustment (±2 mm)

Ordering information		
Colour	Material	
Natural	Nylon	295.1000



## **POSISTOP**



- Depth stop
- Suitable for: TANDEM full extension BLUMOTION - 560F TANDEM single extension BLUMOTION - 550F
- Can only be combined with locking device T51.1700.04
- Only for inset applications

Ordering information		
Colour	Material	
RAL 7037 dust grey	Nylon	
	298.5500	

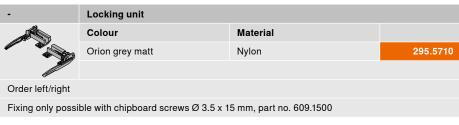
#### Back fixing bracket for pull-out shelf



Not required when using pull-out shelf lock

Ordering information		
Colour	Material	
Natural	Nylon	
	T51.7000.01	

## **Pull-out shelf lock**

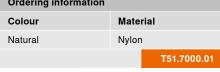


-	Latching element		
Clored States	Colour	Material	
	Orion grey matt	Nylon	295H5730
Fixing with chipboard screws Ø 3.5 x 15 mm, part no. 609.1500 or			

system screws, part no. 661.1450.HG

-	Synchronisation shaft		
	Version	Material	
	Round	Aluminium	
		ZST.1089W	
•	Alternative		ZST.1160W
Cutting dimensions: LW - 94 ± 1 mm			
Pull-out shelf lock can be released with one hand thanks to synchronisation shaft			

You can find further information on the pull-out shelf lock in TD-133 Pull-out shelf lock





During assembly of the pull-out shelf lock, make sure that you leave the tilt adjustment at the factory setting!

i

# **SERVO-DRIVE for TANDEM**

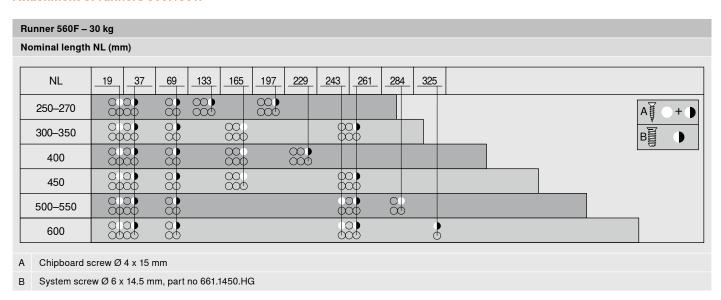
More information about SERVO-DRIVE for TANDEM can be found in TD-116 SERVO-DRIVE for MOVENTO and TANDEM

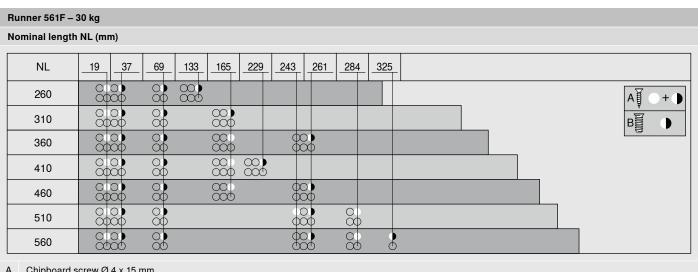


https://blum.com/CrUe2uyL

#### **BLUMOTION**

#### Attachment of runners 560F/561F

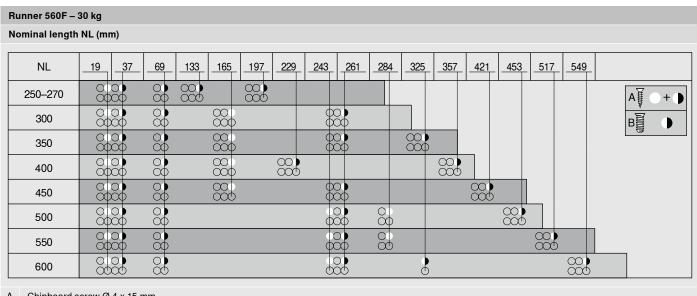




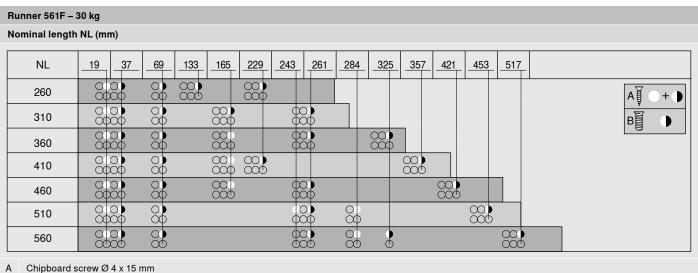
- Chipboard screw Ø 4 x 15 mm
- System screw Ø 6 x 14.5 mm, part no 661.1450.HG

#### TIP-ON

#### Attachment of runners 560F/561F



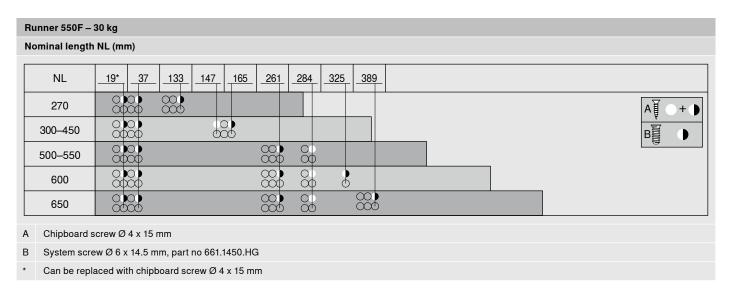
- Chipboard screw Ø 4 x 15 mm
- System screw Ø 6 x 14.5 mm, part no 661.1450.HG

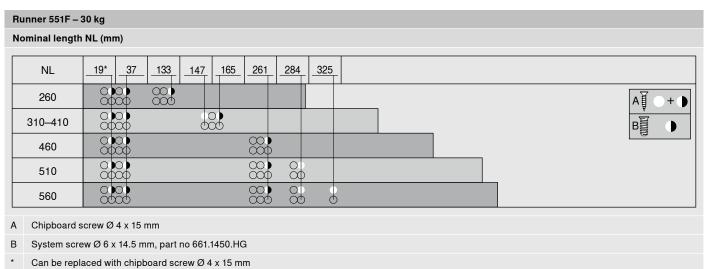


- Chipboard screw Ø 4 x 15 mm
- System screw Ø 6 x 14.5 mm, part no 661.1450.HG

#### **BLUMOTION and TIP-ON**

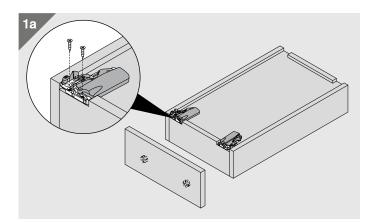
#### Attachment of runners 550F/551F

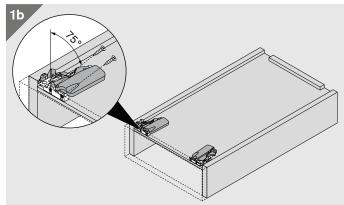


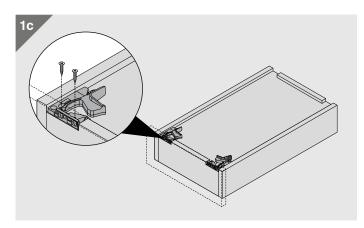


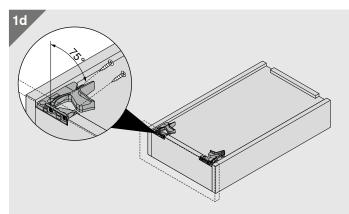
# Locking device feature

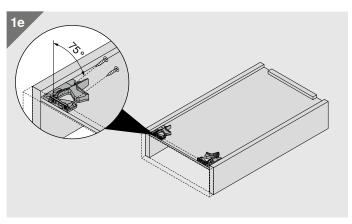
# **Assembly**





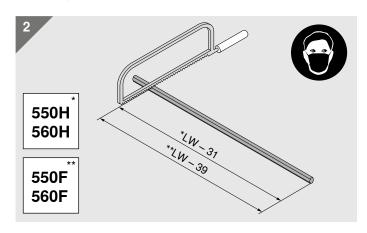


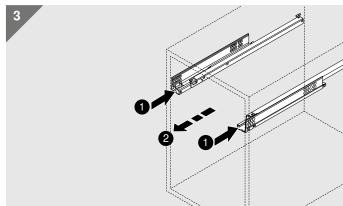


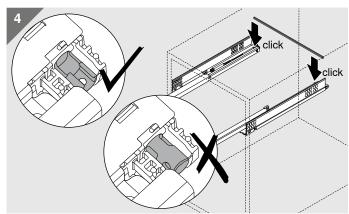


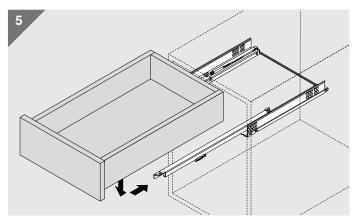
# Locking device feature

# **Assembly**

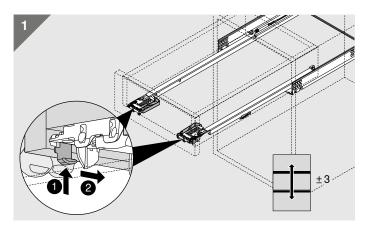


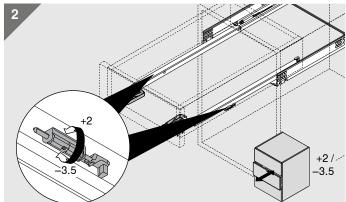






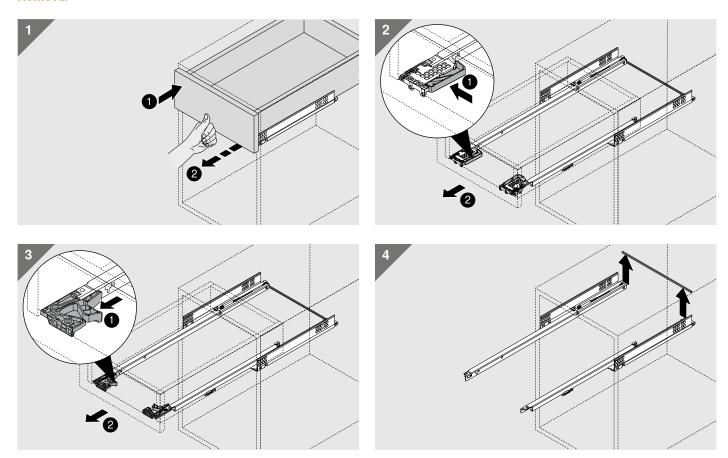
# **Adjustment**





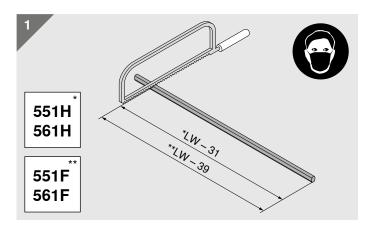
# Locking device feature

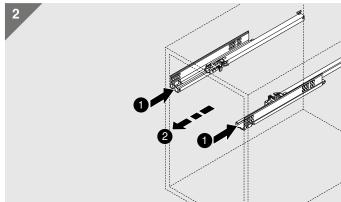
# Removal

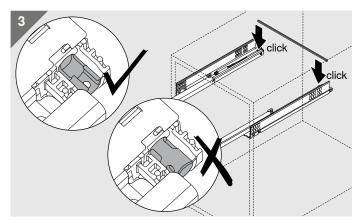


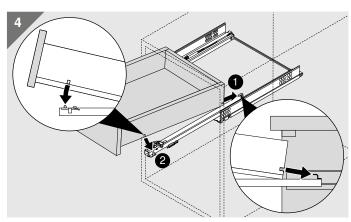
# Hook and peg feature

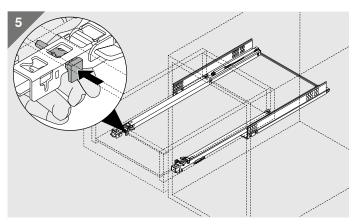
# **Assembly**





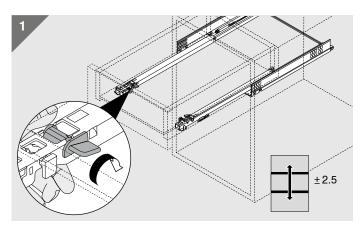


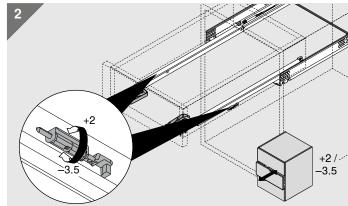




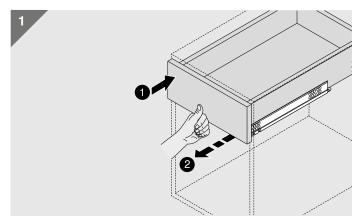
# Hook and peg feature

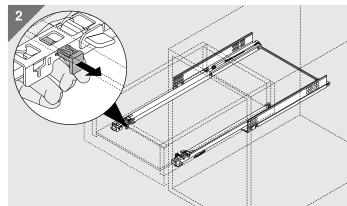
# Adjustment

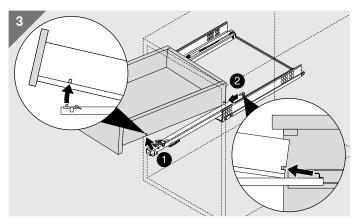


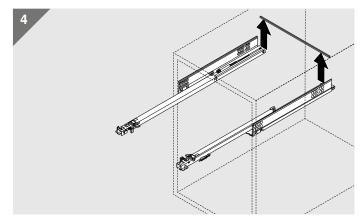


# Removal









All content is copyrighted by Bl

Julius Blum GmbH Furniture Fittings Mfg. 6973 Höchst, Austria Tel.: +43 5578 705-0 Fax: +43 5578 705-44

E-mail: info@blum.com

www.blum.com

Our sites in Austria, Poland and China are certified to the international standards mentioned below. Our site in the USA is certified to ISO 9001.

Our site in Brazil is certified to ISO 9001, ISO 14001 and ISO 45001.







