

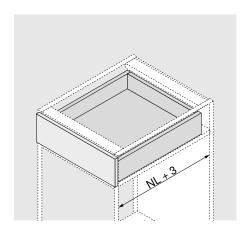




760H/766H - drawer/inner drawer

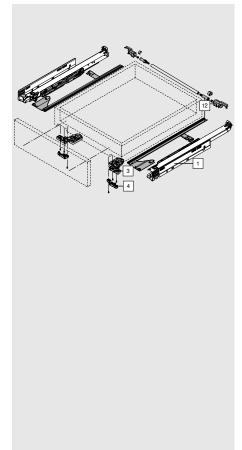


- Concealed full extension
- Includes integrated, switchable BLUMOTION S for soft and effortless closing, and can be combined with SERVO-DRIVE* or TIP-ON BLUMOTION
- Or with integrated TIP-ON, the mechanical opening support system
- Synchronised feather-light glide
- BLUMATIC self-closing feature
- Tool-free side, height and tilt adjustment
- Optional tool-free depth adjustment
- Built-in width and depth tolerance compensation



Ordering information

1	Runners left/right					
		BLUMO	BLUMOTION S*		TIP-ON	
	NL (mm)	40 kg	70 kg	40 kg	70 kg	
	250**	760H2501S		760H2501T		
	270	760H2701S		760H2701 T		
	300	760H3001S		760H3001T		
	320	760H3201S		760H3201T		
	350	760H3501S		760H3501T		
	380	760H3801S		760H3801T		
	400	760H4001S		760H4001T		
	420	760H4201S		760H4201T		
	450	760H4501S	766H4501S	760H4501T	766H4501T	
	480	760H4801S		760H4801T		
	500	760H5001S	766H5001S	760H5001T	766H5001T	
	520	760H5201S	766H5201S	760H5201T	766H5201T	
	550	760H5501S	766H5501S	760H5501T	766H5501T	
	580		766H5801S		766H5801 T	
	600	760H6001S	766H6001S	760H6001T	766H6001T	
	650		766H6501S		766H6501 T	
	700***		766H7001S		766H7001T	
	750***		766H7501S		766H7501T	
	* Suitable	for SERVO-DRIVE	and TIP-ON BLUM	OTION		
	** Cannot b	e used in combinat	ion with TIP-ON BL	LUMOTION		
	*** Load bea	aring class: 60 kg				



3	Locking device left/right		
	Material	Nylon/stee	ıl
	Colour	Orange	
	Left/right must be ordered separately		T51.7601

4	Depth adjustment left/right (optional)		
	Material	Nylon	
	Colour	RAL 7037	dust grey
	Left/right must be ordered separately 298.		298.7601
	Only for inset applications for BLUMOTION. Integrated SERVO-DRIVE but		with

NL Nominal length

^{*}More information about SERVO-DRIVE can be found in TD-116 SERVO-DRIVE for MOVENTO and TANDEM



760H/766H - drawer/inner drawer

Accessories

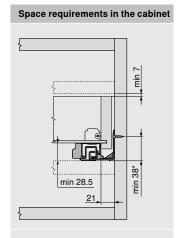
12	Side stabiliser set	
₹	For KB 1400 mm for cutting to size	
	For NL up to (mm)	
	400	ZS7M400MU
	600	ZS7M600MU
	750	ZS7M750MU
	Shaft cutting dimensions: Internal cabinet width (LW) – 315 mm	
	Gear rack cutting: NL + 10 mm	

NL Nominal length



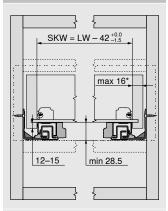
760H/766H - drawer/inner drawer

Planning



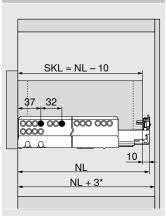
* + 1 mm for assembly of the runners prior to cabinet assembly

Drawer/inner drawer



* Limited side adjustment for a drawer side panel thickness of 16 mm, but with full tolerance utilisation of the internal drawer width

Drawer



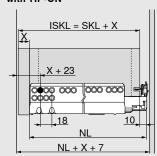
* Additional +12 mm with side stabiliser

Inner drawer with BLUMOTION S ISKL = SKL + X X X + 18*

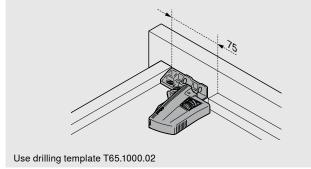
* Additional + 3 mm with depth adjustment

NL + X + 3*



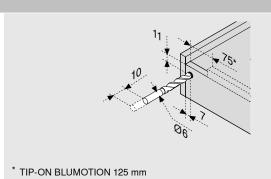






ISKL Inner drawer length LW Internal cabinet width

NL Nominal length SKL Drawer depth



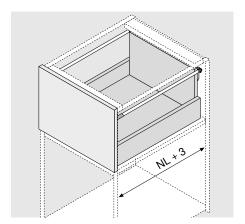
SKW Internal drawer width X Front thickness



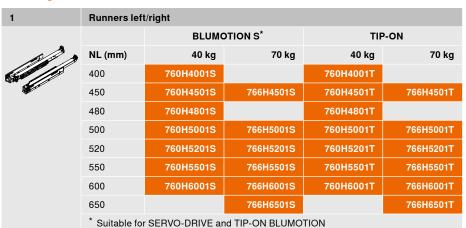
760H/766H - high fronted pull-out with gallery

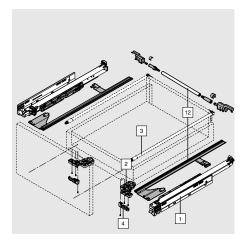


- Concealed full extension
- Includes integrated, switchable BLUMOTION S for soft and effortless closing, and can be combined with SERVO-DRIVE* or TIP-ON BLUMOTION
- Or with integrated TIP-ON, the mechanical opening support system
- Synchronised feather-light glide
- BLUMATIC self-closing feature
- Tool-free side, height and tilt adjustment
- Optional tool-free depth adjustment
- Built-in width and depth tolerance compensation



Ordering information





2	Locking device left/right		
	Material	Nylon/stee	I
	Colour	Orange	
	Left/right must be ordered se	parately	T51.7601



3	Longside gallery rail with b	ack fixing left/right
	Material	Aluminium
	Colour	Chrome plated
	NL (mm)	
	400	ZRE.363A.ID
	450	ZRE.413A.ID
	480	ZRE.443A.ID
	500	ZRE.463A.ID
	520	ZRE.483A.ID
	550	ZRE.513A.ID
	600	ZRE.563A.ID
	650	ZRE.613A.ID

Accessories

12	Side stabiliser set	
1	For KB 1400 mm for cutting to size	
	For NL up to (mm)	
	400	ZS7M400MU
	600	ZS7M600MU
	750	ZS7M750MU
	Shaft cutting dimensions: Internal cabinet width (LW) – 315 mm	
	Gear rack cutting: NL + 10 mm	

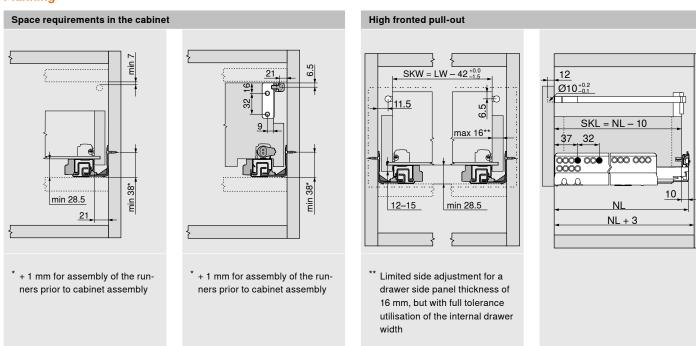
NL Nominal length

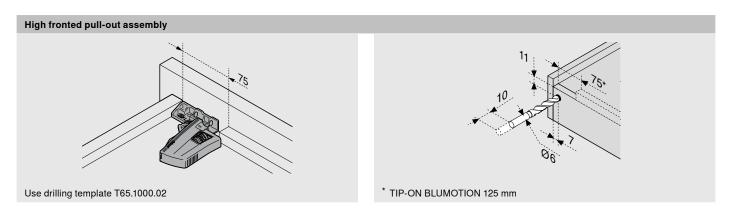
*More information about SERVO-DRIVE can be found in TD-116 SERVO-DRIVE for MOVENTO and TANDEM



760H/766H - high fronted pull-out with gallery

Planning





LW Internal cabinet width NL Nominal length

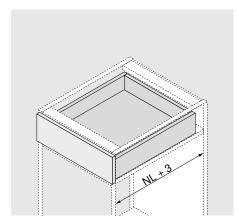
SKL Drawer depth SKW Internal drawer width



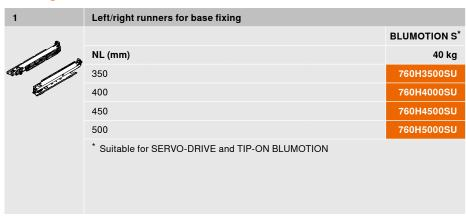
760H - drawer/inner drawer - base fixing

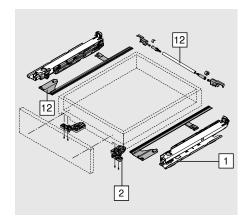


- Concealed full extension
- Includes integrated, switchable BLUMOTION S for soft and effortless closing, and can be combined with SERVO-DRIVE* or TIP-ON BLUMOTION
- Synchronised feather-light glide
- BLUMATIC self-closing feature
- Tool-free side, height and tilt adjustment
- Optional tool-free depth adjustment
- Built-in width and depth tolerance compensation
- For assembly of base fixing/cabinet shelf



Ordering information





2	Locking device left/right		
	Material	Nylon/steel	
	Colour	Orange	
	Left/right must be ordered se	parately	T51.7601

Accessories

12	Side stabiliser set	
1000	For KB 1400 mm for cutting to size	
	For NL up to (mm)	
	400	ZS7M400MU
	600	ZS7M600MU
	750	ZS7M750MU
	Shaft cutting dimensions: Internal cabinet width (LW) – 315 mm	
	Gear rack cutting: NL + 10 mm	

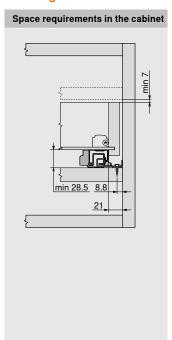
NL Nominal length

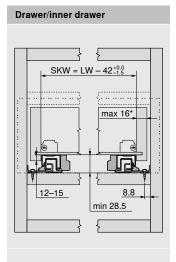
*More information about SERVO-DRIVE can be found in TD-116 SERVO-DRIVE for MOVENTO and TANDEM



760H - drawer/inner drawer - base fixing

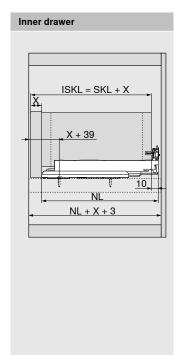
Planning

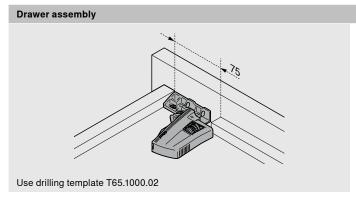




** Limited side adjustment for a drawer side panel thickness of 16 mm, but with full tolerance utilisation of the internal drawer width

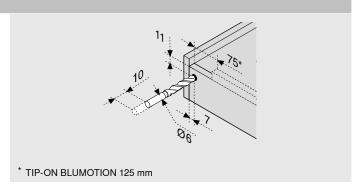
Additional +12 mm with side stabiliser





ISKL Inner drawer length LW Internal cabinet width

NL Nominal length SKL Drawer depth



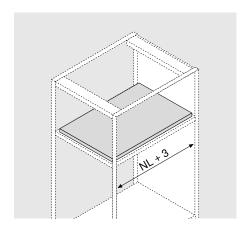
SKW Internal drawer width X Front thickness



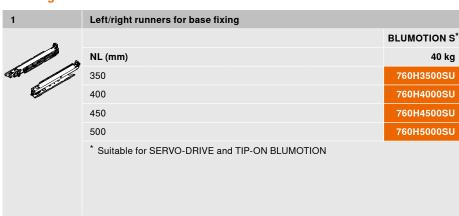
760H - pull-out shelf - base fixing

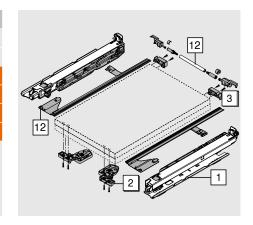


- Concealed full extension
- Includes integrated, switchable BLUMOTION S for soft and effortless closing, and can be combined with SERVO-DRIVE* or TIP-ON BLUMOTION
- Synchronised feather-light glide
- BLUMATIC self-closing feature
- Tool-free side, height and tilt adjustment
- Optional tool-free depth adjustment
- Built-in width and depth tolerance compensation
- For assembly of base fixing/cabinet shelf
- Cannot be combined with pull-out shelf lock



Ordering information






2	Locking device left/right		
	Material	Nylon/stee	ıl
	Colour	Orange	
	Left/right must be ordered se	parately	T51.7601

3	Back fixing bracket		
	Material	Nylon	
	Colour	Natural	
			T51.7000.01

Accessories



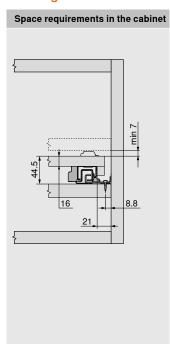
NL Nominal length

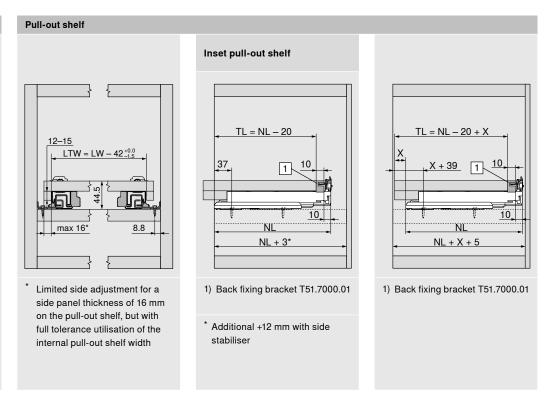
*More information about SERVO-DRIVE can be found in TD-116 SERVO-DRIVE for MOVENTO and TANDEM

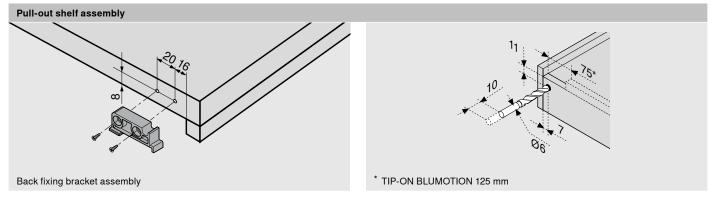


760H - pull-out shelf - base fixing

Planning







LTW Internal pull-out shelf width LW Internal cabinet width

NL Nominal length

TL Pull-out shelf length

X Pull-out shelf front piece thickness

Accessories

	Back fixing bracket		
	Material	Nylon	
	Colour	Natural	
			T51.7000.01

	Side stabiliser set	
***	For KB 1400 mm for cutting to size	
	For NL up to (mm)	
3/6	400	ZS7M400MU
	600	ZS7M600MU
	750	ZS7M750MU
	Shaft cutting dimensions: Internal cabinet width (LW) – 315 mm	
	Gear rack cutting: NL + 10 mm	

	Pull-out shelf lock (set)	
	Material	Nylon
	Colour	Orion grey matt
	Consisting of: 2x locking unit* 2x latching element 1x installation instructions	295H5700
	Fixing with chipboard screws Ø 3.5 x 15 mm, part no. 609.1500 or system screws, part no. 661.1450.HG	
	* Fixing only possible with chi	pboard screws

Synchronisation linkage		
Material	Aluminium	
Colour	Natural coloured	
For cutting to size	ZST.108	
	Optional	ZST.1160W
Cutting dimensions: LW - 87 ± 1 mm		
Pull-out shelf lock can be rele to synchronisation	eased with or	ne hand thanks

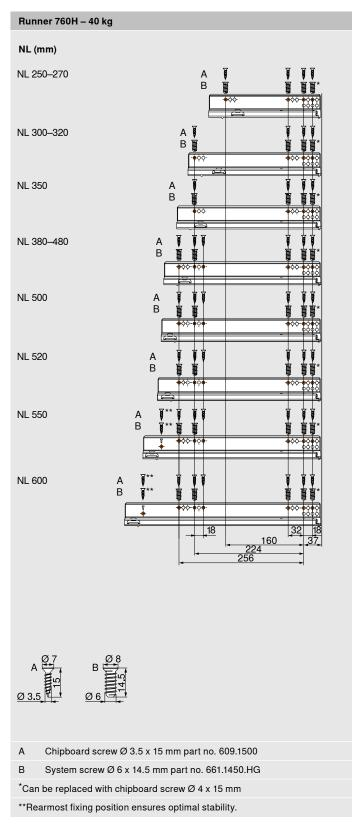
KB Cabinet width
LW Internal cabinet width
NL Nominal length

	Locking unit (optional for t	ha sat\	
	Locking unit (optional for t	ile set)	
	Material	Nylon	
	Colour	Orion grey matt	
. 6			295.5710
	Order left and right		
	Fixing only possible with chipboard screws Ø 3.5 x 1 part no. 609.1500		5.5 x 15 mm,

	Latching element (optional for the set)		
B	Material	Nylon	
	Colour	Orion grey m	natt
CO NOV			295H5730
	•	oard screws Ø 3.5 x 15 mm, part no. em screws, part no. 661.1450.HG	

More information about the pull-out shelf lock can be found in TD-118 pull-out shelf lock $\,$

Attachment of runners - BLUMOTION S and TIP-ON



NL (mm) NL 450 NL 500 NL 520 NL 550 NL 580 NL 600 NL 650 NL 700 NL 750 __18 320 416 Chipboard screw Ø 3.5 x 15 mm part no. 609.1500 Α В System screw Ø 6 x 14.5 mm part no. 661.1450.HG * Can be replaced with chipboard screw Ø 4 x 15 mm

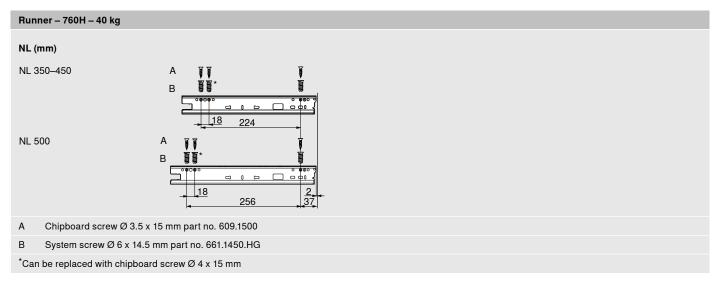
**Rearmost fixing position ensures optimal stability.

Runner 766H – 60/70 kg

NL Nominal length

MOVENTO

Attachment of runners - base fixing



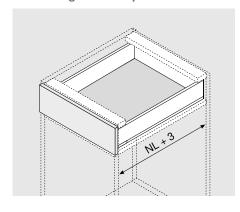
NL Nominal length

TIP-ON BLUMOTION

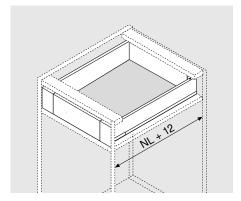


- TIP-ON mechanical opening support system combined with BLUMOTION for soft and effortless closing
- Dynamic carrying capacity of 40 kg and 70 kg
- Synchronised feather-light glide
- Small minimum front gap of just 2.5 mm
- Extensive trigger range
- Synchronisation with internal cabinet width of 265 mm or more
- 4-dimensional front adjustment option

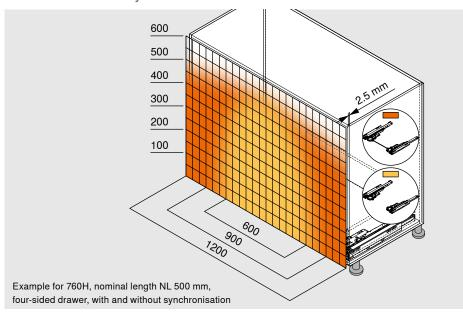
Drawer/high fronted pull-out



Inner drawer/pull-out



TIP-ON BLUMOTION synchronisation



An extensive trigger range is achieved even with a low minimum front gap of 2.5 mm. To achieve optimal function and to extend the trigger range, we recommend using a synchronisation linkage.

With synchronisation

Without synchronisation

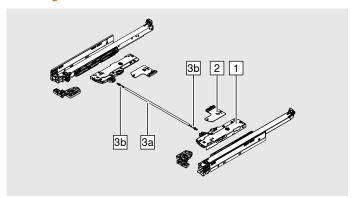
LW Internal cabinet width

NL Nominal length

MOVENTO

TIP-ON BLUMOTION

Ordering information



Make the right calculations for your TIP-ON BLUMOTION unit using the Product Configurator: www.blum.com/configurator

1	TIP-ON BLUMOTION unit			
	NL (mm)	Unit	Weight (kg)*	
	270–320 350–750	S0	≤ 10	T60L7043
		S1	> 10–20	T60L7143
		L1**	≤ 20	T60L7343
		L3	15-40	T60L7543
		L5***	35–70	T60L7573
	Order left an	d right		

2	TIP-ON BLUMOTION latch	
	Left/right packed separately	
\$		T60L7009

3a	TIP-ON BLUMOTION synchronisation	linkage
	Possible for LW ≥ 314 mm	
	Suitable for LW up to 1370 mm	
	Can be used for cabinet widths (mm)	
•	400	T60L098W
	500	T60L198W
	600	T60L298W
	800	T60L498W
	900	T60L598W
	1000	T60L698W
	1100	T60L798W
	1200	T60L898W
	1400	T60L1098W
3b	TIP-ON BLUMOTION synchronisation adapter	
Sea.	Symmetrical	
	When used with 3a, two pieces required of	each time
	LW ≥ 314 mm	T60.000D

KB Cabinet width
LW Internal cabinet width
NL Nominal length

- Recommended weight ranges (total weight of pull-out) for optimum opening and closing function
- ** Can only be combined with 40 kg runner (760H)
- *** Can only be combined with 60/70 kg runner (766H)

For short LWs (alternative to 3a and 3b)				
	TIP-ON BLUMOTION one-part synchronisation			
	Symmetrical			
	LW 265-313 mm	T60.300D		
	Cutting dimensions: Internal cabinet width (LW) – 241 mm			

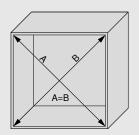
Accessories

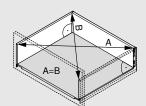
Front gap template for TIP-ON BLUMOTION				
	To adjust the front gap to 2.5 mm on both sides 65.5631			
*				
We recommend using the front gap template!				

TIP-ON BLUMOTION

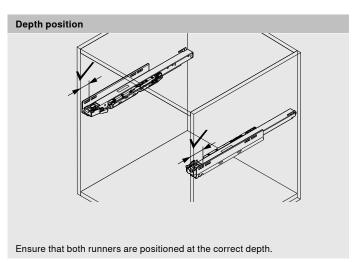
Planning


Furniture construction

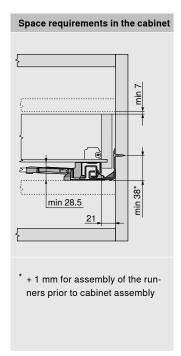


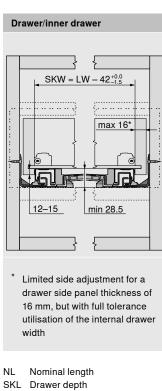


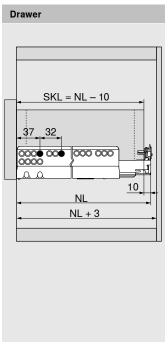
Precise manufacturing is required to ensure a front gap of at least 2.5 mm. This means that the construction must adhere to the dimensions and angles planned.

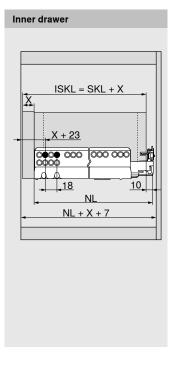








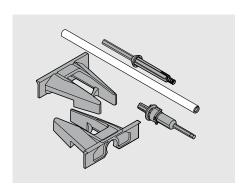




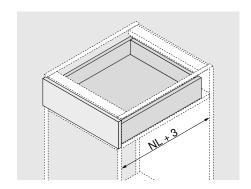
ISKL Inner drawer length Internal cabinet width

SKW Internal drawer width Front thickness

TIP-ON synchronisation



- Synchronisation for secure opening and closing for MOVENTO with TIP-ON
- To enlarge the trigger range on the pull-out front
- Recommended for cabinet widths of 600 mm or more
- Front gap 3.5 mm



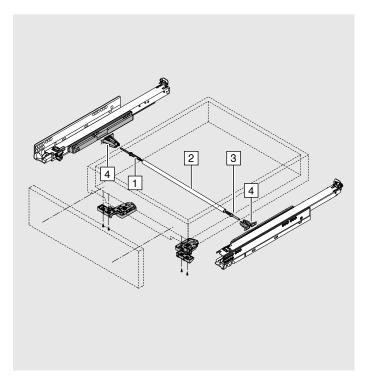
Ordering information

1	Locking device			
	Material	Nylon		
	Colour	RAL 7037 d	AL 7037 dust grey	
•			T57.7402.01	
2	Synchronisation for TIP-0	OΝ		

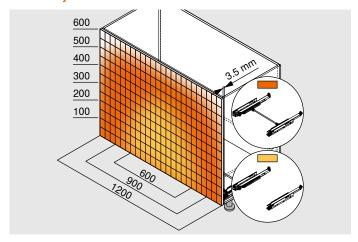
2	Synchronisation for TIP-ON	
	Aluminium rod for cutting to size, 1160 mm	
		ZST.1160W
Shaft cutting dimensions: Int. cabinet width (LW) –		h (LW) – 249 mm

3	Overload locking device		
	Material	Nylon	
	Colour	RAL 7037 dust grey	
			T57.7403.01

4	Attachment		
	Material	Nylon	
	Colour	RAL 7037 dust grey	
		T57.7404.01	

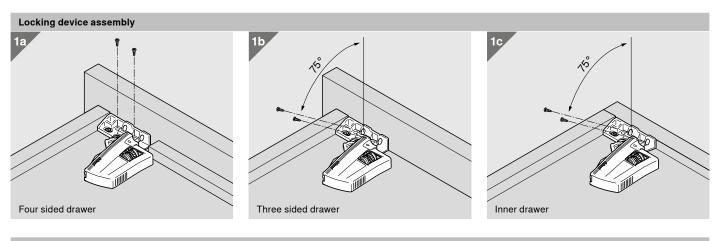


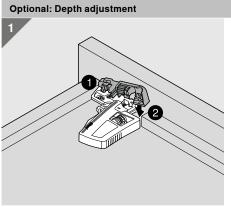
TIP-ON synchronisation

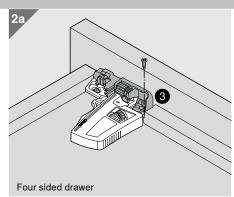


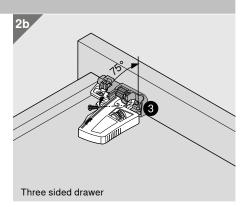
LW Internal cabinet width NL Nominal length

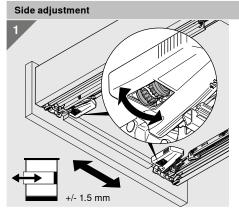
Assembly and adjustment

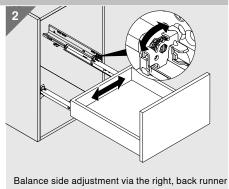


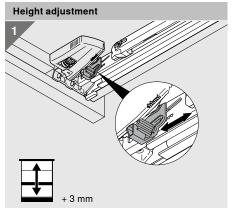


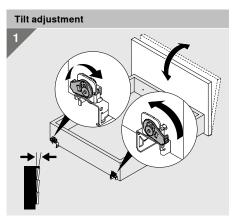


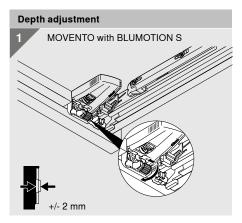


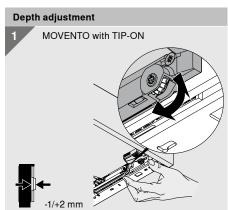




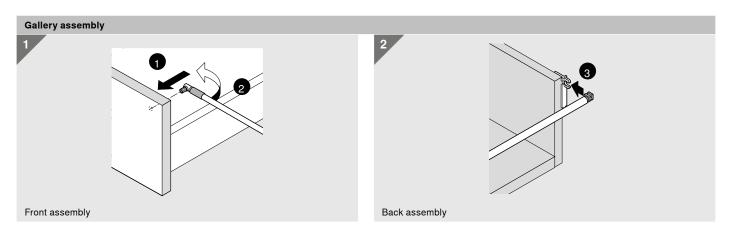


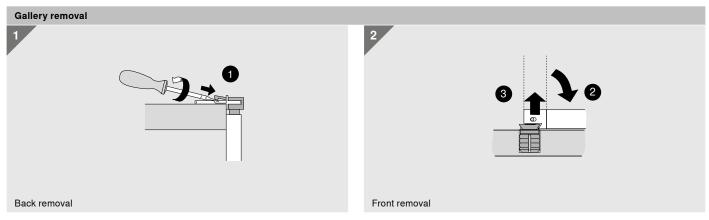


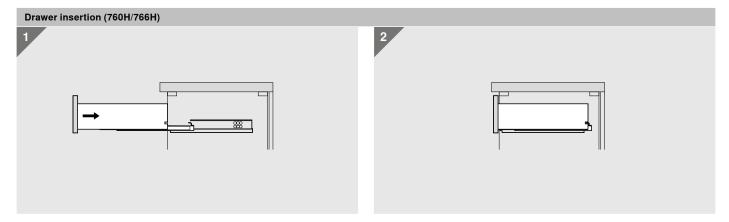


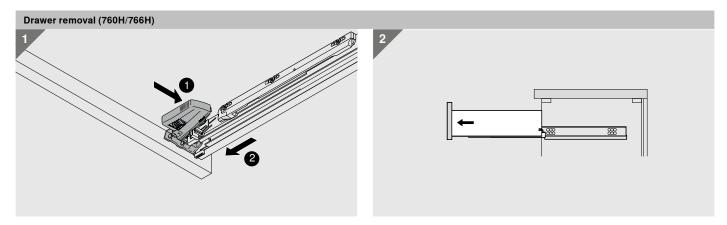


Assembly and removal

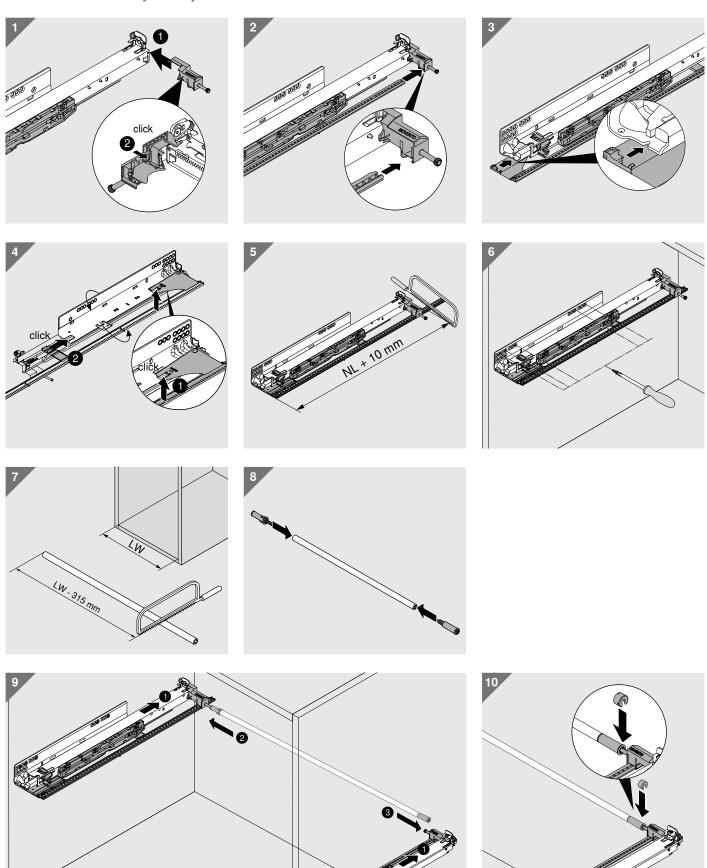






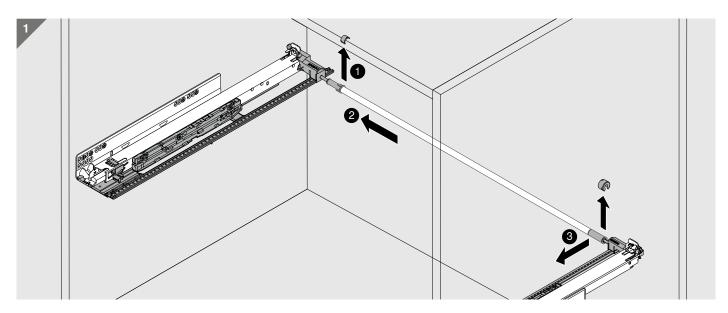


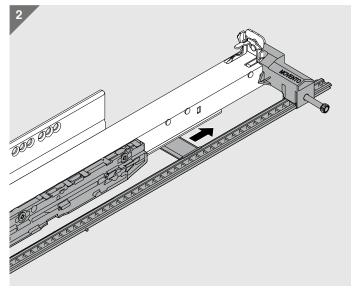
Side stabiliser assembly and adjustment

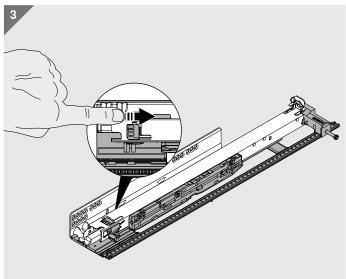


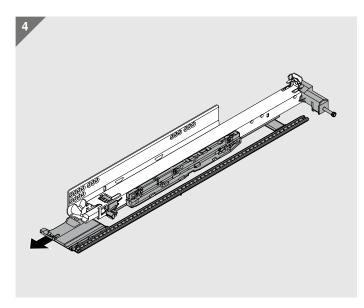
NL Nominal length

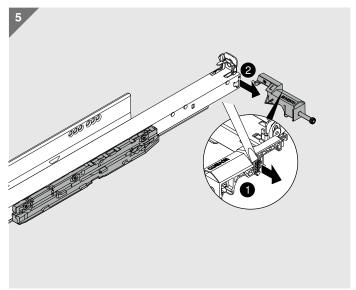
Side stabiliser removal



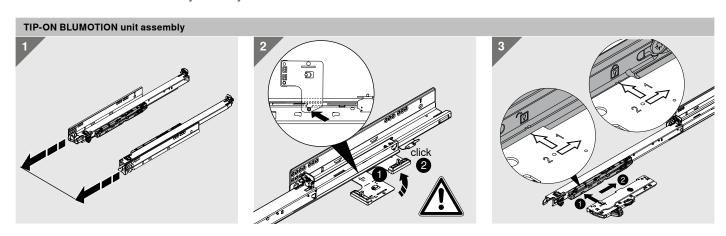


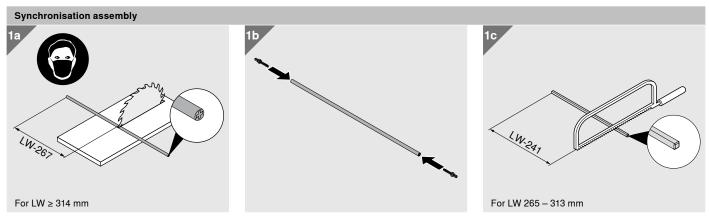


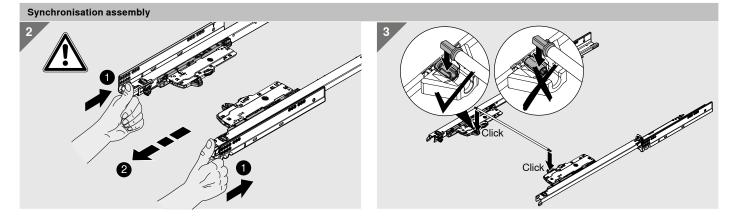




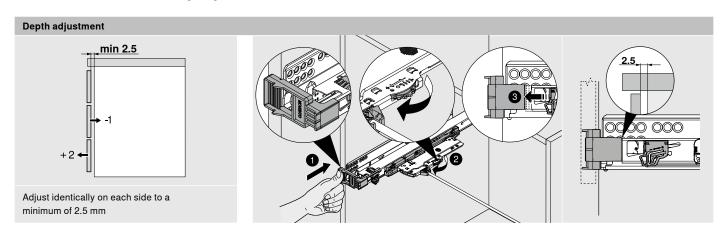
TIP-ON BLUMOTION assembly and adjustment

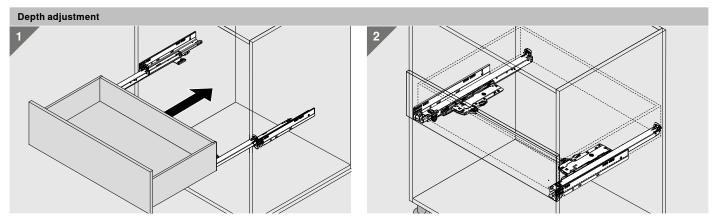


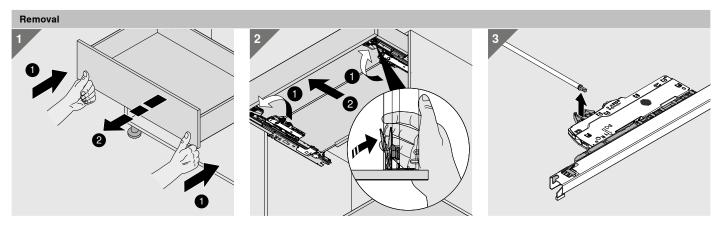


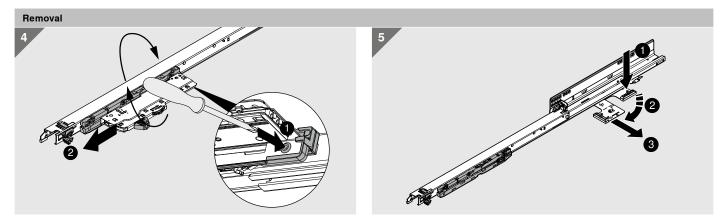


TIP-ON BLUMOTION assembly, adjustment and removal

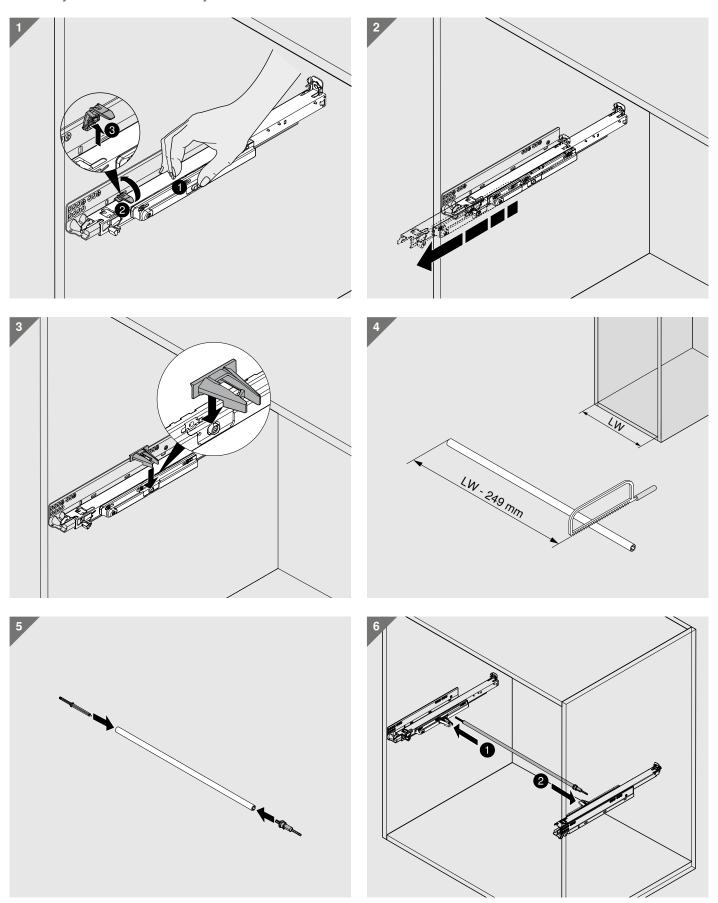








TIP-ON synchronisation assembly



Julius Blum GmbH Furniture Fittings Mfg. 6973 Höchst, Austria Tel.: +43 5578 705-0 Fax: +43 5578 705-44

E-mail: info@blum.com

www.blum.com

Our site in the USA is certified to ISO 9001.
Our site in Brazil is certified to ISO 9001, ISO 14001 and ISO 45001.







