# **TANDEM 16 mm** 7/8 extension

**Technical data sheet** 



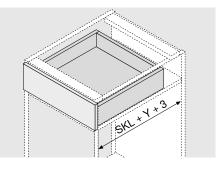
**Ablum** 

www.blum.com

## 540H locking device feature – BLUMOTION



- Concealed TANDEM 7/8 extension for wooden drawers with a panel thickness of 11 to 16 mm
- For more ergonomic access
- Includes integrated BLUMOTION motion technology for soft and effortless closing
- Low-friction cylindrical rollers ensure a feather-light glide
- With soft end stop when opening
- Tool-free height adjustment via locking device (with T51.1700.04)
- Built-in width and depth tolerance compensation



**blum** 

Drawer depth (SKL) mm	Y mm
300	25
350	25
400	35
450	35
500	30

## Ordering information

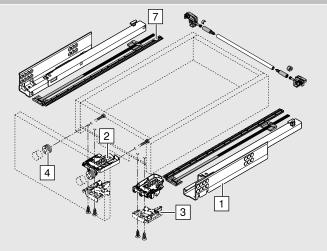
1	Runners left/right		
	Drawer depth SKL mm	Nominal length NL mm	Load bearing capacity 25 kg
	300	325	540H3000B
	350	375	540H3500B
	400	435	540H4000B
	450	485	540H4500B
	500	530	540H5000B
	Integrated BLUMOTIC	ON	

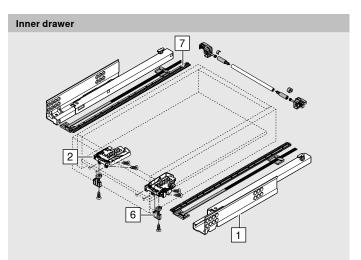
2	Locking device left/right	
	Nylon/zinc orange	T51.1700.04
	With height adjustment	
-0	Order left and right	

#### Alternative to 2



#### Drawer





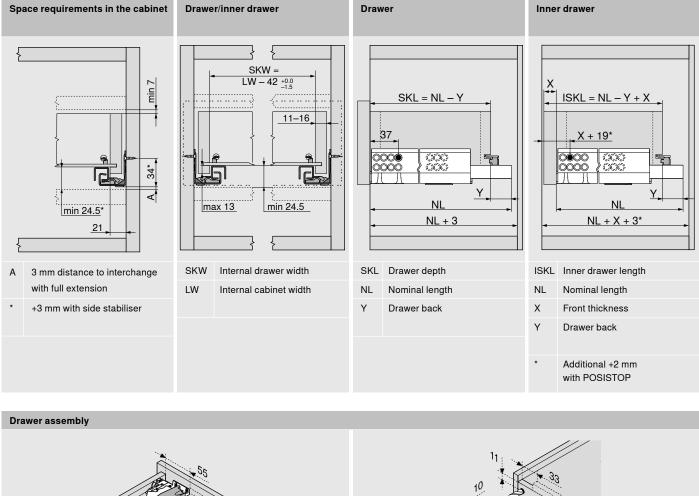
## 540H locking device feature – BLUMOTION

#### Accessories

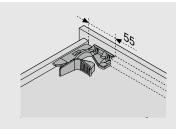
4	Front adjustment bracket	6	POSISTOP	
	Nylon natural 295.1000	Ŕ	Material: nylon Colour: RAL 7037 dust grey	298.5500
			Depth stop	
			Can only be combined with locking device T51.1700.04	
			Only for inset applications	
7	Side stabiliser set for 7/8 extension			
•	For cutting to size	Nominal length	NL (mm)	
	Suitable for cabinet width KB 1400 mm	Up to 400		ZST.410TT
	Colour: RAL 7037 dust grey	Up to 500		ZST.650TT
~	Material: nylon	Cutting dimensions:		
	We recommend using a side stabiliser with wide pull-outs with a short nominal length	with Internal cabinet width LW – 222 mm		

## 540H locking device feature – BLUMOTION

#### Planning



Use drilling template T65.1000.02



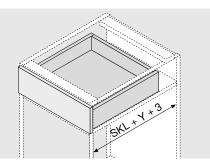
Use drilling template T65.1000.02

Use drilling template T65.1000.02

## 540H locking device feature – integrated TIP-ON



- Concealed TANDEM 7/8 extension for wooden drawers with a panel thickness of 11 to 16 mm
- For more ergonomic access
- Includes integrated TIP-ON motion technology
  the mechanical opening system
- Low-friction cylindrical rollers ensure a feather-light glide
- With soft end stop when opening
- Tool-free height adjustment via locking device (with T51.1700.04)
- Built-in width and depth tolerance compensation



**blum** 

Drawer depth (SKL) mm	Y mm
300	25
350	25
400	35
450	35
500	30

## **Ordering information**

1	Runners left/right		
1 de las	Drawer depth SKL mm	Nominal length NL mm	Load bearing capacity 25 kg
Se S	300	325	540H3000T
	350	375	540H3500T
	400	435	540H4000T
	450	485	540H4500T
	500	530	540H5000T
	Integrated TIP-ON		

2	Locking device left/right	
	Nylon/zinc orange	T51.1700.04
	With height adjustment	
	Order left and right	

#### Alternative to 2

3	One-part locking device left/right	
	Nylon R7035 light grey	T51.1400
	Order left and right	

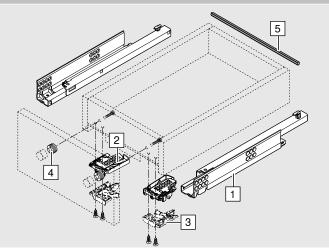


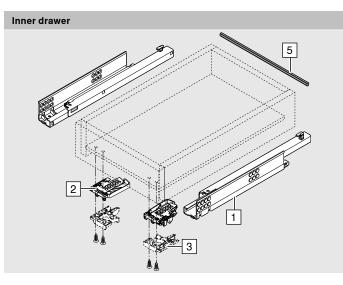
#### Accessories

 4
 Front adjustment bracket

 Image: Wight of the second se

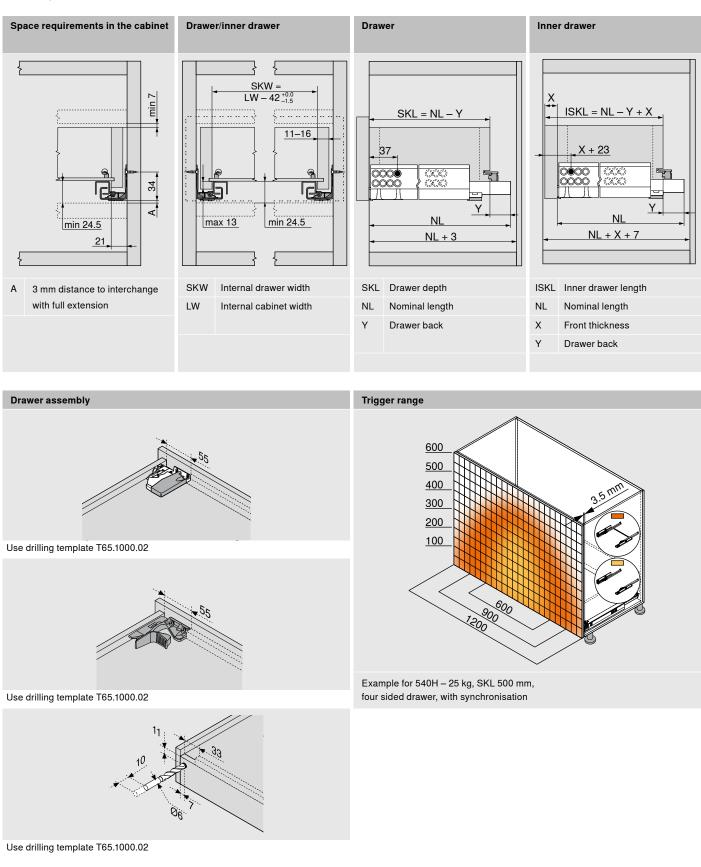
#### Drawer





#### 540H locking device feature – integrated TIP-ON

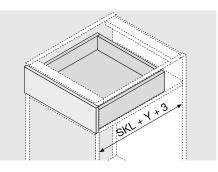
#### Planning



## 541H hook and peg feature – BLUMOTION



- Concealed TANDEM 7/8 extension for wooden drawers with a panel thickness of 11 to 16 mm
- For more ergonomic access
- Includes integrated BLUMOTION motion technology for soft and effortless closing
- Low-friction cylindrical rollers ensure a feather-light glide
- With soft end stop when opening
- Lift-off stop and height adjustment integrated into the runner system



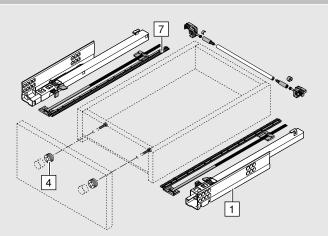
**blum** 

Drawer depth (SKL) mm	Y mm
300	25
350	25
400	35
450	35
500	30

## Ordering information

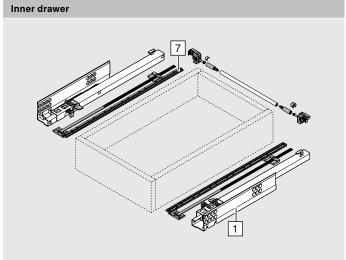
1	Runners left/right		
	Drawer depth SKL mm	Nominal length NL mm	Load bearing capacity 25 kg
	300	325	541H3001B
	350	375	541H3501B
	400	435	541H4001B
	450	485	541H4501B
	500	530	541H5001B
	Integrated BLUMOTIC	N	

#### Drawer



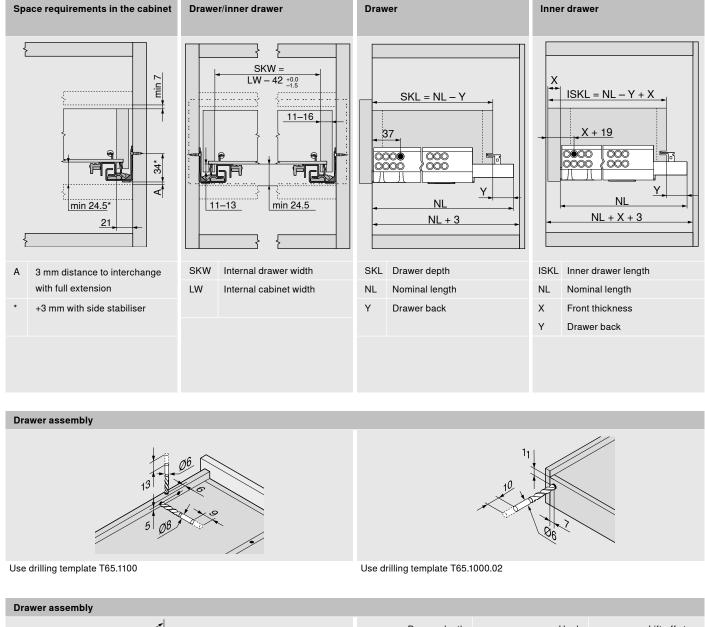
#### Accessories

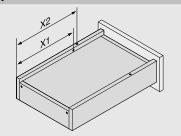
4	Front adjustment bracket		
	Nylon natural	295.1000	
7	Side stabiliser set for 7/8 extension		
	For cutting to size		
8	Suitable for cabinet width KB 1400 mm		
Colour: RAL 7037 dust grey			
4	Material: nylon		
	Nominal length NL (mm)		
	Up to 400	ZST.410TT	
	Up to 500	ZST.650TT	
	Cutting dimensions: Internal cabinet width LW – 222 mm We recommend using a side stabiliser with wide pull-outs with a short nominal length		



## 541H hook and peg feature – BLUMOTION

#### Planning



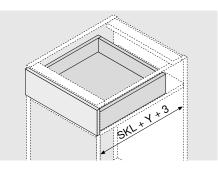


Drawer depth SKL (mm)	Hook X2 (mm)	Lift-off stop X1 (mm)
300	230	250
350	275	255
400	300	280
450	335	315
500	360	380

## 541H hook and peg feature – integrated TIP-ON



- Concealed TANDEM 7/8 extension for wooden drawers with a panel thickness of 11 to 16 mm
- For more ergonomic access
- Includes integrated TIP-ON motion technology
  the mechanical opening system
- Low-friction cylindrical rollers ensure a feather-light glide
- With soft end stop when opening
- Lift-off stop and height adjustment integrated into the runner system



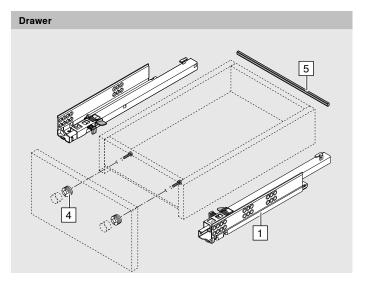
**blum** 

Drawer depth (SKL) mm	Y mm
300	25
350	25
400	35
450	35
500	30

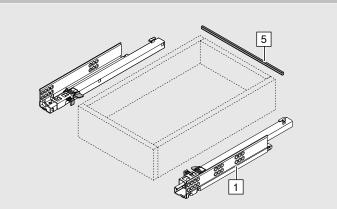
# Ordering information

1	Runners left/right		
DAN	Drawer depth SKL mm	Nominal length NL mm	Load bearing capacity 25 kg
	300	325	541H3001T
	350	375	541H3501T
	400	435	541H4001T
	450	485	541H4501T
	500	530	541H5001T
	Integrated TIP-ON		

5	TIP-ON synchronisation linkage				
	Cabinet width KB (mm)	Version			
	Up to 1200 Profile linkage		T57.1140S		
	For cutting to size We recommend the use of a synchronisation linkage for every cabinet width Cutting dimensions: Internal cabinet width LW – 31 mm				



#### Inner drawer

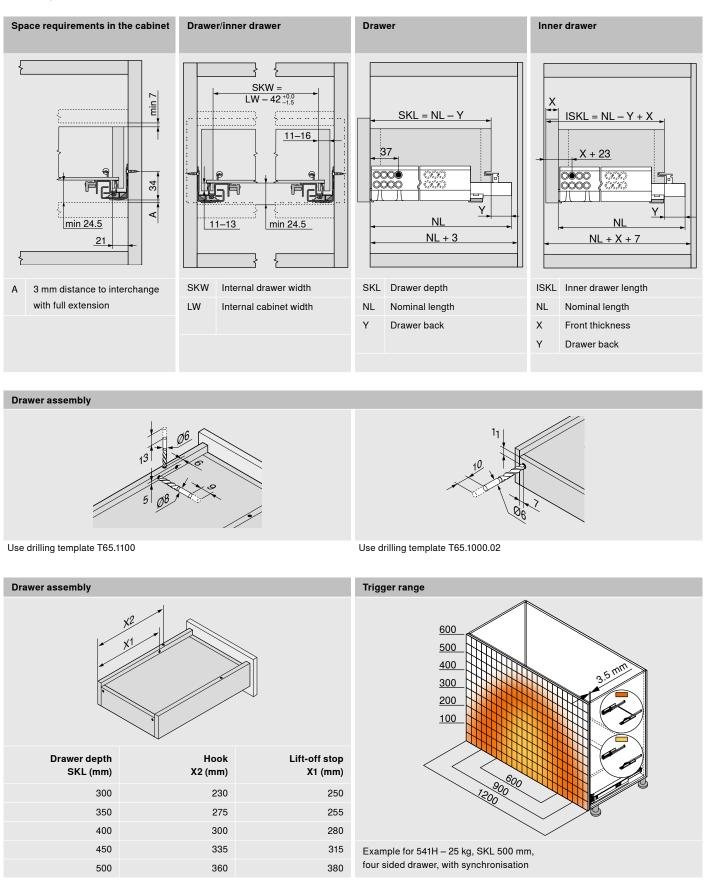


## Accessories

4	Front adjustment bracket	
	Nylon	
	natural	295.1000

#### 541H hook and peg feature - integrated TIP-ON

#### Planning



#### Accessories

Front adjustme	ent bracket	Insertion ram f	for MINIPRESS	
	With pre-mounted steel washer			
	For four sided drawers	20	10.5	MZM.0095
	2-dimensional front adjustment (± 2 mm)		<	
	Material: nylon			
	Colour: Natural 295.1000			
POSISTOP		Back fixing bra	acket for pull-out shelf	
Ø	Material: nylon	Kor -	Colour: Natural	
6 XX	Colour: RAL 7037 dust grey 298.5500		Material: nylon	T51.7000.01
	Depth stop			
	Can only be combined with locking device T51.1700.04			

## Side stabiliser set for 7/8 extension

Ľ

Only for inset applications

	For cutting to size	Nominal length NL (mm)	
	Suitable for cabinet width KB 1400 mm	Up to 400	ZST.410TT
// *	Colour: RAL 7037 dust grey	Up to 500	ZST.650TT
6	Material: nylon	Cutting dimensions:	
	We recommend using a side stabiliser with wide pull-outs with a short nominal length	Internal cabinet width LW – 222 mm	

**Ablum** 

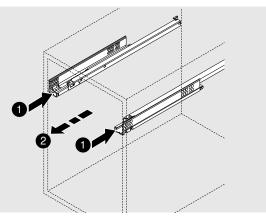
## Fixing of runners 540H/541H

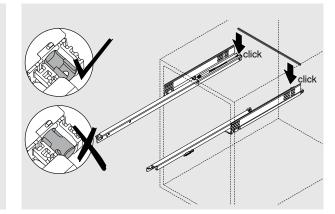
Runn	er 540H – 25 kg						
	NL19*	37	147	165	_261_		A∄ ○ + ●
30	00-450	•0•	0	•			
	500				$\infty$	00	
NL	Nominal length						
SKL	Drawer depth						
А	Chipboard scre	<i>N</i> Ø4x15	mm				
*	System screws, Can be replace					mm	
Runn	er 541H – 25 kg						
	NL19*		147	165	261		А┋ ○ + ●
30	00–450	<b>•</b> 0•	-00	•			
	500	•••			∞•	0	
NL	Nominal length						
SKL	Drawer depth						
А	Chipboard scre	w Ø 4 x 15	mm				
*	System screws,				_		

**Ablum** 

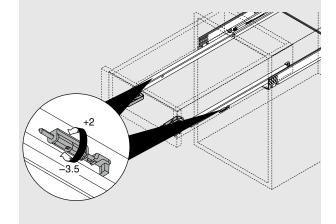
## Assembly





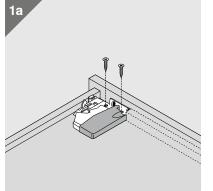


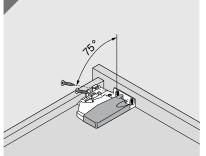


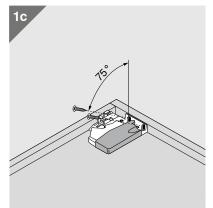


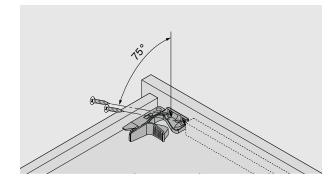
1b



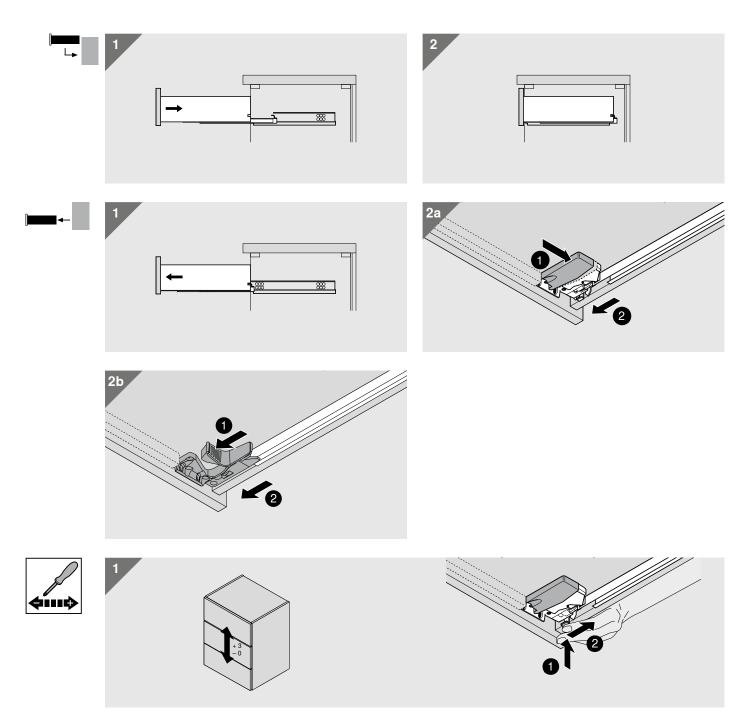






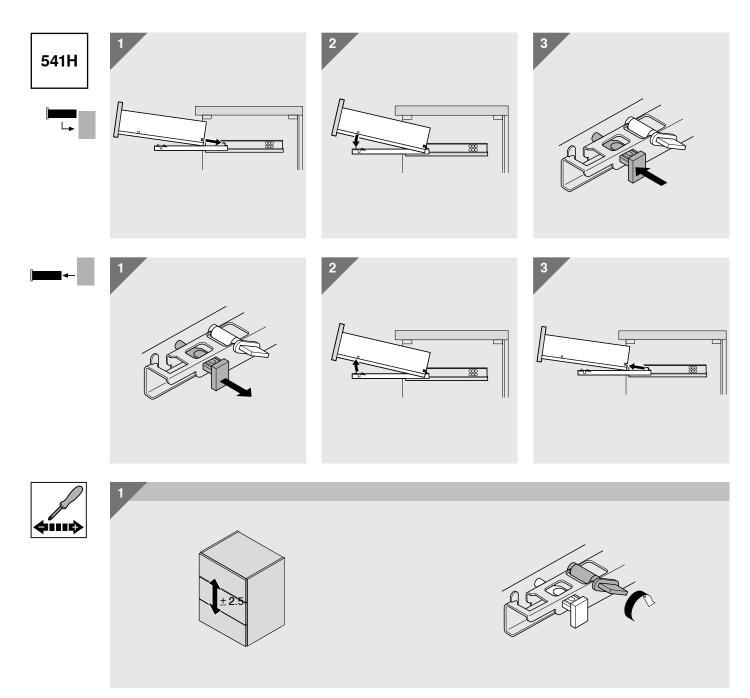


## Assembly

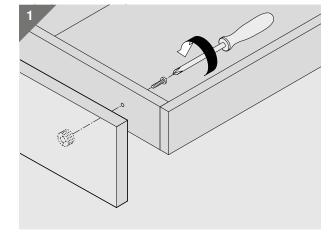


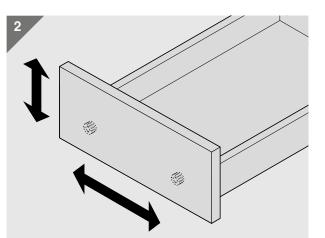
**Ablum** 



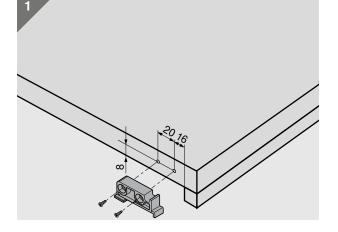




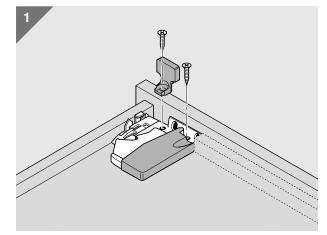














All content is copyrighted by Blum. Subject to technical modifications and changes to the range without notice. TD-126/2 EN-AL/12.23

Julius Blum GmbH Furniture Fittings Mfg. 6973 Höchst, Austria Tel.: +43 5578 705-0 Fax: +43 5578 705-44 E-mail: info@blum.com www.blum.com

Our sites in Austria, Poland and China are certified to the international standards mentioned below. Our site in the USA is certified to ISO 9001. Our site in Brazil is certified to ISO 9001, ISO 14001 and ISO 45001.









