

Optimised BLUMOTION

Have you ever slammed a pull-out shut?


By using the BLUMOTION S runner, it will optimise the dampening path, increasing the dampening performance – and pull-outs can be closed more silently.

SERVO-DRIVE

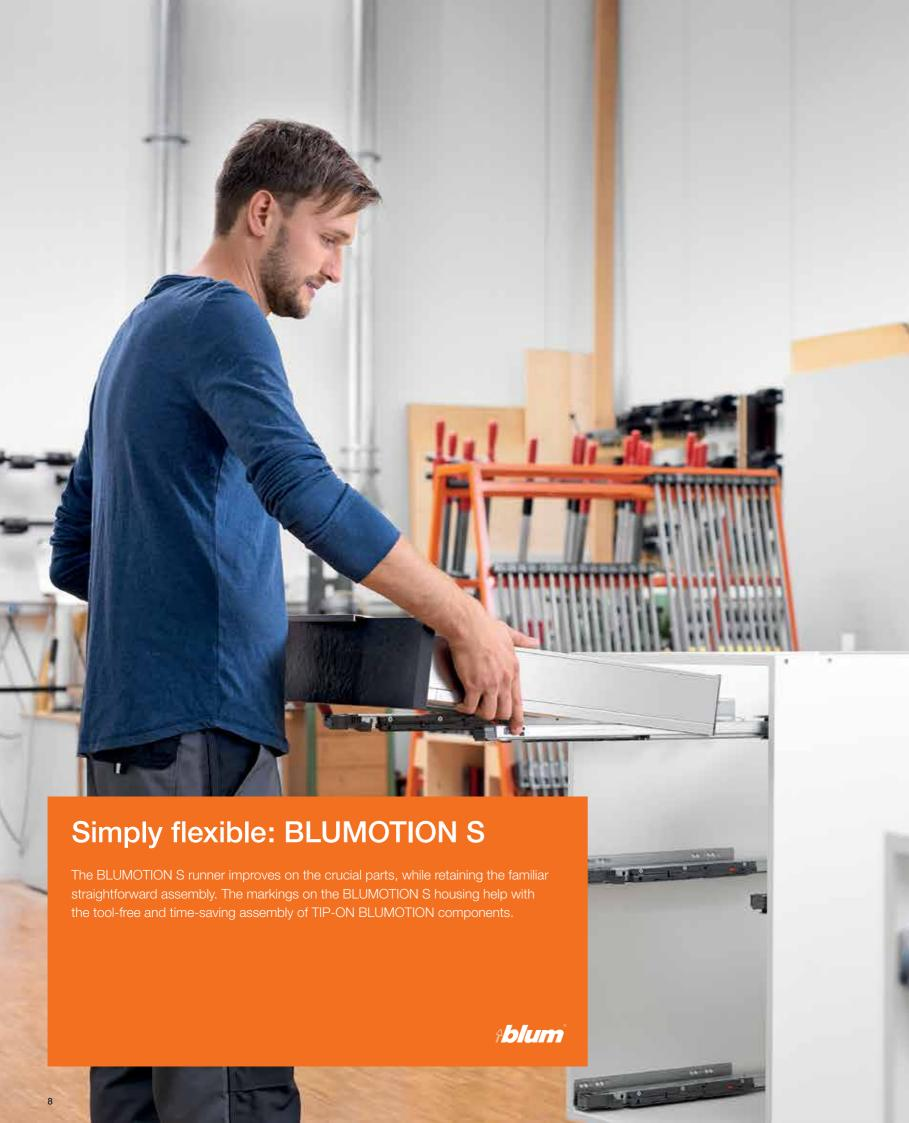
Do you want the highest possible usability during opening and closing?

Then SERVO-DRIVE is the solution for you.

The BLUMOTION S runner is supplemented here with the respective SERVO-DRIVE components.



6 7



Same components

Both TIP-ON BLUMOTION and SERVO-DRIVE use the existing motion technology components. Accessories like the side stabiliser for wide drawers and pull-outs remain the same as well.

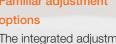



Drilling and fixing positions remain unchanged

The drilling and fixing positions remain the same for each of the three motion technologies. This way, BLUMOTION S can offer higher flexibility while keeping the same fittings.

Familiar adjustment options

The integrated adjustment of height, side, tilt and depth produces an attractive gap layout for LEGRABOX.





BLUMOTION

switchable

7x0.xxxxS

The runner can be used for three motion technologies:
SERVO-DRIVE, BLUMOTION and TIP-ON BLUMOTION Integrated, switchable
BLUMOTION S for a silent and effortless closing action.
The dampening path will be automatically adapted to the respective motion technology.

Optimise your inventory

Our new runner now provides you with even more.

ablum

LEGRABOX

Cabinet profiles	Cabinet profiles left/right					
	NL	40 kg	70 kg			
	270 mm	750.2701S				
	350 mm	750.3501S				
	400 mm	750.4001S				
	450 mm	750.4501S	753.4501S			
	500 mm	750.5001S	753.5001S			
	550 mm		753.5501S			
	600 mm		753.6001S			

NL Nominal leng

**BLUMOTION S cabinet profiles will become available when current BLUMOTION and TIP-ON BLUMOTION cabinet profile stock is exhausted.

SERVO-DRIVE for LEGRABOX

Additional components required for SERVO-DRIVE applications

Additional components required for TIP-ON BLUMOTION applications

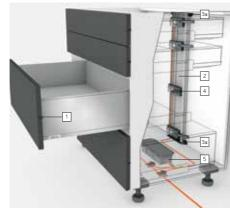
TIP-ON BLUMOTION for LEGRABOX

Ablum

13

Product





Order specification

1	Blum distance bumper	
	Diameter	Part number
	Ø 5 mm	993.0530
	Front heights up to 300 mm x 2	
•	Front heights greater than 300 mm x 4	

2	Back profile			
	Length	Material	Cable	Part number
	670 mm	Aluminium	With	Z10T670AA
	750 mm	Aluminium	With	Z10T750AA
	1170 mm for	Aluminium	Without	Z10T1170A
	cutting to size Internal cabinet height			

3a	Bracket profile attachment top/bottom		
Garage Control	Material	Colour	Part number
6	Nylon	Dust grey	Z10D01E0.01
	Cross bar construction horizontal		

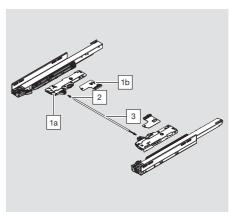
Alternative to 3a			
3b	Bracket profile attachment lower/back		
A CONTRACTOR OF THE PARTY OF TH	Material	Colour	Part number
A STATE OF THE PARTY OF THE PAR	Nylon	Dust grey	Z10D01EA.01
The same of the sa	Cross bar construction vertical		

4	SERVO-DRIVE drive unit for drawers		
	Material	Colour	Part number
	Nylon	Dust grey	Z10A3000.03
	One SERVO-DRIVE drive unit required per drawer/pull-out		
	Additional accessories depending on installation application		

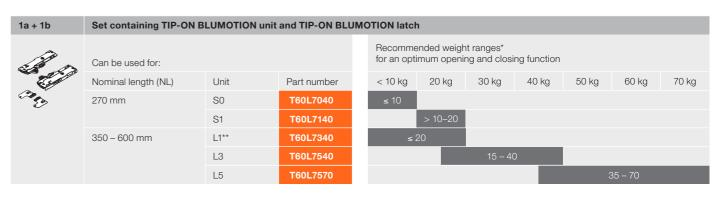
5	Blum transformer*	
	Blum transformer 24W	Z10NE030D
god of	Flex	Z10M200K
	Transformer unit housing for 1x cabinet base fixing	Z10NG000
	Alternative: Transformer unit housing for panel fixing	Z10NG120
	Connecting node (1x), Cable end protector (2x)	Z10V100E.01
	SERVO-DRIVE cable 8m** for cutting to size	Z10K800AE
	Cable holder	Z10K0009

Product





Order specification



2	TIP-ON BLUMOTION synchronisation adapter	
	Symmetrical, in combination with synchronisation linkage, two items required per synchronisation linkage, for internal cabinet width $\ge 294 \text{ mm}$	T60.000D
3	TIP-ON BLUMOTION round synchronisation linkage for cutting to size	
	Possible for cabinet widths ≥ 287 mm Suitable for cabinet widths of up to 1400 mm	T60.1125W

Accessories		
	Front gap template for TIP-ON BLUMOTION LEGRABOX / MOVENTO	
	Setting the front gap to 2.5 mm	65.5631

^{*} Total weight of the pull-out

For planning, assembly, installation and adjustment information please refer to Blum's trade catalogue, Blum Product Configurator and/or our EASY ASSEMBLY App.

For planning, assembly, installation and adjustment information please refer to Blum's trade catalogue, Blum Product Configurator and/or our EASY ASSEMBLY App.

12

 $^{^{\}star\star}$ L1 cannot be used with a 70kg cabinet profile and only to be used with a 40kg cabinet profile.

^{*}SERVO-DRIVE applications require a transformer for power supply. One transformer can connect up to 50 drawers/pull-outs.

^{**}The SERVO-DRIVE cable can be used with a connecting node to extend the power supply cable.



Founded over 60 years ago by Julius Blum, Blum is a family-owned company that operates on an international scale. Its strategic business segments include lift, hinge and pull-out systems.

All our product developments focus on perfecting motion.

www.blum.com

Ablum°





Blum in Austria and around the world

The company has seven plants in Vorarlberg, Austria, additional production sites in Poland, the USA and Brazil and 29 subsidiaries/representative offices. Blum supplies more than 120 markets. The Blum Group employs 7,300 people in total, 5,500 of whom work in Vorarlberg.

Global customer benefits

"Whether manufacturer, distributor fitter or kitchen user – everybody should personally enjoy the benefits of Blum products" – that is Blum's philosophy on global customer benefits.



Innovations

To support customers with innovative fittings solutions and secure long-term success for the company, we need to consistently invest in research and development in plants and facilities and in employee training. With more than 2,600 patents worldwide, Blum is one of Austria's most innovative companies.



Quality

Blum's comprehensive concept of quality does not only apply to products. Services and collaboration with customers and partners should also meet the same quality requirements.



Environment

At Blum, we believe that responsible ecological behaviour has long-term economic benefits. The longevity of products is just one of many important aspects. Other important measures include the use of environmentally-friendly processes, the intelligent use of materials and prudent energy management.



DYNAMIC SPACE

Good workflows, optimum use of storage space and top quality motion are important features of a practical kitchen. Blum's ideas for practical kitchens are designed to bring function, convenience and ergonomics to furniture interiors.









14

Houzz PRO:
Blum Australia

Instagram:
@blumaustralia, #blumaustralia

Android App on Google Play: Easy Assembly App

Available on the App Store:
Easy Assembly App

Tag Us: #blumaustralia Blum Showrooms Sydney (Head Office)

10 Blackbird Close Len Waters Estate NSW 2170 Ph: 02 9612 5400

Adelaide

179 Railway Terrace Mile End SA 5031 Ph: 08 8118 6070

Brisbane

6/39-45 Compton Road Underwood QLD 4119 Ph: 07 3135 9490

Melbourne

245 Ferntree Gully Road Mount Waverley VIC 3149 Ph: 03 9982 1720

Perth

3/50 Howe Sreet Osborne Park WA 6916 Ph: 08 6467 0110

Blum Australia Pty Ltd

PO BOX 1615 Green Valley, NSW, 2168 Australia

Toll Free: 1800 179 186 E-mail: info.au@blum.com

blum.com







