EXPANDO T

Thin fronts, easily assembled





Rediscover simplicity

Minimalist design creates room for inspiration. Broaden the range of your possibilities for implementing trends in furniture manufacturing. The first fixing system for thin fronts for lift systems, doors and pull-outs makes minimalist furniture design simple.

Ablum





5

reddot award 2018 winner





Detailed information on the awards: www.blum.com/award

Easily implemented: three applications

To make it as easy as possible for you we have developed a fixing system that you can use to implement a total of three applications: lift systems, doors and pull-outs. Furniture impresses with thin fronts and proven Blum functionality – in all living areas.







An easily assembled system

Our fixing system for thin fronts is based on EXPANDO T. Steel teeth bite into the material of hard fronts, and nylon components ensure firm anchorage in soft panels. To fix EXPANDO T, drill a hole of 10 mm in diameter and just 6 mm in depth.



Assembly made easy

Wall cabinets, doors and pull-outs equipped with EXPANDO T for thin fronts all have one thing in common, they are easy to assemble and adjust. Drill, insert and tighten screws. That's it. EXPANDO T is also available as a single dowel for other applications.





With the fixing mechanism for CLIP top BLUMOTION for thin doors, we have succeeded in integrating the BLUMOTION functionality into hinges – without any need for a hinge boss. Thanks to zero protrusion, this hinge is also suitable for cabinets with inner pull-outs or pull-out shelves. Chosen lift system types – AVENTOS HS, HL and HK top – can be implemented with the fixing system for thin fronts – with an unchanged fixing position.






Thin fronts best bring out the slimline design of LEGRABOX and MERIVOBOX drawers. Fixing positions remain the same so fronts can be assembled in next to no time.

Easily combined materials

Our fixing system EXPANDO T for thin fronts from 8 mm is suitable for many materials and even allows for exceptional design ideas. Surprise your customers with customised furniture.



























(**blum**











(blum





blum









31





33

Ablum









blum

Trim and concise range

A single fixing system for three applications with thin fronts makes product selection and ordering significantly easier. Implement different lift system types, LEGRABOX and MERIVOBOX pull-outs in different heights as well as conventional door applications – with few components.

Advantages at a glance

- 3 different applications lift systems | hinge systems | box systems
- Thin fronts of 8 mm or more
- EXPANDO T pre-assembled fixing system
- Different front materials

202

 Use the online Product Configurator – which calculates all dimensions for your planning in the drawings

Ordering information

Wall cabinet fronts			
AVENTOS HS HL HK top			
Front fixing bracket			
	Version	Material	
	Symmetrical	Steel	20S42T1
Fixing positions according to the Blum catalogue			

Hinge systems				
CLIP top BLUMOTION CLIP top				
Hinge for thin doors				
	Hinge	Spring	Colour	
	CLIP top BLUMOTION	•	NI ONS	71B453T
	CLIP top	•	NI	71T453T
	CLIP top	0	NI	70T453T.TL
The different overlay applications can be achieved with the appropriate fiving				

The different overlay applications can be achieved with the appropriate fixing positions

- With spring
- o Unsprung

Box systems		
LEGRABOX		
Front fixing bracket		
	Height	
	Ν	ZF7N70T2
	Μ	ZF7M70T2
	к	ZF7K70T2
	С	ZF7C70T2

Height F and fixing positions according to the Blum catalogue

Box systems		
MERIVOBOX		
Front fixing brac	ket	
St Po	Fixing method	
	EXPANDO T	ZF4.10T2
Ś		
Fixing positions	according to the Blum catalogue	

MERIVOBOX

Front fixing bracket, top


Fixing method

MIT A	Fixing method			
	EXPANDO T		ZF4.50T2	
- سری				
Fixing positions a	according to the Blum	catalogue		
Box systems				
	ERIVOBOX			
Front/base stabil	Front/base stabiliser for thin fronts			
	Colour	Material		
	R7037	Nylon	Z96.00T1	
Fixing positions according to the Blum catalogue				
Recommendati	on:			
Cabinet width (KB) > 600 mm: 1 pc				
Cabinet width (K	B) > 600 mm: 1 pc			
	B) > 600 mm: 1 pc B) > 900 mm: 2 pc			
	B) > 900 mm: 2 pc			

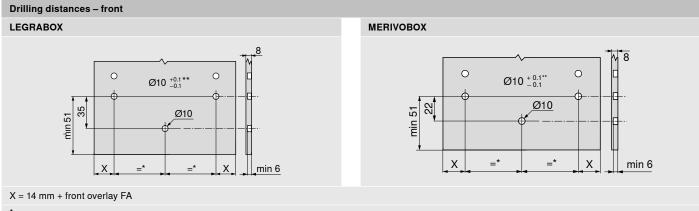
Further products				
EXPANDO T – single				
	Colour	Material		
	TGR	Nylon/steel	70T4532T	

Colour				
NI	Nickel plated	TGR	Dark grey	
ONS	Onyx black	R7037	RAL 7037 dust grey	

Planning



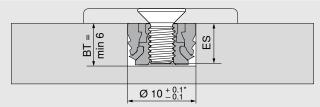
Planning



* Min. 80 mm

** For stone and ceramics +0.2/-0.1 mm

Drilling depth | Screw selection – EXPANDO T



Screws with M4 thread have to be used for EXPANDO T single

The lowest possible drilling depth should be selected for the single dowel, depending on the screw length

BT Drilling depth

ES Screw penetration depth

- ES min = 4 mm
- ES max = BT 0.5 mm
- * For stone and ceramics +0.2/-0.1 mm

Accountry of EM	
0	0
•	
•	
3	
ΛA	
	-
	J

Assembly of EXPANDO T

Area of application and assembly recommendation				
EXPANDO T is suitable for fixing Blum fittings to thin cabinet fronts of all types of materials.	Materials tested by Blum	Transverse tensile strength (N/mm²)	Nm	
Panels can be just 8 mm thick or more,	Chipboard	> 0.40	1.5	
provided they are sufficiently stable and strong.	MDF	> 0.60	1.5	
	HDF		2	
	HPL		2	
	Mineral composites		2	
	Granite stone – Nero Assoluto		3	
	Artificial stone – quartz composite		3	
Nm Minimum tightening torque Ceramic panels			3	

Liability disclaimer

Blum accepts no liability for the use of EXPANDO T in combination with materials not listed or fittings from other manufacturers. It is recommended that assembly be carried out by an experienced furniture manufacturer.



Information on assembly and adjustment

www.blum.com/EXPANDO_T_3

Support every step of the way

In addition to our practical assembly devices, we offer you numerous digital services that support you along the entire process chain - from planning and selection, to ordering and installation. We would also be delighted to advise you in person.

Marketing

Marketing Media Library

Use our high-resolution images, videos and brochures for your promotion campaigns and gain inspiration.

Concept, planning, quotation

Blum Inspirations

Inspire your customers with practical cabinet applications. We have compiled inspiring reports and background information for you at www.blum-inspirations.com.

Design

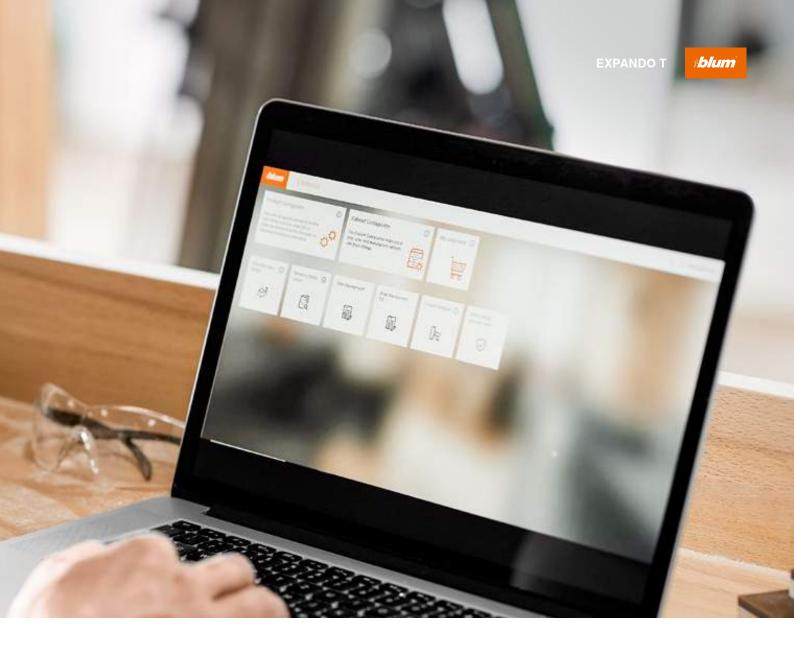
Product and Cabinet Configurator

Design, configure and save your projects online with ease – with our free Product and Cabinet Configurator.

Ordering

Distributor interface

Transfer your parts list from the Product and Cabinet Configurator directly to the web shop of selected distributors.



Manufacturing

Assembly

MINIPRESS top with EASYSTICK

You receive manufacturing data from our Cabinet Configurator or your CAD software, so that you can transfer and edit your planning on MINIPRESS top with EASYSTICK.

EASY ASSEMBLY app

Use our EASY ASSEMBLY app to install and adjust our fittings quickly and efficiently.

After sales service



We provide personal aftersale support. Your contact at Blum will be happy to answer any questions you might have about our products and services.

moving ideas

Dan-

We believe that ideas can move the world. We offer innovative fittings, inspiring furniture concepts and appropriate services so that you can turn your creative ideas into reality. We are driven by your needs, international trends and our shared vision of a better quality of living. Let us work together to create moving ideas.

Ablum

Quality of living

We would like you to enjoy greater convenience and functionality when using furniture.

Product range

Everything from a single source: our wide range of products allows you to keep up with today's and tomorrow's trends.



Inspiration

We monitor global trends and strive to create the solutions of tomorrow. We like to share our insights with you. We stay in motion. Curiosity and pioneering spirit drive us to develop new products and

services for you.

Innovation



Services

We support your daily operations with customised services tailored to your processes.



We continuously strive to improve our products, services and ourselves.



Trust

We take responsibility for partnerships, our employees, society and the environment. Julius Blum started our journey in 1952 with horseshoe studs. Today we supply innovative fittings to customers in over 120 countries.



PT. Blum Furniture Hardware Indonesia ICE Business Park BSD Blok A No. 1 & 2 Jl. BSD Grand Boulevard Tangerang 15339, Indonesia Ph. +62 21 3972 1050 E-mail: info.id@blum.com

Julius Blum GmbH Furniture Fittings Mfg. 6973 Höchst, Austria Tel.: +43 5578 705-0 Fax: +43 5578 705-44 E-mail: info@blum.com www.blum.com

Our sites in Austria, Poland and China are certified to the international standards mentioned below. Our site in the USA is certified to ISO 9001. Our site in Brazil is certified to ISO 9001, ISO 14001 and ISO 45001.







ISO 50001 Certified Energy System

