

If it's required, we develop it.

The needs of our customers are our greatest motivation in refining our fittings – and the reason why our range is constantly growing. Right now, for example, we are adding three new CLIP top BLUMOTION hinges to the range, containing our engineers' wealth of technical expertise. The resulting products also embody the inventive spirit that has led to Blum's unique range of functions.

ablum

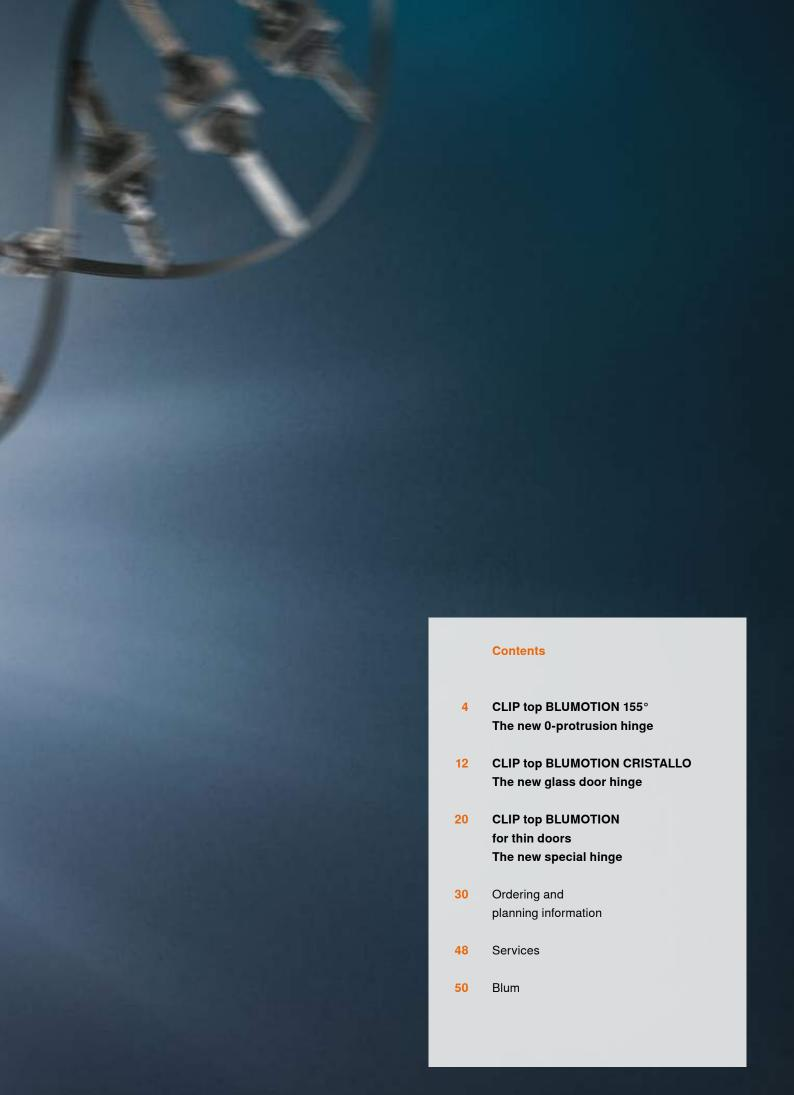


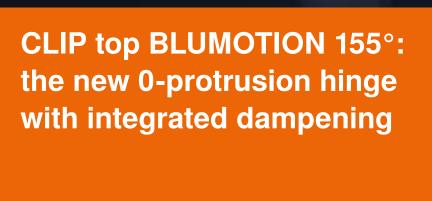


reddot award 2018 winner



Detailed information on the awards: www.blum.com/award

















The usual convenience: **CLIP top BLUMOTION 155°** assembly

ablum



drilling pattern for the new CLIP top BLUMOTION hinge remains unchanged from previous versions.



Tried-and-tested CLIP assembly

The CLIP mechanism has proven itself a million times over in the past; it ensures that the wide angle hinge can be installed in cabinets quickly, with ease, and without tools.



Three-dimensional adjustment

The new 155°-hinge features a simple side and height adjustment, as well as infinitely variable depth adjustment, so it matches the high standard of the existing CLIP top BLUMO-TION hinges with which people are familiar.



Suitable boss cover caps

Suitable boss cover caps are now available for CLIP top BLUMOTION 155° – and are also available in dark colour variant onyx black.

CLIP top BLUMOTION CRISTALLO: the new glass door hinge with integrated dampening











The usual convenience: CLIP top BLUMOTION CRISTALLO assembly

Ablum



Standard fixing positions are used to fix the mounting plate in place in the cabinet, which enables the use of standard cabinets and also makes the production process more straightforward.




Simplified positioning

CLIP top BLUMOTION
CRISTALLO can be used in a very wide range of glass display cabinets – without glass drilling. The adhesion template helps ensure that the adhesion plate is fixed in the correct position.



Tool-free assembly

Thanks to the CLIP interface, it is easy to mount the hinge on the adhesion plate.



Simple removal

If necessary, the hinge can also be removed from the adhesion plate – simply unclip and you're done.

CLIP top BLUMOTION for thin doors:
The special new hinge with integrated dampening














Simple to fasten: EXPANDO T for a variety of materials

What sets CLIP top BLUMOTION for thin doors apart is the EXPANDO T split dowel, which was developed specifically for this purpose. Steel pull-in anchors ensure a firm hold in hard materials, while plastic jaws ensure the same firm hold in softer materials such as MDF and chipboard.

ablum



Versatile: CLIP top BLUMOTION for thin doors

Ablum



Thanks to the 0-protrusion, the CLIP top BLUMOTION hinge developed for thin doors is also suitable for cabinets with inner pull-outs, as well as for standard applications.



The usual convenience: CLIP top BLUMOTION for thin doors assembly

ablum





Simple hinge fixing

Place the dowels in the drill holes, tighten the screws, then you're done! The new type of fixing with EXPANDO T makes furniture with thin doors easy to process.



Standard fixing position

Standard fixing positions are used to fix the mounting plate in place in the cabinet, which enables the use of standard cabinets and also makes the production process more straightforward.



Tried-and-tested adjustment options

Tool-free front assembly using the CLIP mechanism, you also benefit from tried-and-tested infinitely variable adjustment of the height, side and depth.

CLIP top BLUMOTION CLIP top 155°

Ablum

Order specification

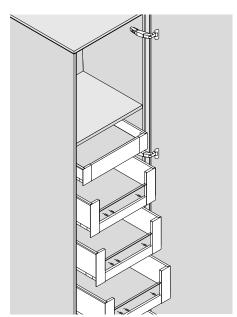
Product

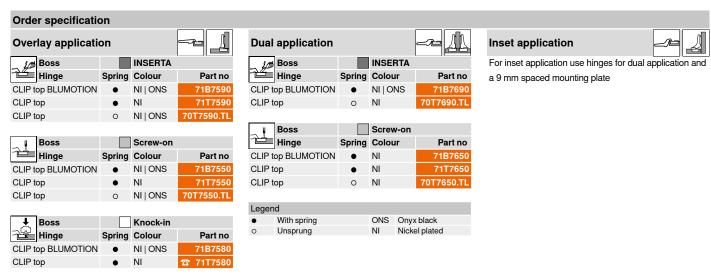


Description

- 0-protrusion for overlay application (for inner pull-outs or pull-out surrounds)
- CLIP top BLUMOTION with integrated BLUMOTION (and deactivation option)
- CLIP top with or without closing mechanism (spring)
- Tool-free fixing to mounting plate
- Three-dimensional adjustment
- With INSERTA tool-free hinge to door assembly

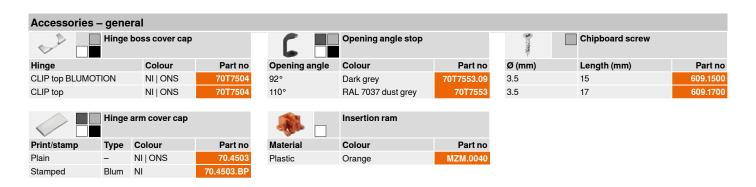
Application





Note

A trial application is recommended when combining CLIP top BLUMOTION and CLIP top hinges with springs on small light fronts up to approx. 300 mm wide. Combining these is not recommended for wider fronts.



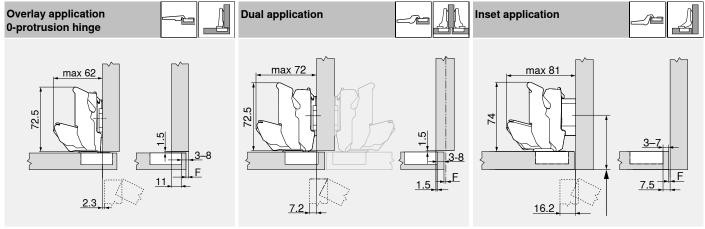
Planning

CLIP top BLUMOTION CLIP top 155°



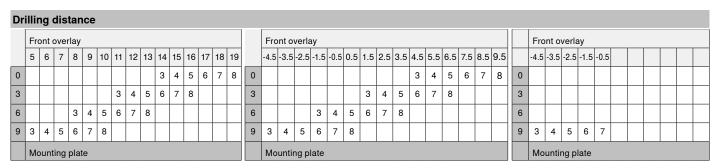
Hinge dimensions and gap calculation based on factory setting (mounting plate spacing = 0 or 9 mm)

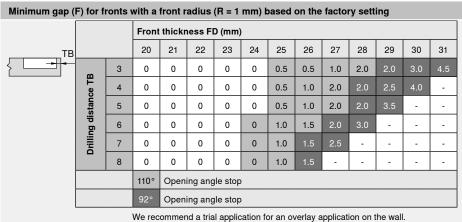
Front protrusion at 90° opening angle

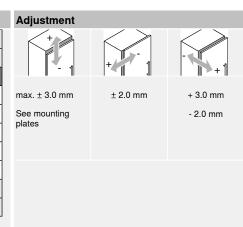


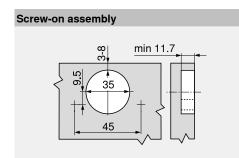
F Gap

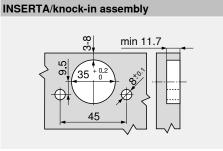
Set mounting plate fixing position back by door thickness + 1.5 mm

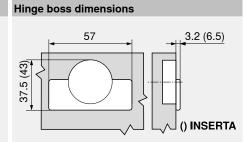












CLIP top BLUMOTION CLIP top 155°

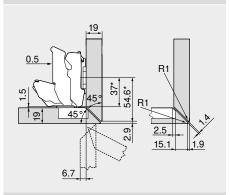


Planning Special application

Mitred application - all four edges



19 mm

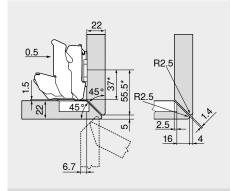


Hinge for dual applications

Standard mounting plates with 0 mm spacing

 * Dimension for mounting plate with dimension A = 37 mm

22 mm

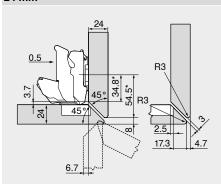


Hinge for dual applications

Standard mounting plates with 0 mm spacing

* Dimension for mounting plate with dimension A = 37 mm

24 mm



Hinge for dual applications

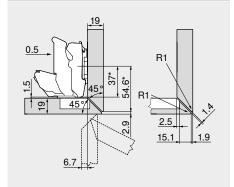
Standard mounting plates with 0 mm spacing

* Dimension for mounting plate with dimension A = 37 mm

Mitred application - side



19 mm

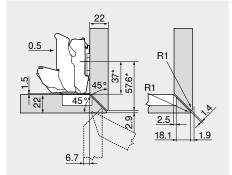


Hinge for dual applications

Standard mounting plates with 0 mm spacing

 * Dimension for mounting plate with dimension A = 37 mm

22 mm

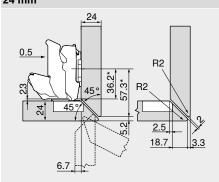


Hinge for dual applications

Standard mounting plates with 0 mm spacing

 * Dimension for mounting plate with dimension A = 37 mm

24 mm



Hinge for dual applications

Standard mounting plates with 0 mm spacing

* Dimension for mounting plate with dimension A = 37 mm

Planning Special application

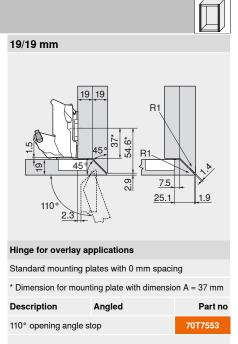
CLIP top BLUMOTION CLIP top 155°

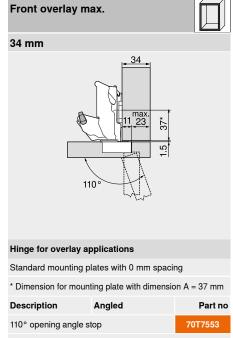


Mitred application – side, with large overlay 16/19 mm R1 110°2.3 Hinge for overlay applications Standard mounting plates with 0 mm spacing * Dimension for mounting plate with dimension A = 37 mm

Angled

Part no






You can select any front thickness for a free-standing cabinet.

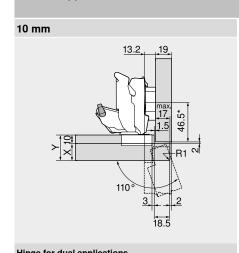
We recommend a trial application for a neighbouring front

or an overlay application on the wall.

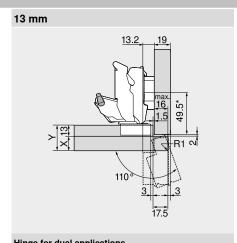


Description

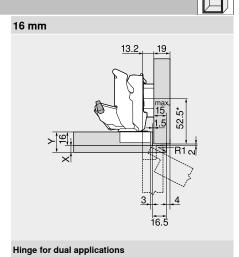
110° opening angle stop



ninge for dual applications			
Description	Space (mm) Part r		
Mounting plate	6	175H9160	
Description	Angled	Part no	
Opening angle stop	110°	70T7553	
Cabinet situation	X max. (mm)	Y max. (mm)	
	18	28	
	20	30	
	25	35	



Hinge for dual applications			
Description	Space (mm)	Part no	
Mounting plate	6	175H9160	
Description	Angled	Part no	
Opening angle stop	110°	70T7553	
Cabinet situation	X max. (mm)	Y max. (mm)	
	16	29	
	17	30	
	17	30	



Description	Space (mm)	Part no
Mounting plate	6	175H9160

 * Dimension for mounting plate with dimension A = 37 mm

Cabinet situation	X max. (mm)	Y max. (mm)
	8	24
	8	24
	8	24

CLIP top BLUMOTION CLIP top 125°



Order specification

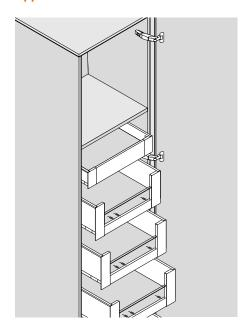
Product



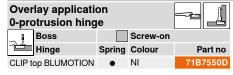
Description

- 0-protrusion (for inner pull-outs or pull-out surrounds)
- Hinge for thick fronts and profile/thick doors
- CLIP top BLUMOTION with integrated BLUMOTION (and deactivation option)
- CLIP top with or without closing mechanism (spring)
- Tool-free fixing to mounting plate
- Three-dimensional adjustment

Application



Order specification








Planning



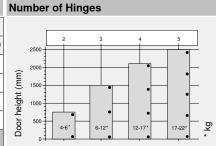
Hinge dimensions and gap calculation based on factory setting (mounting plate spacing = 0 mm)

Front protrusion at 90° opening angle



F Gap

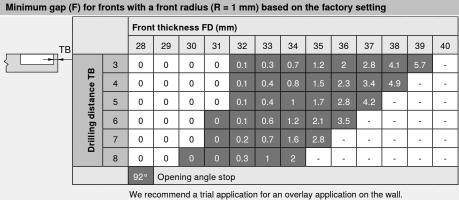
Drilling distance Front overlay 9 10 11 12 13 14 15 16 17 18 19 6 7 8 7 8 4 5 Mounting plate

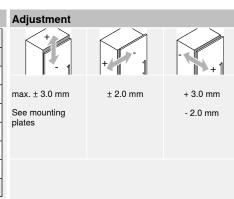


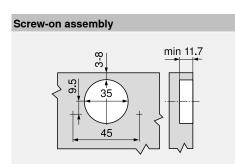
The number of hinges depends on the door height and weight.

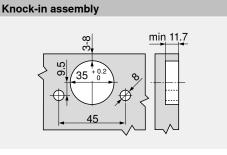
To achieve good stability, the hinge spacing distance should be as large as possible.

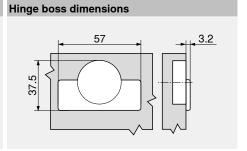
Indications on load and height apply to a standard door width of 600 mm.











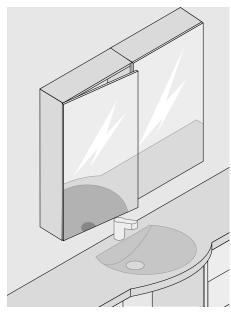
CLIP top BLUMOTION CRISTALLO 110°



Order specification



- Hinge for glass and mirror doors
- Adhesion plate is glued on to the front, without glass drilling
- CLIP top BLUMOTION with integrated BLUMOTION (and deactivation option)
- CLIP top with or without closing mechanism (spring)
- 0-protrusion
- Tool-free fixing to boss and mounting plate
- Three-dimensional front adjustment



 Overlay application, dual application, inset application

 Inset application
 CRISTALLO

 Hinge
 Spring
 Colour
 Part no

 CLIP top BLUMOTION
 ● NI ONS
 71B4500C

 CLIP top
 ● NI
 71T4500CTL

 CLIP top
 O NI
 70T4500CTL

As	CRISTALLO adhesion plate	
Front material	Colour	Part no
Glass/mirror	Matt-nickel plated	70T4568C
Mirror	Special nickel plated	70T4568C

Hinge arm cover cap				
	Print/stamp	Logo	Colour	Part no
Plain		-	NI ONS	70.4503
Stamp	ed	Blum	NI	70.4503.BP

	Opening angle	stop
Opening angle	Colour	Part no
85°	Dark grey	70T4503
92°	RAL 7037 dust grey	70T4503.09

Lege	end			
•	With spring	ONS	Onyx black	
0	Unsprung	NI	Nickel plated	

The different overlay applications can be achieved with the appropriate adhesion positions.

Disclaimer of liability

If the Blum fittings are installed according to instructions and on suitable glass and mirror fronts, they will meet the requirements concerning the stability of the connection.

This is monitored through internal and external testing.

As the adhesive and/or the adhesive process are beyond our control, Blum cannot accept liability for claims arising from the failure or malfunction of this/ these process/es.

It is recommended that the adhesive be applied by an experienced glass manufacturer.

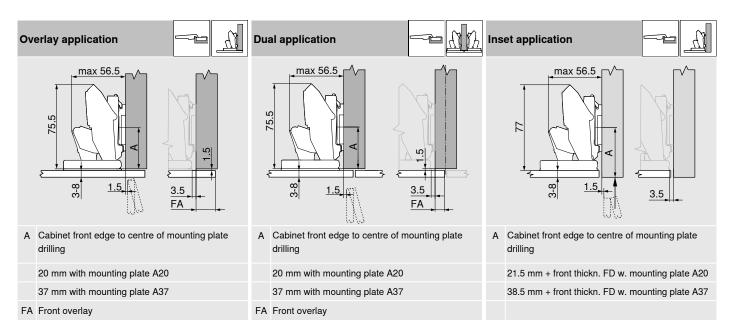
Planning

CLIP top BLUMOTION CRISTALLO 110°

Ablum

Hinge dimensions and gap calculation based on factory setting (mounting plate spacing = 0 mm)

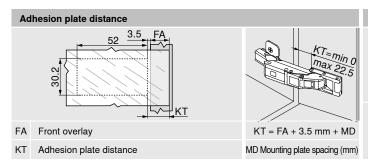
Front protrusion at 90° opening angle



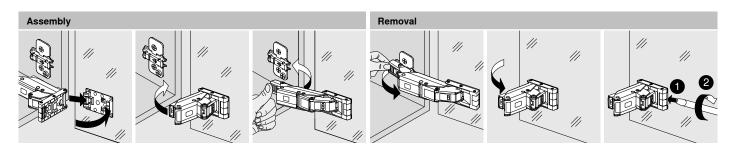
Distance

₽	Fron	t over	lay FA	(mm)													
Σ	-3.5	-3	-2.5	-2	-1.5	-1	2.5	4	5.5	7	8.5	10	11.5	13	14.5	16	17.5	19
0	0	0.5	1	1.5	2	2.5	6	7.5	9	10.5	12	13.5	15	16.5	18	19.5	21	22.5
3	3	3.5	4	4.5	5	5.5	9	10.5	12	13.5	15	16.5	18	19.5	21	22.5		
6	6	6.5	7	7.5	8	8.5	12	13.5	15	16.5	18	19.5	21	22.5				
9	9	9.5	10	10.5	11	11.5	15	16.5	18	19.5	21	22.5						
ME)	Mour	nting p	late sp	pacing	(mm)												

Due to the risk of breakage to glass and mirror doors, sufficient surrounding gaps are required (recommendation: min. 2 mm).



Note



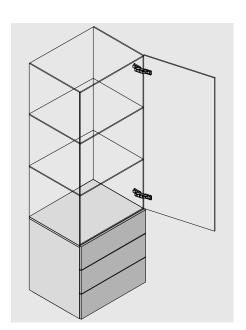
CLIP top BLUMOTION CRISTALLO 110°



Order specification glass display cabinets



- Hinge for glass display cabinets
- Mounting/adhesion plate is glued on to glass, no glass drilling necessarv
- CLIP top BLUMOTION with integrated BLUMOTION (and deactivation option)
- CLIP top with or without closing mechanism (spring)
- Tool-free fixing to mounting and adhesion plate
- Three-dimensional front adjustment



CRISTALLO					
Hinge Spring Colour Part no CLIP top BLUMOTION ● NI 71B4500C CLIP top ● NI 71T4500C CLIP top ● NI 70T4500CTL CRISTALLO adhesion plate Front material Colour Part no Glass/mirror Matt-nickel plated 70T4568C Mirror Special nickel plated 70T4568C CRISTALLO mounting plate Front material Colour Part no Glass/mirror Matt-nickel plated 175M4C20N CRISTALLO mounting plate Front material Colour Part no Glass/mirror Matt-nickel plated 175M4C20N Hinge arm cover cap Print/stamp Logo Colour Part no Plain - NI 70.4503.BP Colour Part no Plain Part no Dening angle stop Opening angle stop Opening angle Sop Opening angle Sop Opening angle Sop Opening angle Sop Opening angle RAL 7037 dust grey 70T4503.09 Legend ● With spring ONS Onyx black	Inset application				
Hinge CLIP top BLUMOTION NI 71B4500C CLIP top NI 71T4500C CLIP top NI 70T4500CTL CRISTALLO adhesion plate Front material Colour Adatt-nickel plated Tota568C CRISTALLO mounting plate Front material Colour CRISTALLO mounting plate Front material Colour Part no Glass/mirror Matt-nickel plated Tota568C CRISTALLO mounting plate Front material Colour Part no Glass/mirror Matt-nickel plated Tota568C Part no Glass/mirror Matt-nickel plated Tota568C Part no Glass/mirror Matt-nickel plated Tota568C Opening angle Dopening angle stop Opening angle stop	and the same of th		CRISTALLO		
CLIP top CLIP top CRISTALLO adhesion plate Front material Colour Matt-nickel plated Front material Colour Special nickel plated T0T4568C Mirror CRISTALLO mounting plate Front material Colour Part no Glass/mirror Matt-nickel plated T0T4568C CRISTALLO mounting plate Front material Colour Part no Glass/mirror Matt-nickel plated T75M4C20N Hinge arm cover cap Print/stamp Logo Colour Part no Plain Plain - NI T0.4503.BP Opening angle stop Opening angle stop Opening angle stop Opening angle stop Opening angle Sop RAL 7037 dust grey T0T4503.09 Legend With spring ONS Onyx black	Hinge	Spring	Colour	Part no	
CLIP top CRISTALLO adhesion plate Front material Colour Matt-nickel plated 70T4568C Mirror Special nickel plated 70T4568C CRISTALLO mounting plate Front material Colour Part no Glass/mirror Matt-nickel plated 175M4C20N Hinge arm cover cap Print/stamp Logo Colour Part no Plain - NI 70.4503.BP Opening angle stop Opening angle stop Opening angle 85° Dark grey 92° RAL 7037 dust grey Onyx black With spring ONS Onyx black	CLIP top BLUMOTION	•	NI	71B4500C	
CRISTALLO adhesion plate Front material Colour Matt-nickel plated 70T4568C Mirror Special nickel plated 70T4568C CRISTALLO mounting plate Front material Colour Part no Glass/mirror Matt-nickel plated 175M4C20N Hinge arm cover cap Print/stamp Logo Colour Part no Plain Plain - NI 70.4503 Stamped Blum NI 70.4503.BP Opening angle stop Opening angle So Dark grey Part no Bornaterial Opening angle stop Opening angle So RAL 7037 dust grey ToT4503.09 Legend With spring ONS Onyx black	CLIP top	•	NI	71T4500C	
Front material Glass/mirror Matt-nickel plated 70T4568C Mirror Special nickel plated 70T4568C CRISTALLO mounting plate Front material Colour Part no Glass/mirror Matt-nickel plated 175M4C20N Hinge arm cover cap Print/stamp Logo Colour Part no Plain - NI 70.4503 Stamped Blum NI 70.4503.BP Opening angle stop Opening angle So Dark grey Part no Borna Agrey RAL 7037 dust grey Onyx black	CLIP top	0	NI	70T4500CTL	
Front material Glass/mirror Matt-nickel plated 70T4568C Mirror Special nickel plated 70T4568C CRISTALLO mounting plate Front material Colour Part no Glass/mirror Matt-nickel plated 175M4C20N Hinge arm cover cap Print/stamp Logo Colour Part no Plain - NI 70.4503 Stamped Blum NI 70.4503.BP Opening angle stop Opening angle So Dark grey Part no Borna Agrey RAL 7037 dust grey Onyx black					
Glass/mirror Matt-nickel plated 7014568C Mirror Special nickel plated 7014568C CRISTALLO mounting plate Front material Colour Part no Glass/mirror Matt-nickel plated 175M4C20N Hinge arm cover cap Print/stamp Logo Colour Part no Plain - NI 70.4503 Stamped Blum NI 70.4503.BP Opening angle stop Opening angle stop Opening angle Sop Opening angle Sop RAL 7037 dust grey 7014503.09 Legend With spring ONS Onyx black	As		CRISTALLO adh	esion plate	
Mirror Special nickel plated 70T4568C CRISTALLO mounting plate Front material Colour Part no Glass/mirror Matt-nickel plated 175M4C20N Hinge arm cover cap Print/stamp Logo Colour Part no Plain - NI 70.4503 Stamped Blum NI 70.4503.BP Opening angle stop Opening angle stop Opening angle Sop	Front material	Colour		Part no	
CRISTALLO mounting plate Front material Colour Part no Glass/mirror Matt-nickel plated 175M4C20N Hinge arm cover cap Print/stamp Logo Colour Part no Plain - NI 70.4503 Stamped Blum NI 70.4503.BP Opening angle stop Opening angle So Dark grey Part no Born part no Robert part	Glass/mirror	Matt-nicl	kel plated	70T4568C	
Front material Glass/mirror Matt-nickel plated 175M4C20N Hinge arm cover cap Print/stamp Logo Colour Part no Plain - NI 70.4503 Stamped Blum NI Opening angle stop Opening angle stop Opening angle So Bark grey 92° RAL 7037 dust grey Part no 7014503.09 Legend With spring ONS Onyx black	Mirror	Special ı	nickel plated	70T4568C	
Front material Glass/mirror Matt-nickel plated 175M4C20N Hinge arm cover cap Print/stamp Logo Colour Part no Plain - NI 70.4503 Stamped Blum NI Opening angle stop Opening angle stop Opening angle So Bark grey 92° RAL 7037 dust grey Part no 7014503.09 Legend With spring ONS Onyx black					
Glass/mirror Matt-nickel plated 175M4C20N Hinge arm cover cap Print/stamp Logo Colour Part no Plain NI 70.4503 Stamped Blum NI 70.4503.BP Opening angle stop Opening angle stop Opening angle stop Opening angle grey 7014503 92° RAL 7037 dust grey Total stop Onyx black	Act.		CRISTALLO mo	unting plate	
Print/stamp Logo Colour Part no Plain - NI 70.4503 Stamped Blum NI 70.4503.BP Opening angle Colour Part no Opening angle stop Opening angle sto	Front material	Colour		Part no	
Print/stamp Logo Colour Part no Plain - NI 70.4503 Stamped Blum NI 70.4503.BP Opening angle stop Opening angle Colour Part no 85° Dark grey 7014503 92° RAL 7037 dust grey 7014503.09 Legend With spring ONS Onyx black	Glass/mirror	Matt-nicl	Matt-nickel plated		
Print/stamp Logo Colour Part no Plain - NI 70.4503 Stamped Blum NI 70.4503.BP Opening angle stop Opening angle Colour Part no 85° Dark grey 7014503 92° RAL 7037 dust grey 7014503.09 Legend With spring ONS Onyx black					
Print/stamp Logo Colour Part no Plain - NI 70.4503 Stamped Blum NI 70.4503.BP Opening angle stop Opening angle Colour Part no 85° Dark grey 7014503 92° RAL 7037 dust grey 7014503.09 Legend With spring ONS Onyx black					
Print/stamp Logo Colour Part no Plain - NI 70.4503 Stamped Blum NI 70.4503.BP Opening angle stop Opening angle Colour Part no 85° Dark grey 7014503 92° RAL 7037 dust grey 7014503.09 Legend With spring ONS Onyx black			Hinge arm cover	can	
Plain − NI 70.4503 Stamped Blum NI 70.4503.BP Opening angle Colour Part no 85° Dark grey 7014503 92° RAL 7037 dust grey 7014503.09 Legend • With spring ONS Onyx black	Print/stamp	Logo			
Stamped Blum NI 70.4503.BP	•	_			
Opening angle stop Opening angle Colour B5° Dark grey 70T4503 92° RAL 7037 dust grey TOT4503.09 Legend With spring ONS Onyx black		Blum	NI		
Opening angle Colour Part no 85° Dark grey 70T4503 92° RAL 7037 dust grey 70T4503.09 Legend With spring ONS Onyx black 	Stampou	Dia			
Opening angle Colour Part no 85° Dark grey 70T4503 92° RAL 7037 dust grey 70T4503.09 Legend With spring ONS Onyx black 			Opening angle st	nn	
85° Dark grey 70T4503 92° RAL 7037 dust grey 70T4503.09 Legend With spring ONS Onyx black	Onening angle	Colour	opening ungle of		
92° RAL 7037 dust grey 70T4503.09 Legend With spring ONS Onyx black					
Legend ■ With spring ONS Onyx black			st arev		
With spring ONS Onyx black	OL.	TIAL 7007 dus	or groy	7014300.03	
With spring ONS Onyx black	Legend				
	•	40	NS Onyx black		
		NI			

Disclaimer of liability

If the Blum fittings are installed according to instructions and on suitable glass and mirror fronts, they will meet the requirements concerning the stability of the connection.

This is monitored through internal and external testing.

As the adhesive and/or the adhesive process are beyond our control, Blum cannot accept liability for claims arising from the failure or malfunction of this/ these process/es.

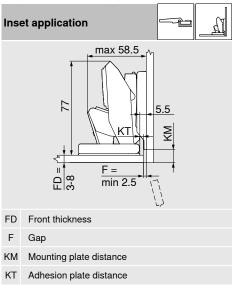
It is recommended that the adhesive be applied by an experienced glass manufacturer.

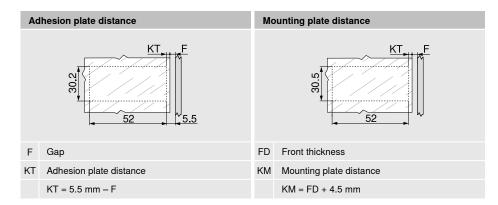
Planning glass display cabinets

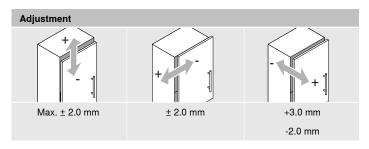
CLIP top BLUMOTION CRISTALLO 110°



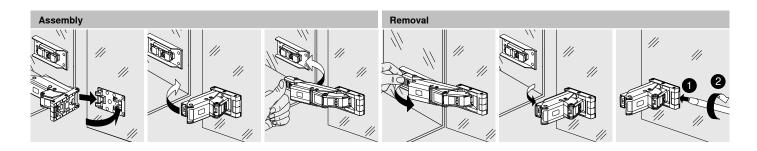
Hinge dimensions and gap calculation based on factory setting (mounting plate spacing = 0 mm)







Note



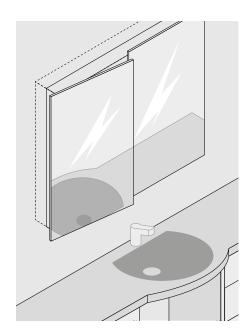
CLIP top BLUMOTION CRISTALLO 95°



Order specification Bathroom mirror cabinets with fronts that protrude all the way around



- Mounting plate is glued on to the front
- Boss drilling on the cabinet
- CLIP top BLUMOTION with integrated BLUMOTION (and deactivation option)
- CLIP top without closing mechanism (spring)
- Tool-free fixing to mounting plate
- Three-dimensional front adjustment
- With INSERTA tool-free hinge to door assembly





Matt-nickel plated

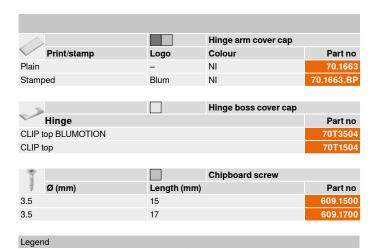
Disclaimer of liability

If the Blum fittings are installed according to instructions and on suitable glass and mirror fronts, they will meet the requirements concerning the stability of the connection.

This is monitored through internal and external testing.

As the adhesive and/or the adhesive process are beyond our control, Blum cannot accept liability for claims arising from the failure or malfunction of this/these process/es.

It is recommended that the adhesive be applied by an experienced glass manufacturer.



ONS Onyx black

NI Nickel plated

Note

Only recommended for wall cabinets due to lower load bearing limits!

With spring

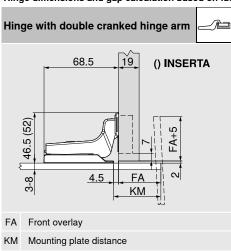
Unsprung

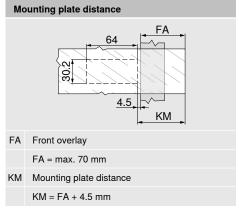
Planning Bathroom mirror cabinets with fronts that protrude all the way around

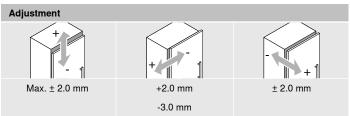
CLIP top BLUMOTION CRISTALLO 95°



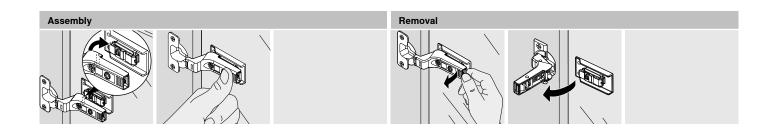
Hinge dimensions and gap calculation based on factory setting (mounting plate spacing = 0 mm)







Note



CLIP top BLUMOTION CRISTALLO 110°



Order specification angled application



- Hinge for glass and mirror doors
- Adhesion plate is glued on to the front, without glass drilling
- CLIP top BLUMOTION with integrated BLUMOTION (and deactivation option)
- CLIP top with or without closing mechanism (spring)
- Tool-free fixing to boss and mounting plate
- Three-dimensional front adjustment

WA	Angled -5°	WA	5°	Angled 10°	15°
	№ 106		№ 103		№ 105
	Nº 107			Nº 101	№ 102
WA a	ingled ap	plication			

(E)		CRISTALLO 110°	
Hinge	Spring	Colour	Part no
CLIP top BLUMOTION	•	NI	71B4500C
CLIP top	•	NI	71T4500C
CLIP top	0	NI	70T4500CTL

As	CRISTALLO adhe	sion plate
Front material	Colour	Part no
Glass/mirror	Matt-nickel plated	70T4568C
Mirror	Special nickel plated	70T4568C

		Hinge arm cover cap)
Print/stamp	Logo	Colour	Part no
Plain	-	NI	70.4503
Stamped	Blum	NI	70.4503.BP

Disclaimer of liability

If the Blum fittings are installed according to instructions and on suitable glass and mirror fronts, they will meet the requirements concerning the stability of the connection.

This is monitored through internal and external testing.

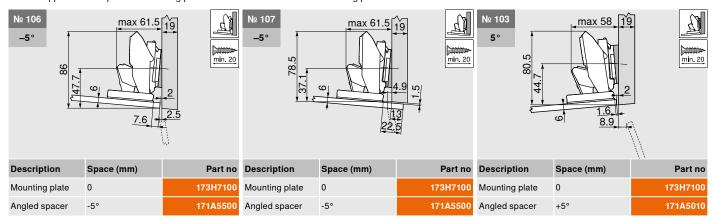
As the adhesive and/or the adhesive process are beyond our control, Blum cannot accept liability for claims arising from the failure or malfunction of this/ these process/es.

It is recommended that the adhesive be applied by an experienced glass manufacturer.

Leger	nd		
•	With spring	ONS	Onyx black
0	Unsprung	NI	Nickel plated

Note

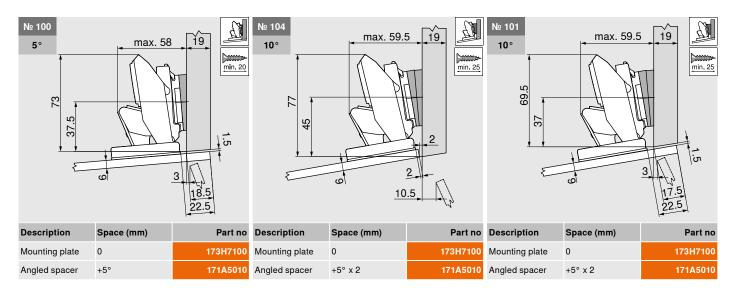
These dimensions are based on a 19 mm thick cabinet. The application changes in cases of deviation. In these cases a trial is recommended. Some applications require the mounting plate to be moved from the standard fixing positions.

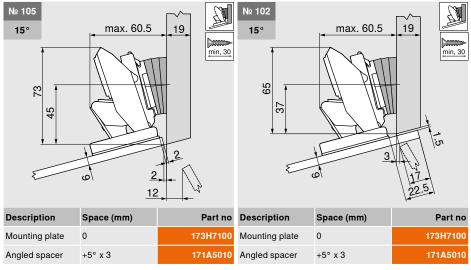


Planning angled application

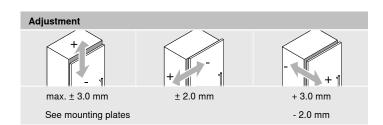
CLIP top BLUMOTION CRISTALLO 110°

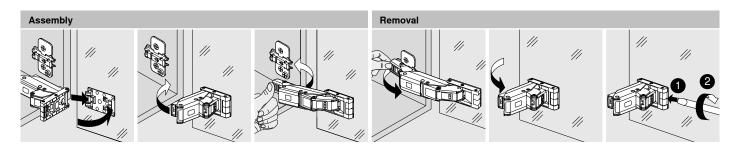






Note





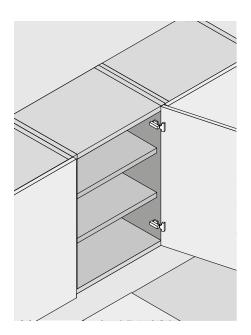
CLIP top BLUMOTION for thin doors 110°

Ablum

Order specification



- Hinge for doors of 8-14 mm
- EXPANDO T fixing system for a variety of front materials
- CLIP top BLUMOTION with integrated BLUMOTION (and deactivation option)
- CLIP top with or without closing mechanism (spring)
- 0-protrusion (for inner pull-outs or pull-out surrounds)
- Tool-free fixing to mounting plate
- Three-dimensional front adjustment



Overlay application, dual application	<u>U</u>			
Boss		EXPANDO T		
Hinge	Spring	Colour		Part no
CLIP top BLUMOTION	•	NI ONS		71B453T
CLIP top	•	NI		71T453T
CLIP top	0	NI		70T453T.TL

The different overlay applications can be achieved with the appropriate fixing position.

Leger	nd		
•	With spring	ONS	Onyx black
0	Unsprung	NI	Nickel plated

EXPANDO T area of application

EXPANDO T is suitable for fixing Blum fittings to thin front materials in furniture manufacturing. With sufficient stability and strength, front materials of 8 mm thickness and above may be used.

Area of application and assembly recommendation					
Materials tested by Blum	Min. tightening torque (Nm)				
Chipboard (transverse tensile strength > 0.4 N/mm²)	1.5				
MDF (transverse tensile strength > 0.6 N/mm²)	1.5				
HDF	2				
HPL	2				
Mineral composites	2				
Nero Assoluto natural granite stone	3				
Artificial stone – quartz composite	3				
Ceramic plates	3				

Accessories						
\triangle		Hinge arm cover c	ар			
Print/stamp	Logo	Colour	Part no			
Plain	-	NI ONS	70.4503			
Stamped	Blum	NI	70.4503.BP			

8		Hinge boss cover cap	
	Colour		Part no
CLIP top BLUMOTION	NI ONS		70T4504
CLIP top	NI		70T4504

		Opening angle	Opening angle stop				
	Opening angle	Colour	Part no				
85°		Dark grey	70T4503				
92°		RAL 7037 dust grey	70T4503.09				

Disclaimer of liability

Blum accepts no liability for the use of EXPANDO T in combination with materials not listed or fittings from other manufacturers. It is recommended that the assembly be carried out by an experienced furniture manufacturer.

Further information

Find out more about our new EXPANDO T fixing system for doors, lift systems and pull-outs



www.blum.com/EXPANDO_T_2

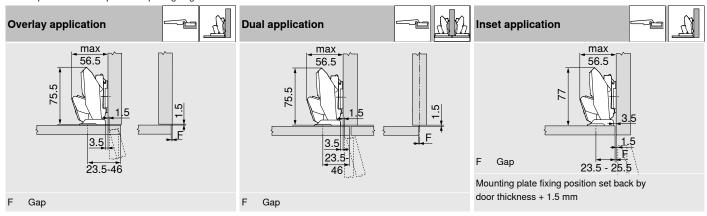
Planning

CLIP top BLUMOTION for thin doors 110°

Ablum

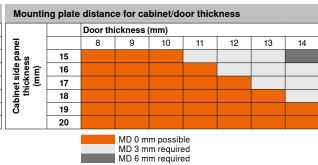
Hinge dimensions and gap calculation based on factory setting (mounting plate spacing = 0 mm)

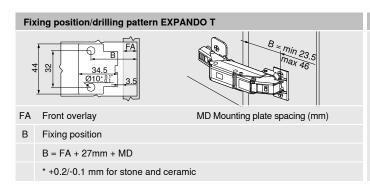
Front protrusion with up to 90° opening angle

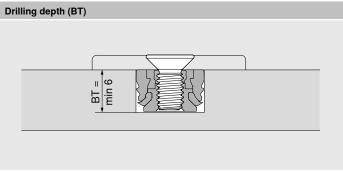


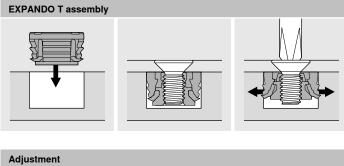
Assembly

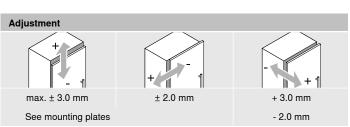
Fix	Fixing position																	
۵	Fron	Front overlay FA (mm)																
Σ	-3.5	-3	-2.5	-2	-1.5	-1	2.5	4	5.5	7	8.5	10	11.5	13	14.5	16	17.5	19
0	23.5	24	24.5	25	25.5	26	29.5	31	32.5	34	35.5	37	38.5	40	41.5	43	44.5	46
3	26.5	27	27.5	28	28.5	29	32.5	34	35.5	37	38.5	40	41.5	43	44.5	46		
6	29.5	30	30.5	31	31.5	32	35.5	37	38.5	40	41.5	43	44.5	46				
9	32.5	33	33.5	34	34.5	35	38.5	40	41.5	43	44.5	46						
MD	Mounting plate spacing (mm)																	
The minimum gap is always 0 mm.																		











CLIP top BLUMOTION for thin doors 110°



Order specification angled application



- Hinge for doors of 8-14 mm
- EXPANDO T fixing system for a variety of front materials
- CLIP top BLUMOTION with integrated BLUMOTION (and deactivation option)
- CLIP top with or without closing mechanism (spring)
- Tool-free fixing to mounting plate
- Three-dimensional front adjustment

WA	Angled -5°	WA	5°	Angled 10°	15°
	Nº 114		№ 115	Nº 116	№ 117
	Nº 110			Nº 112	Nº 113
WA a	ngled ap	plication			

Overlay application, dual apparent application	an a			
Boss		EXPANDO T		
Hinge	Spring	Colour	Part n	0
CLIP top BLUMOTION	•	NI	71B453	ВТ
CLIP top	•	NI	71T453	вт
CLIP top	0	NI	70T453T.T	ΓL

The different overlay applications can be achieved with the appropriate fixing position.

Legend							
•	With spring	ONS	Onyx black				
0	Unsprung	NI	Nickel plated				

These dimensions are based on a 19 mm thick cabinet. The application changes in cases of deviation. In these cases a trial is recommended. Some applications require the mounting plate to be moved from the standard fixing positions.

Accessories								
		Hinge arm cover cap						
Print/stamp	Logo	Colour	Part no					
Plain	-	NI	70.4503					
Stamped	Blum	NI	70.4503.BP					
8		Hinge boss cover cap						
	Colour		Part no					
CLIP top BLUMOTION	NI		70T4504					
CLIP top	NI		70T4504					

Disclaimer of liability

Blum accepts no liability for the use of EXPANDO T in combination with materials not listed or fittings from other manufacturers. It is recommended that the assembly be carried out by an experienced furniture manufacturer.

Further information

Find out more about our new EXPANDO T fixing system for doors, lift systems and pull-outs

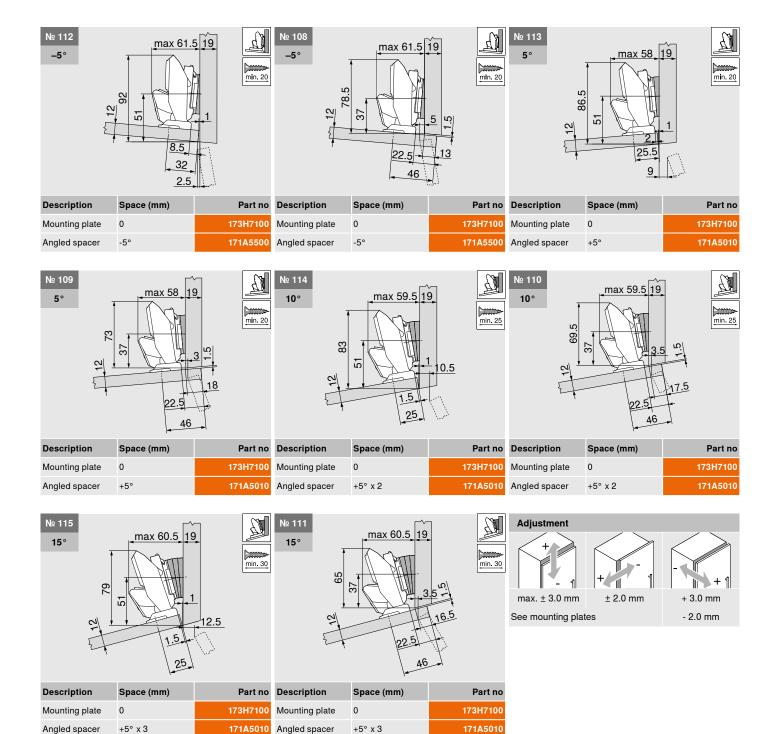


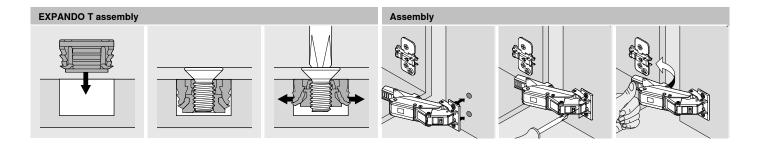
www.blum.com/EXPANDO_T_2

Planning angled application

CLIP top BLUMOTION for thin doors 110°

Ablum

















Blum in Austria and around the world

The company has eight plants in Vorarlberg, Austria, additional production sites in Poland, the USA and Brazil and 31 subsidiaries/representative offices. Blum supplies more than 120 markets. The Blum Group employs 8,000 people in total, 6,000 of whom work in Vorarlberg.

Global customer benefits

"Whether manufacturer, distributor, fitter or kitchen user – everybody should personally enjoy the benefits of Blum products" – that is Blum's philosophy on global customer benefits.

Innovations

To support customers with innovative fittings solutions and secure long-term success for the company, we need to consistently invest in research and development, in plants and facilities and in employee training. With more than 2,100 granted patents worldwide, Blum is one of Austria's most innovative companies.



Quality

Blum's comprehensive concept of quality does not only apply to products. Services and collaboration with customers and partners should also meet the same quality requirements.



Environment

At Blum, we believe that responsible ecological behaviour has long-term economic benefits. The longevity of products is just one of many important aspects. Other important measures include the use of environmentally-friendly processes, the intelligent use of materials and prudent energy management.



DYNAMIC SPACE

Good workflows, optimum use of storage space and top quality motion are important features of a practical kitchen. Blum's ideas for practical kitchens are designed to bring function, convenience and ergonomics to furniture interiors.







Blum South East Asia Pte. Ltd. 150 Ubi Avenue 4 #02-01 Ubi Biz-Hub Singapore 408825 Rep. of Singapore

Tel.: +65 6 547 1760 Fax.: +65 6 547 1761

E-Mail: info.sg@blum.com

www.blum.com

Julius Blum GmbH Furniture Fittings Mfg. 6973 Höchst, Austria Tel.: +43 5578 705-0

Fax: +43 5578 705-44 E-mail: info@blum.com

www.blum.com







