

CLIP top BLUMOTION

Everything inside





CLIP top BLUMOTION is setting new benchmarks



High-tech for perfect **motion**

BLUMOTION inside

With CLIP top BLUMOTION, you have "everything inside:" Because

BLUMOTION, our function for silent and effortless closing action, is integrated into the boss.

Get to know the advantages of integrated BLUMOTION and discover the possibilities of the new CLIP top BLUMOTION hinge. Inspire your customers: With perfect motion, for all furniture doors, for the lifetime of the furniture.

Content

- 4 Integrated BLUMOTION
- 6 Silent and effortless closing action
- 8 BLUMOTION deactivation
- 10 New hinge pivoting point
- 12 Elegant design
- 14 Other advantages
- 16 Case studies
- 18 Assembly devices for CLIP top BLUMOTION
- 20 Ordering and planning information
- 58 Assembly and adjustment
- 60 The Blum brand



Innovative technology concentrated into the smallest space




в umoтion integrated

into the hinge boss

Precise movement like clockwork – the integrated BLUMOTION is a technical masterpiece that fits into the smallest space providing silent and effortless closing action for furniture doors.

CLIP top BLUMOTION is designed to open and close 200,000 times: for fascinating quality of motion – for the lifetime of the furniture.



BLUMOTION for silent and effortless closing action



Inspiring perfect motion for **every** door

Silent and effortless, that's how furniture doors close with BLUMOTION – regardless of the front weight or closing speed.

Due to the ideal relationship between the closing mechanism and BLUMOTION, a gentle push is all that's required for closing – even for small and light doors.



Silent and effortless closing action also for small doors



BLUMOTION deactivation option

For high quality of motion for small or light doors, the BLUMOTION function on one of the two hinges, can be easily deactivated.

Simply slide the switch on the hinge boss, then close the door once. Deactivation is now complete.



Space for new opportunities



New hinge pivoting point for **thicker** doors

With the new 110° hinge, you can now implement thicker doors up to 24 mm – depending on the application. The new pivoting point ensures that during the opening process, the door does not foul on the cabinet face.

As a consequence of this ingenious new geometry, it is possible to achieve a smaller door gap. Thicker doors can also be accomodated.



Elegant design for a high-quality look



Fascinating **technology**in a stylish body

Despite the sophisticated technology in the hinge boss, CLIP top BLUMOTION is no different in size and visible proportions from other CLIP top hinges.

And the elegant product design also highlights the highquality character and look of CLIP top BLUMOTION.

Additional advantages of CLIP top BLUMOTION

Assembly made easy



CLIP top BLUMOTION is extremely user friendly.

This provides many advantages for assembly and adjustment.



CLIP

The tried and tested CLIP mechanism stands for simple, tool-free hinge assembly.

- You can continue to use existing mounting plates.
- The drilling pattern for the hinge boss remains unchanged for CLIP top BLUMOTION, a 13 mm drilling depth is sufficient.
- The new INSERTA mechanism enables tool-free fixing of the hinge to the door.



CLIP top

Tops when it comes to adjustment: Like other CLIP top hinges, CLIP top BLUMOTION enables easy, 3-dimensional adjustment via an infinitely variable spiral screw depth adjustment and a cam height adjustment for different mounting plates.



CLIP top BLUMOTION

Because the BLUMOTION function is now integrated into the hinge, additional assembly processes are no longer necessary after adjustment is complete.

CLIP top BLUMOTION for more options



More choices when it comes to door thickness, by virtue of the new pivot points

Technology for different

areas of application



For perfect motion for small doors, BLUMOTION only has to be activated on one hinge.



Gaining storage space: With the optimised 155° hinge.



Whether it's wood, wide or narrow alu frames – you have many options when it comes to materials.



 $\ensuremath{\mathsf{CLIP}}$ top BLUMOTION can be used with almost any application, e.g. with an angled door.

Everything for that familiar, precise assembly

Updates to your existing assembly devices



All assembly devices and templates are available at www.blum.com.

Our machines and templates make CLIP top BLUMOTION assembly easy.

You can continue to use existing assembly devices from Blum. There are either no or only minimal adjustments required.

New machines & templates now contain all new settings and additional parts.

The following gives you an overview of which drilling and insertion machines as well as template settings need to be changed and whether or not additional parts are required.

Overview of new items

	Drilling depth stop	Set drilling depth	Insertion ram	Drill bit (Ø 35/Ø 8) without tip	Other
	required	required	Required if hinges are inserted	Required for material thicknesses < 16 mm	
Drilling and insertion machines					
PRO-CENTER/MINIPRESS PRO	MZK.2005 ¹⁾	at 13 mm	MZM.0040	M01.ZB35.OS	
				M01.ZB08.OS	
MINIPRESS P/MINIPRESS M	M30.1304.01 M52.0909	at 13 mm	MZM.0040	M01.ZB35.OS	
				M01.ZB08.OS	
Additional drilling head (MZK.9900)	MZK.9905				
Templates and assembly devices		at 13 mm			M31.1041.UN
Assembly devices Universal hand insertion tool for hinges					ZME.07
					ZWE.07
Only in combination with drilling head MZK Do not use a hammer to insert the h		RTA boss fixing			
	7				8

CLIP top BLUMOTION 110° hinge

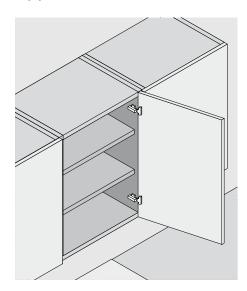
Product



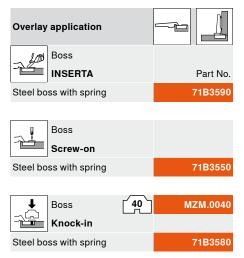
Description

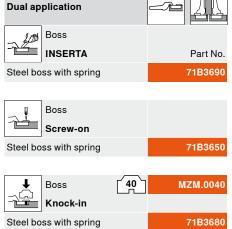
- All metal hinge, nickel plated
- 110° opening angle
- With integrated **BLUMOTION**
- With **BLUMOTION** deactivation facility
- with convenient spiral-tech depth adjustment
- Compatible with existing mounting plates
- With closing mechanism (spring)
- Tool-free door to cabinet assembly and removal
- 3-dimensional adjustment (with relevant mounting plate)
- With INSERTA tool-free boss assembly

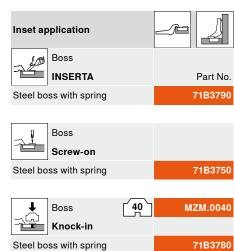
Application



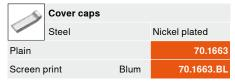
Order specification

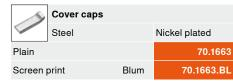


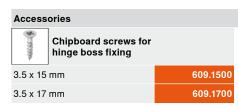










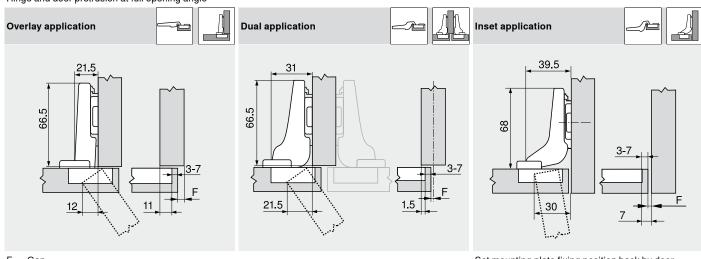




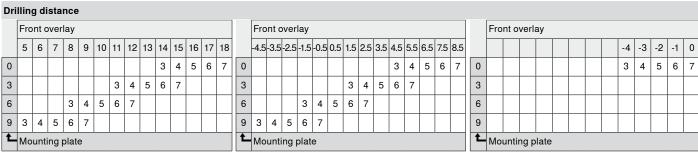


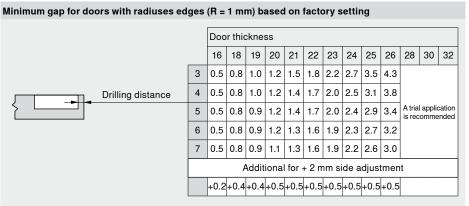
Hinge dimensions and gap calculation based on factory setting (mounting plate spacing = 0 mm)

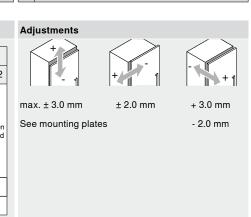
Hinge and door protrusion at full opening angle

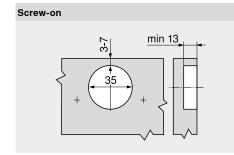


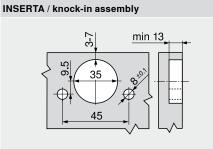
Gap Set mounting plate fixing position back by door thickness + 1.5 mm

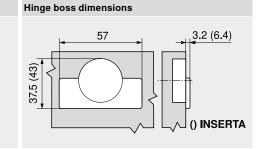












CLIP top BLUMOTION 110° special hinge

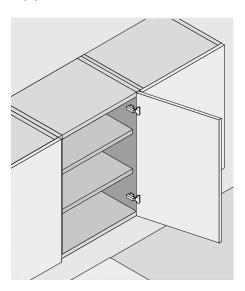
Product



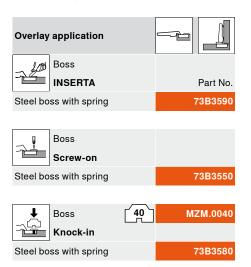
Description

- All metal hinge, nickel plated
- Hinge with large overlay for thick cabinet sides
- 110° opening angle
- With integrated **BLUMOTION**
- With **BLUMOTION** deactivation facility
- with convenient spiral-tech depth adjustment
- Compatible with existing mounting plates
- With closing mechanism (spring)
- Tool-free door to cabinet assembly and removal
- 3-dimensional adjustment (with relevant mounting plate)
- With INSERTA tool-free boss assembly

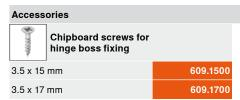
Application



Order specification





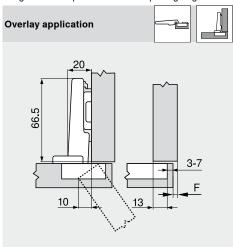






Hinge dimensions and gap calculation based on factory setting (mounting plate spacing = 0 mm)

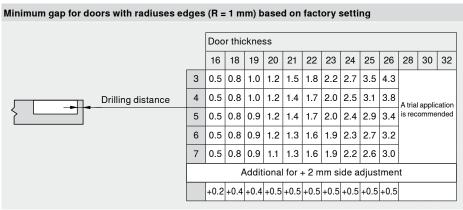
Hinge and door protrusion at full opening angle



F Gap

Drilling distance

	Fro	nt c	ver	lay										
	7	8	9	10	11	12	13	14	15	16	17	18	19	20
0										3	4	5	6	7
3							3	4	5	6	7			
6				3	4	5	6	7						
9	3	4	5	6	7									
Ĺ	↑ Mounting plate													









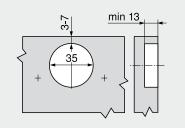
max. ± 3.0 mm
See mounting plates

± 2.0 mm

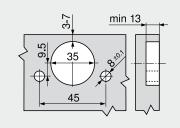
+ 3.0 mm

- 2.0 mm

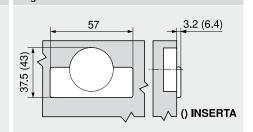
Screw-on



INSERTA / knock-in assembly



Hinge boss dimensions



CLIP top 155° hinge

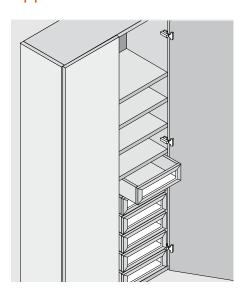
Product



Description


- All metal hinge, nickel plated
- 155° opening angle
- For cabinets with inner drawers or pull-outs
- with convenient spiral-tech depth adjustment
- Compatible with existing mounting plates
- With or without closing mechanism (spring)
- Tool-free door to cabinet assembly and removal
- 3-dimensional adjustment (with relevant mounting plate)
- With INSERTA tool-free boss assembly

Application




Order specification

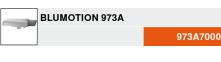








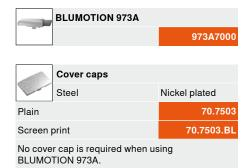
Use hinges for a dual application and a 9 mm spaced mounting plate

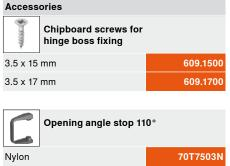


71T7530N

Zinc boss with spring

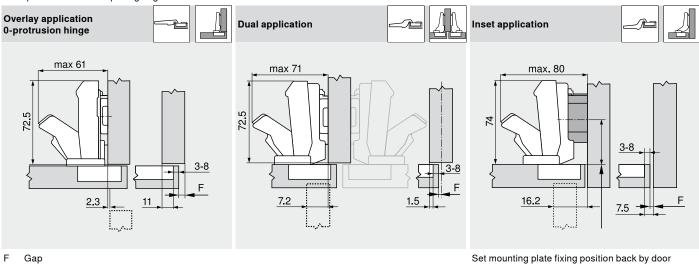


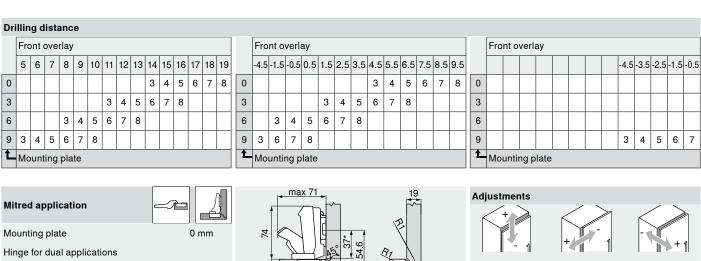




Hinge dimensions and gap calculation based on factory setting (mounting plate spacing = 0 mm or 9 mm)

Door protrusion for 90° opening angle

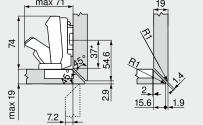




Hinge for dual applications

Surrounding mitered applications for 19 mm door thickness

* 37 mm for mounting plate with dimension A=37 mm



max. ± 3.0 mm

thickness + 1.5 mm

± 2.0 mm

+ 3.0 mm

See mounting plates

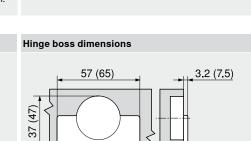
- 2.0 mm

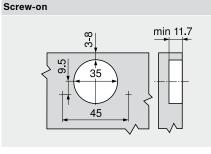
() INSERTA

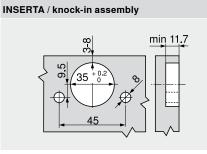
Minimum gap for doors with radiuses edges (R = 1 mm) based on factory setting

For doors up to 24 mm thick no gap is required.

We recommend a trial application for door thicknesses more than 24 mm or an application adjacent to the wall.







CLIP top BLUMOTION Profile door hinge

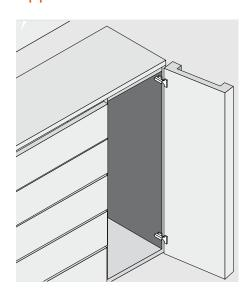
Product




Description

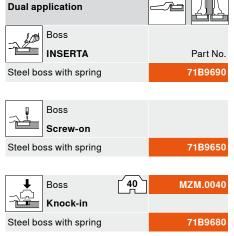
- All metal hinge, nickel plated
- Hinge for thick doors and doors with profile
- -95° opening angle
- With integrated **BLUMOTION**
- With **BLUMOTION** deactivation facility
- with convenient spiral-tech depth adjustment
- Compatible with existing mounting plates
- With closing mechanism (spring)
- Tool-free door to cabinet assembly and removal
- 3-dimensional adjustment (with relevant mounting plate)
- With INSERTA tool-free boss assembly

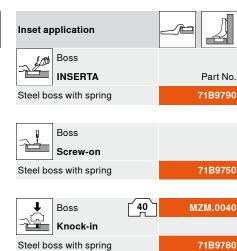
Application

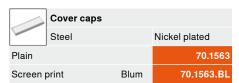


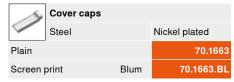
Order specification



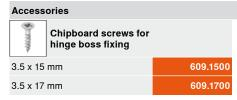








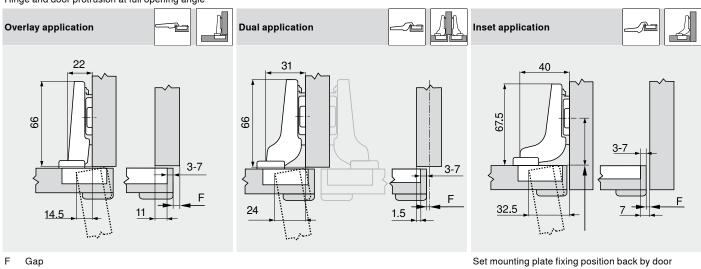


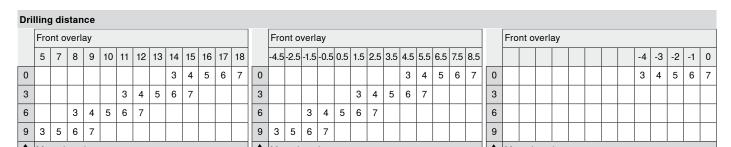




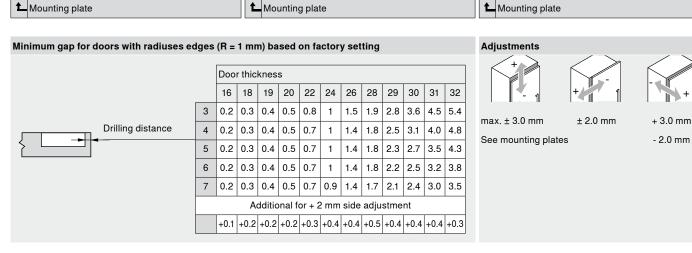
Hinge dimensions and gap calculation based on factory setting (mounting plate spacing = 0 mm)

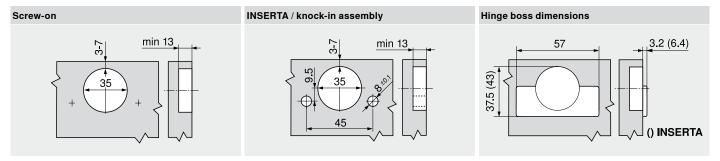
Hinge and door protrusion at full opening angle





thickness + 1.5 mm





CLIP top BLUMOTION Aluminium frame door hinge

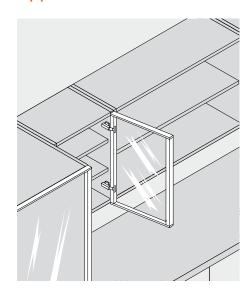
Product



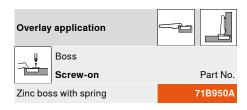
Description

- All metal hinge, nickel plated
- Hinge for narrow alu frame doors
- -95° opening angle
- With integrated **BLUMOTION**
- With **BLUMOTION** deactivation facility
- with convenient spiral-tech depth adjustment
- Compatible with existing mounting plates
- With closing mechanism (spring)
- Tool-free door to cabinet assembly and removal
- 3-dimensional adjustment (with relevant mounting plate)
- Boss fixing screws are included


Application

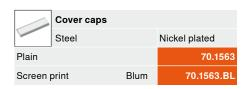


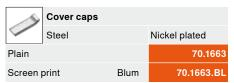
Order specification







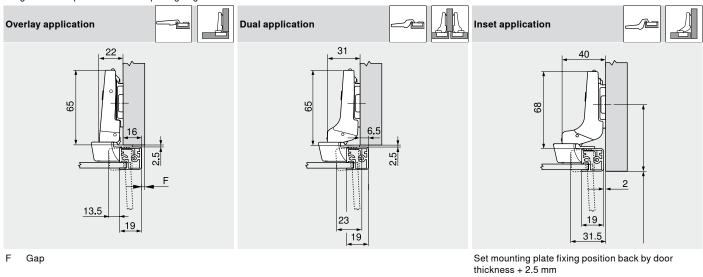




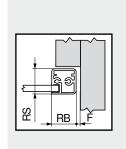
Ś	Cover caps		
	Steel		Nickel plated
Plain			70.1663
Screen	print	Blum	70.1663.BL

Hinge dimensions and gap calculation based on factory setting (mounting plate spacing = 0 mm)

Hinge and door protrusion at full opening angle







RB Frame width

		RS F	rame	thickn	ess						
		18	19	20	21	22	24	26	28	30	32
	18	0.2	0.3	0.4	0.6	0.7	1.2				
£	19	0.2	0.3	0.4	0.6	0.7	1.2				
widt	20	0.2	0.3	0.4	0.5	0.7	1.1	A trial application is recommended			
ате	21	0.2	0.3	0.4	0.5	0.7	1.0				
RB Frame width	22	0.2	0.3	0.4	0.5	0.7	1.1				
Additional for + 2 mm side adjustment											
		+0.1	+0.1	+0.2	+0.2	+0.3	+0.3				

Adjustments





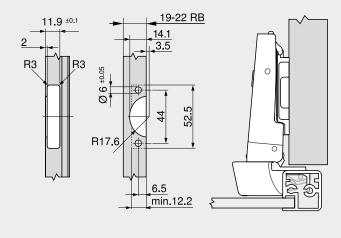
± 2.0 mm



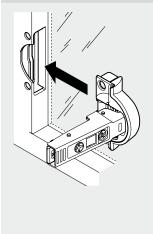
max. ± 3.0 mm
See mounting plates

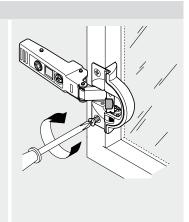
+ 3.0 mm - 2.0 mm

11.9 ±0.1 19-22 RB



Assembly





CLIP top BLUMOTION Blind corner hinge inset application

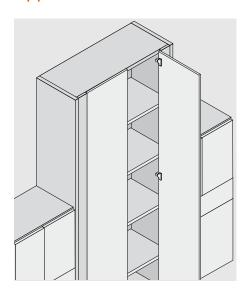
Product



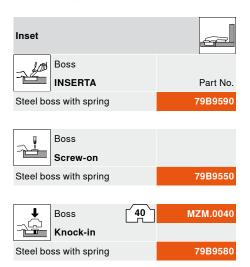
Description

- All metal hinge, nickel plated
- Hinge for blind corner applications
- -95° opening angle
- With integrated **BLUMOTION**
- With **BLUMOTION** deactivation facility
- with convenient spiral-tech depth adjustment
- Compatible with existing mounting plates
- With closing mechanism (spring)
- Tool-free door to cabinet assembly and removal
- 3-dimensional adjustment (with relevant mounting plate)
- With INSERTA tool-free boss assembly

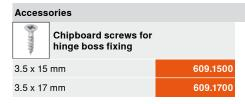
Application



Order specification







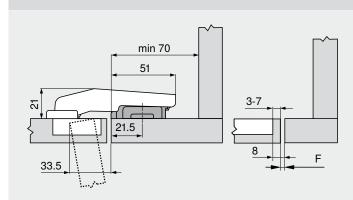


Hinge dimensions and gap calculation based on factory setting (mounting plate spacing = 3 mm)

Hinge and door protrusion at full opening angle

Inset






Move standard mounting plate fixing positions 15.5 mm nearer the edge of the blind corner (i.e. set back by 21.5 mm).

Use 3 mm spaced standard mounting plates only to ensure door and blind corner are flush on the inside.

F Gap

Minimum gap for doors with radiuses edges (R = 1 mm) based on factory setting



Adjustments







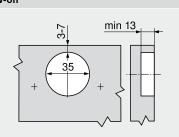
max. ± 3.0 mm

See mounting plates

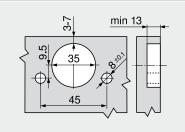
± 2.5 mm

± 1.0 mm

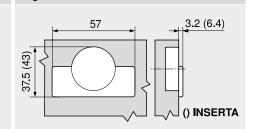
Screw-on



INSERTA / knock-in assembly



Hinge boss dimensions



CLIP top BLUMOTION +45° I – angled hinge half overlay

Product



Description

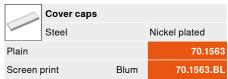
- All metal hinge, nickel plated
- -45° I angled hinge
- For corner cabinets with set back fronts
- -95° opening angle
- With integrated **BLUMOTION**
- With **BLUMOTION** deactivation facility
- with convenient spiral-tech depth adjustment
- Compatible with existing mounting plates
- With closing mechanism (spring)
- Tool-free door to cabinet assembly and removal
- 3-dimensional adjustment (with relevant mounting plate)
- With INSERTA tool-free boss assembly

Application

	40°	45°	50°
	Nº 23	Nº 24	Nº 25
	33	35	33
М		Nº 53	Nº 54
		33	33
A			
	37	35	35
ΛT	Nº 43	Nº 44	
	37	37	37
Ŋ.			
		33	33

Order specification





Acces	sories	
	Chipboard screws for hinge boss fixing	
3.5 x 15 mm		609.1500
3.5 x 17	7 mm	609.1700

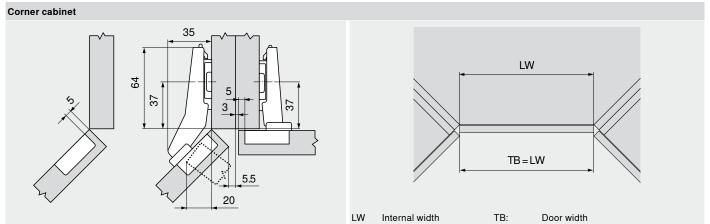


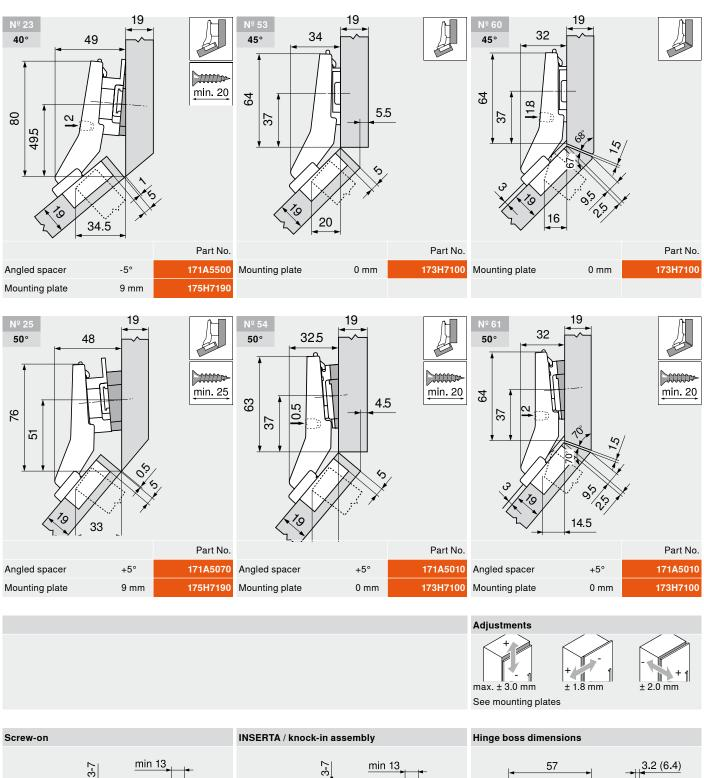
Planning

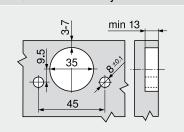
Important:

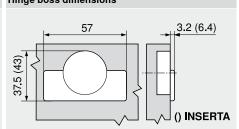
These dimensions are based on a 19 mm door and cabinet side thickness. Dimensions would need to be altered if either thickness varied from 19 mm.

A trial application is recommended. Some applications require the mounting plate to be moved from the standard fixing positions.









CLIP top BLUMOTION +45° II – angled hinge overlay

Product



Description

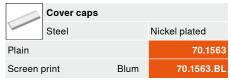
- All metal hinge, nickel plated
- -+45° II angled hinge
- 110° opening angle
- For corner cabinets with flush fronts
- With integrated **BLUMOTION**
- With **BLUMOTION** deactivation facility
- with convenient spiral-tech depth adjustment
- Compatible with existing mounting plates
- With closing mechanism (spring)
- Tool-free door to cabinet assembly and removal
- 3-dimensional adjustment (with relevant mounting plate)
- With INSERTA tool-free boss assembly

Application

	40°	45°	50°
	Nº 23	Nº 24	Nº 25
	33	35	33
М		Nº 53	Nº 54
		33	33
A			
	37	35	35
ΛT	Nº 43	Nº 44	
	37	37	37
Ŋ.			
		33	33

Order specification





Access	ories	
\$1-1000a	Chipboard screws for hinge boss fixing	
3.5 x 15 mm		609.1500
3.5 x 17	mm	609.1700

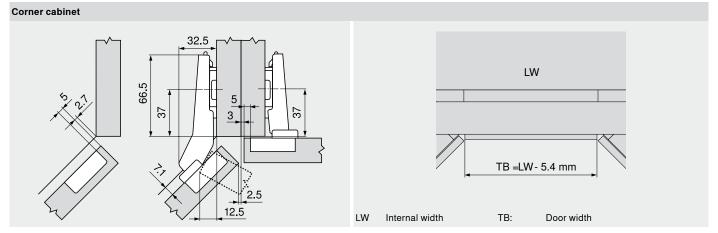


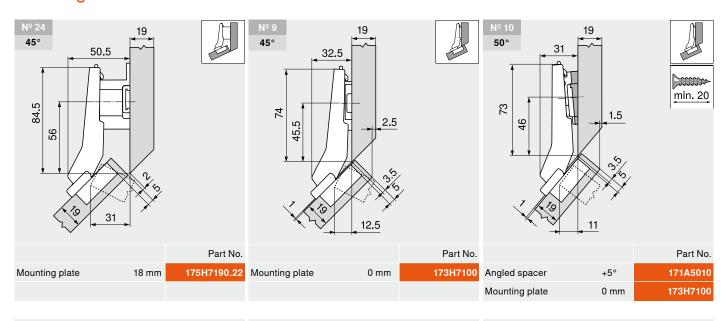
Planning

Important:

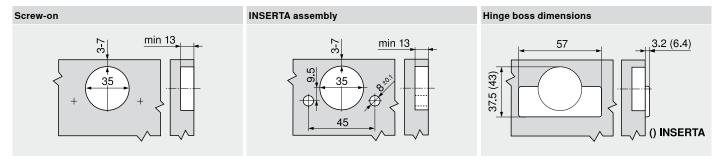
These dimensions are based on a 19 mm door and cabinet side thickness. Dimensions would need to be altered if either thickness varied from 19 mm.

A trial application is recommended. Some applications require the mounting plate to be moved from the standard fixing positions.









CLIP top BLUMOTION +45° III – angled hinge full overlay

Product



Description

- All metal hinge, nickel plated
- +45° III angled hinge
- -95° opening angle
- With integrated **BLUMOTION**
- With **BLUMOTION** deactivation facility
- with convenient spiral-tech depth adjustment
- Compatible with existing mounting plates
- With closing mechanism (spring)
- Tool-free door to cabinet assembly and removal
- 3-dimensional adjustment (with relevant mounting plate)
- With INSERTA tool-free boss assembly

Application

	40°	45°	50°
М	Nº 23	Nº 24	
	33	35	33
М	-	№ 53	Nº 54
		33	33
A	Nº 8		
	37	35	35
ΛΠ	Nº 43	Nº 44	
	37	37	37
Ŋ.	-		
		33	33

Order specification



	Cover caps		
	Steel		Nickel plated
Plain			70.1563
Screen print		Blum	70.1563.BL

Access	Accessories					
	Chipboard screws for hinge boss fixing					
3.5 x 15	mm	609.1500				
3.5 x 17	mm	609.1700				

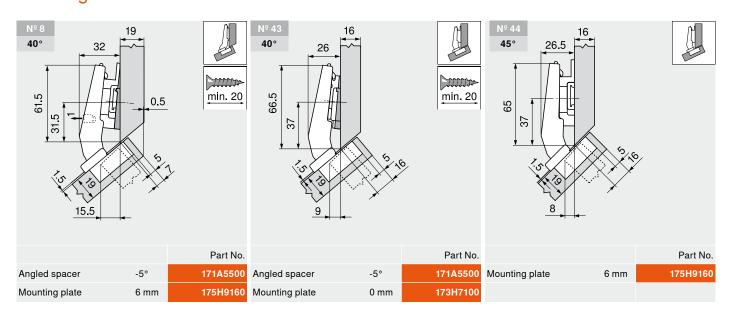


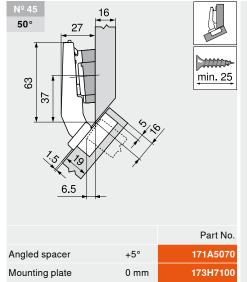
Planning

Important:

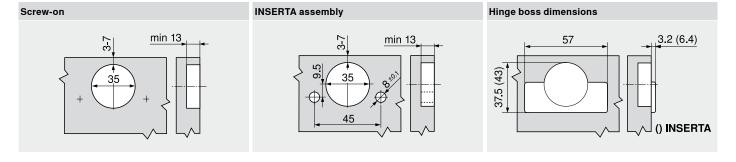
These dimensions are based on a 19 mm door and cabinet side thickness. Dimensions would need to be altered if either thickness varied from 19 mm.

A trial application is recommended. Some applications require the mounting plate to be moved from the standard fixing positions.









CLIP top BLUMOTION +30° II – angled hinge overlay

Product



Description

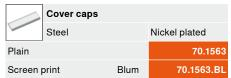
- All metal hinge, nickel plated
- -+30° II angled hinge
- -95° opening angle
- With integrated **BLUMOTION**
- With **BLUMOTION** deactivation facility
- with convenient spiral-tech depth adjustment
- Compatible with existing mounting plates
- With closing mechanism (spring)
- Tool-free door to cabinet assembly and removal
- 3-dimensional adjustment (with relevant mounting plate)
- With INSERTA tool-free boss assembly

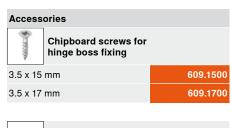
Application

	25°	30°	35°
	Nº 20	Nº 21	Nº 22
	38	39	39
M	Nº 50		Nº 52
	38	39	39
M	Nº 5		
	43	39	39
M	Nº 40	Nº 41	Nº 42
	41	41	41
<u> </u>	Nº 57		
	38	39	39

Order specification





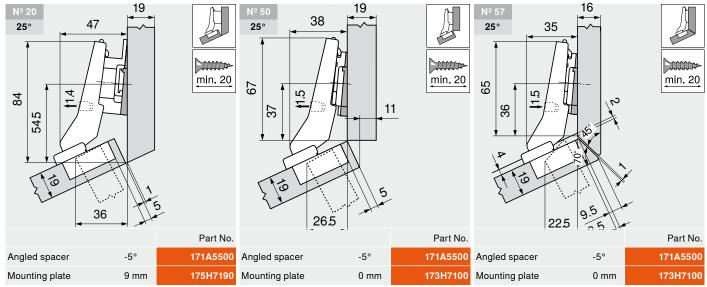


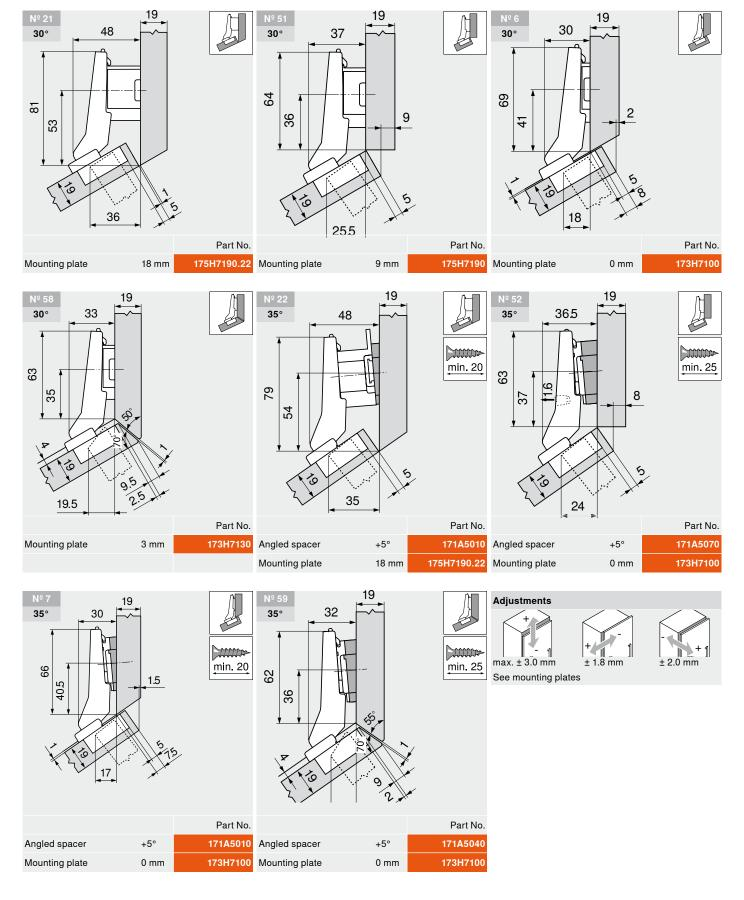


Planning

Important:

These dimensions are based on a 19 mm door and cabinet side thickness. Dimensions would need to be altered if either thickness varied from 19 mm.





CLIP top BLUMOTION +30° III – angled hinge full overlay

Product



Description

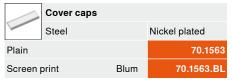
- All metal hinge, nickel plated
- -+30° III angled hinge
- -95° opening angle
- With integrated **BLUMOTION**
- With **BLUMOTION** deactivation facility
- with convenient spiral-tech depth adjustment
- Compatible with existing mounting plates
- With closing mechanism (spring)
- Tool-free door to cabinet assembly and removal
- 3-dimensional adjustment (with relevant mounting plate)
- With INSERTA tool-free boss assembly

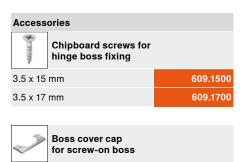
Application

	25°	30°	35°
	Nº 20	Nº 21	Nº 22
	38	39	39
М	№ 50		Nº 52
	38	39	39
A	№ 5		
	43	39	39
ΛT	Nº 40	Nº 41	Nº 42
	41	41	41
Ţ.	Nº 57		
	38	39	39

Order specification







Nickel plated

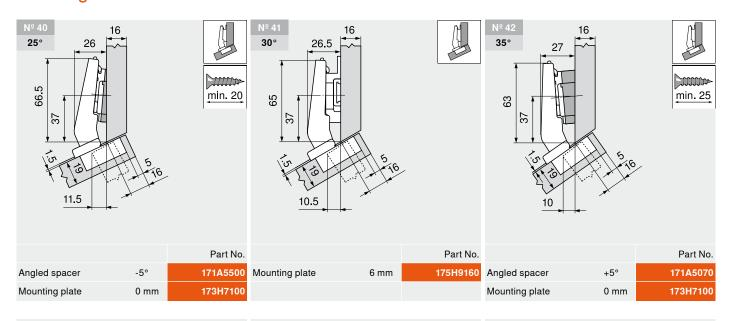
Steel

70T3504

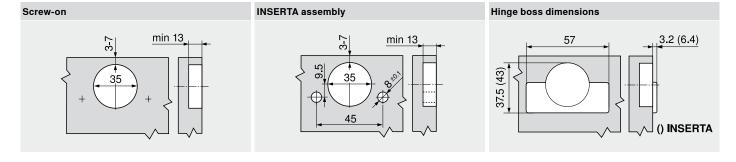
Planning

Important:

These dimensions are based on a 19 mm door and cabinet side thickness. Dimensions would need to be altered if either thickness varied from 19 mm.







CLIP top BLUMOTION +20° II – angled hinge overlay

Product



Description

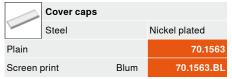
- All metal hinge, nickel plated
- +20° II angled hinge
- -95° opening angle
- With integrated **BLUMOTION**
- With **BLUMOTION** deactivation facility
- with convenient spiral-tech depth adjustment
- Compatible with existing mounting plates
- With closing mechanism (spring)
- Tool-free door to cabinet assembly and removal
- 3-dimensional adjustment (with relevant mounting plate)
- With INSERTA tool-free boss assembly

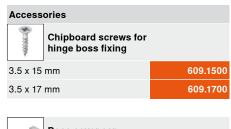
Application

	15°	20°	25°		
	Nº 18	Nº 19			
	42	43	38		
M	Nº 48				
	42	43	38		
Û	Nº 3				
	45	43	43		
ΛT	№ 38				
	45	45	41		
Ŵ.	Nº 55		Nº 57		
	42	43	38		

Order specification





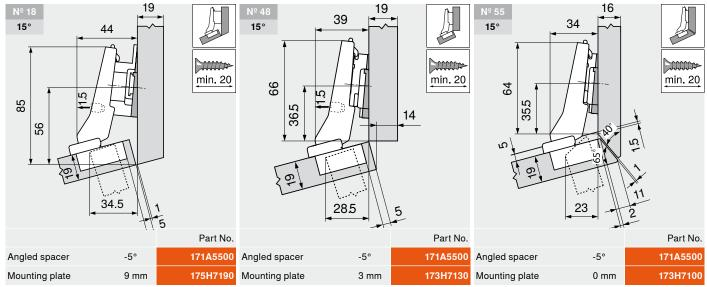


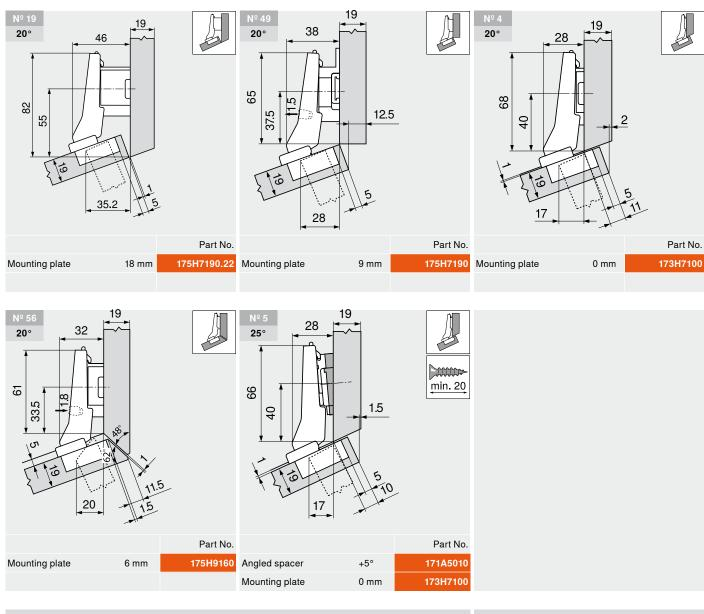


Planning

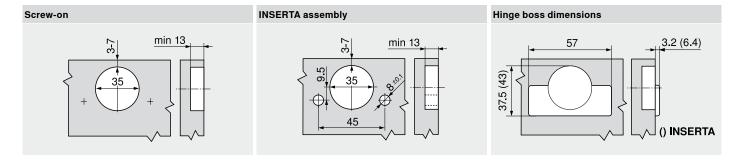
Important:

These dimensions are based on a 19 mm door and cabinet side thickness. Dimensions would need to be altered if either thickness varied from 19 mm.









CLIP top BLUMOTION +15° III – angled hinge full overlay

Product



Description

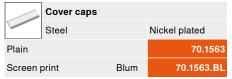
- All metal hinge, nickel plated
- +15° III angled hinge
- -95° opening angle
- With integrated **BLUMOTION**
- With **BLUMOTION** deactivation facility
- with convenient spiral-tech depth adjustment
- Compatible with existing mounting plates
- With closing mechanism (spring)
- Tool-free door to cabinet assembly and removal
- 3-dimensional adjustment (with relevant mounting plate)
- With INSERTA tool-free boss assembly

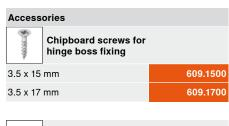
Application

	10°	15°	20°
М	Nº 17	Nº 18	
	44	42	43
М	Nº 47		
	44	42	43
M	№ 2		
	44	45	43
M	Nº 37		
	45	45	45
<u> </u>	-		
		42	43
_			

Order specification





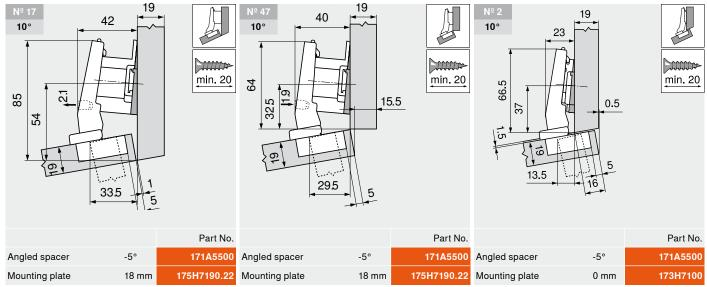


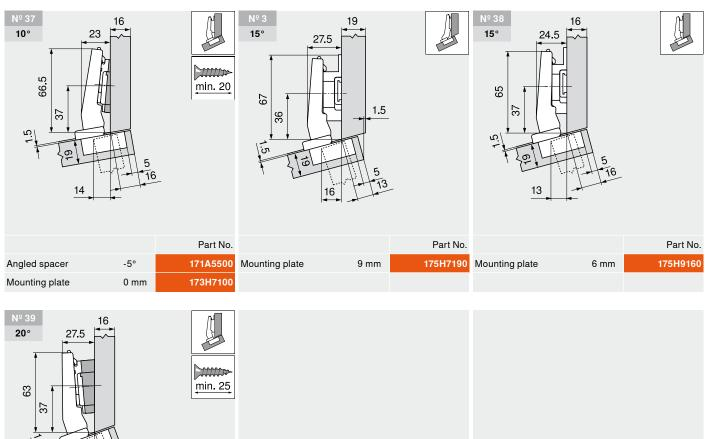
Boss cover cap for screw-on boss Steel Nickel plated 70T3504


Planning

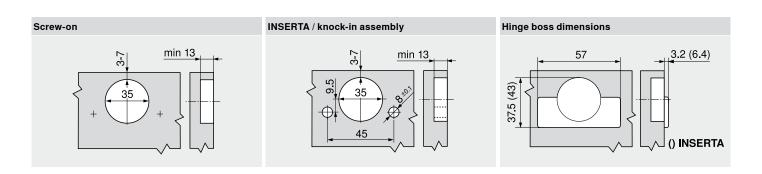
Important:

These dimensions are based on a 19 mm door and cabinet side thickness. Dimensions would need to be altered if either thickness varied from 19 mm.









See mounting plates

CLIP top BLUMOTION ±5° angled application

Product




Description

- All metal hinge, nickel plated
- ±5° angled application
- With integrated **BLUMOTION**
- With BLUMOTION deactivation facility
- -95° opening angle
- with convenient spiral-tech depth adjustment
- Compatible with existing mounting plates
- With closing mechanism (spring)
- Tool-free door to cabinet assembly and removal
- 3-dimensional adjustment (with relevant mounting plate)
- With INSERTA tool-free boss assembly


Application

	-5°		5°
Ш	Nº 15	M	Nº 16
	47		47
M		И	Nº 46
			47
À	-	М	Nº 1
			47
M	Nº 35	М	Nº 36
	47		47
Ņ	-	Ţ.	-

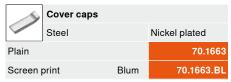
Order specification

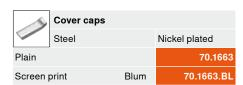












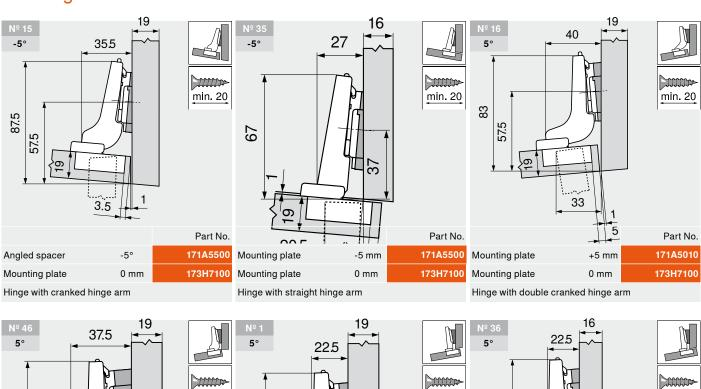


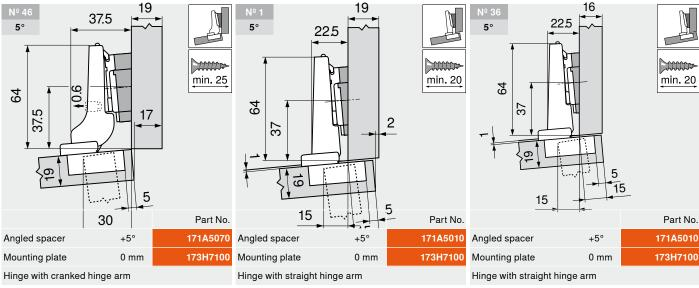
\$\(\tau_{\text{order}}\)	Chipboard screws for hinge boss fixing	
3.5 x 15	mm	609.1500
3.5 x 17	mm	609.1700

Planning

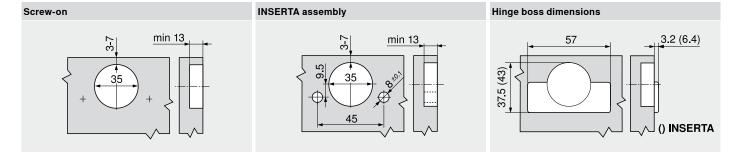
Important:

These dimensions are based on a 19 mm door and cabinet side thickness. Dimensions would need to be altered if either thickness varied from 19 mm. A trial application is recommended. Some applications require the mounting plate to be moved from the standard fixing positions.









CLIP top BLUMOTION -15° III – angled hinge full overlay

Product



Description

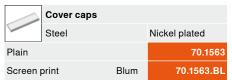
- All metal hinge, nickel plated
- --15° III angled hinge
- 110° opening angle
- With integrated **BLUMOTION**
- With **BLUMOTION** deactivation facility
- with convenient spiral-tech depth adjustment
- Compatible with existing mounting plates
- With closing mechanism (spring)
- Tool-free door to cabinet assembly and removal
- 3-dimensional adjustment (with relevant mounting plate)
- With INSERTA tool-free boss assembly


Application

	-20°	-15°	-10°
	Nº 12	Nº 13	Nº 14
	49	49	49
M	-		-
M	-		
M	№ 32	№ 33	Nº 34
	49	49	49
<u>(</u>	-	-	-

Order specification



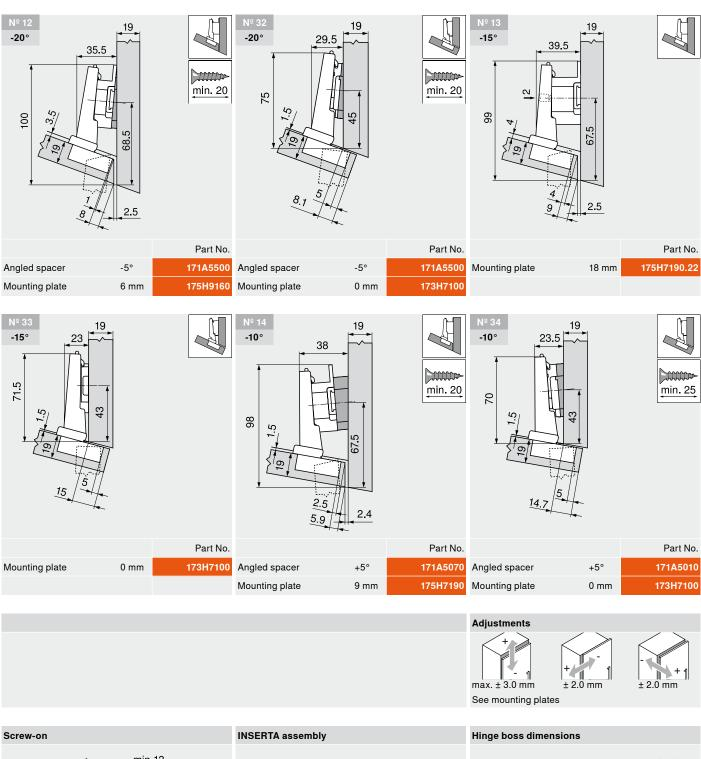


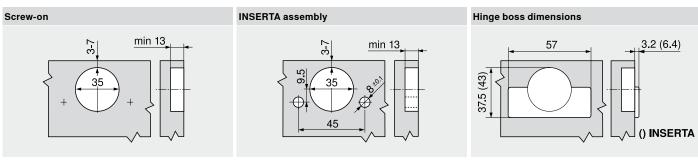


Planning

Important:

These dimensions are based on a 19 mm door and cabinet side thickness. Dimensions would need to be altered if either thickness varied from 19 mm.





CLIP top BLUMOTION -30° III – angled hinge full overlay

Product



Description

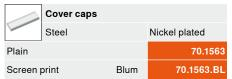
- All metal hinge, nickel plated
- --30° III angled hinge
- 110° opening angle
- With integrated **BLUMOTION**
- With **BLUMOTION** deactivation facility
- with convenient spiral-tech depth adjustment
- Compatible with existing mounting plates
- With closing mechanism (spring)
- Tool-free door to cabinet assembly and removal
- 3-dimensional adjustment (with relevant mounting plate)
- With INSERTA tool-free boss assembly

Application

	-35°	-30°	-25°
	-	-	Nº 11
			51
M	-		-
M	-		
M	Nº 29		Nº 31
	51	51	51
Ţ.			

Order specification



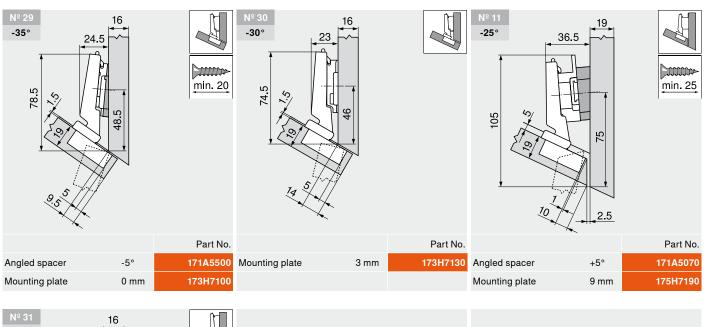


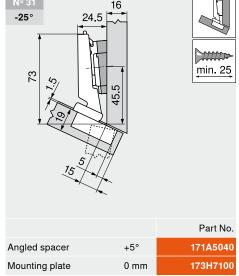


Planning

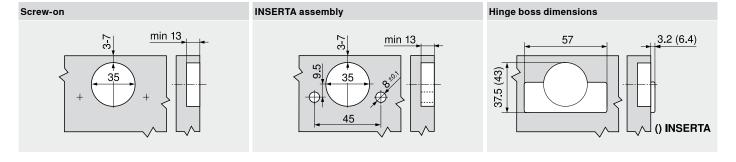
Important:

These dimensions are based on a 19 mm door and cabinet side thickness. Dimensions would need to be altered if either thickness varied from 19 mm.









CLIP top BLUMOTION -45° III – angled hinge full overlay

Product



Description


- All metal hinge, nickel plated
- --45° III angled hinge
- 110° opening angle
- With integrated **BLUMOTION**
- With **BLUMOTION** deactivation facility
- with convenient spiral-tech depth adjustment
- Compatible with existing mounting plates
- With closing mechanism (spring)
- Tool-free door to cabinet assembly and removal
- 3-dimensional adjustment (with relevant mounting plate)
- With INSERTA tool-free boss assembly

Application

-50°	-45°	-40°
Nº 26 53	Nº 27 53	Nº 28 53
		-

Order specification



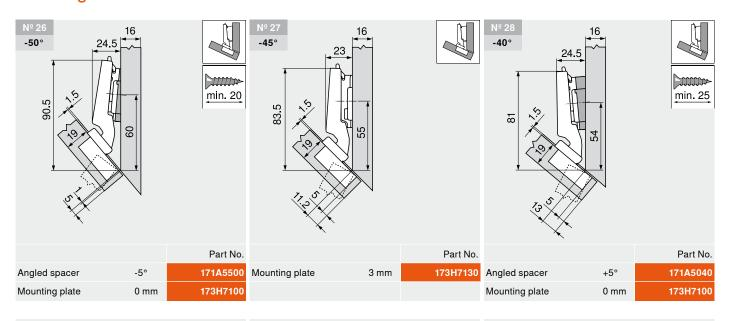




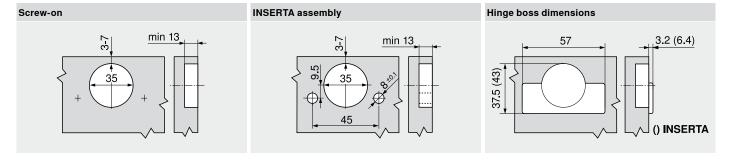
Planning

Important:

These dimensions are based on a 19 mm door and cabinet side thickness. Dimensions would need to be altered if either thickness varied from 19 mm.







CLIP top 110° hinge

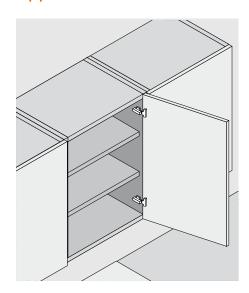
Product



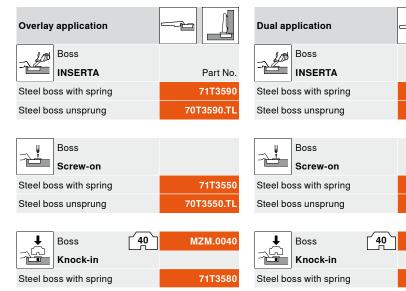
Description

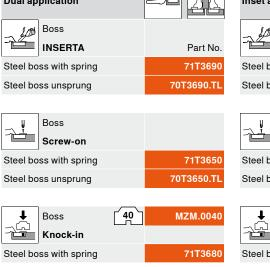
- All metal hinge, nickel plated
- 110° opening angle
- with convenient spiral-tech depth adjustment
- Compatible with existing mounting plates
- With or without closing mechanism (spring)
- Tool-free door to cabinet assembly and removal
- 3-dimensional adjustment (with relevant mounting plate)
- With INSERTA tool-free boss assembly


Application

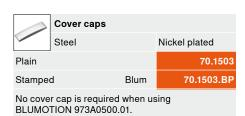


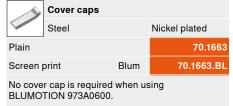
Order specification

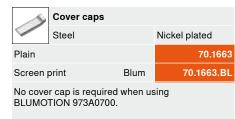


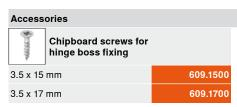










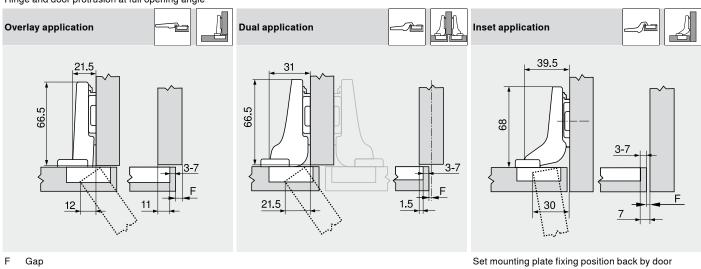


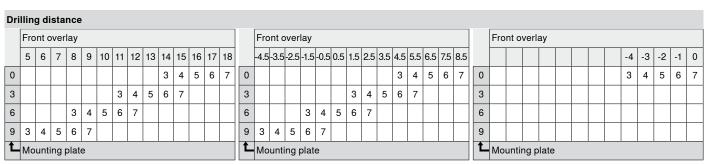




Hinge dimensions and gap calculation based on factory setting (mounting plate spacing = 0 mm)

Hinge and door protrusion at full opening angle

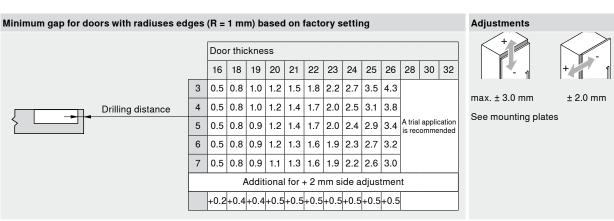


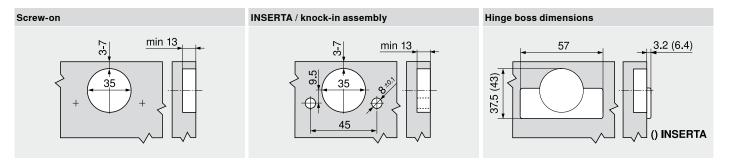


thickness + 1.5 mm

+ 3.0 mm

- 2.0 mm





CLIP top 110° special hinge

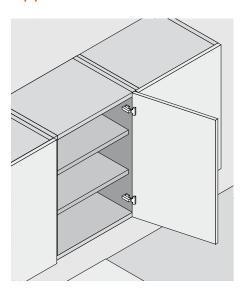
Product



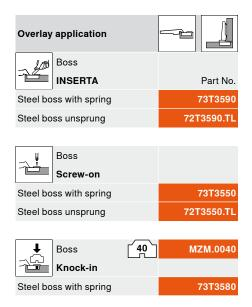
Description

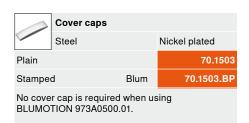
- All metal hinge, nickel plated
- Hinge with large overlay for thick cabinet sides
- 110° opening angle
- with convenient spiral-tech depth adjustment
- Compatible with existing mounting plates
- With or without closing mechanism (spring)
- Tool-free door to cabinet assembly and removal
- 3-dimensional adjustment (with relevant mounting plate)
- With INSERTA tool-free boss assembly

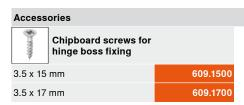
Application



Order specification





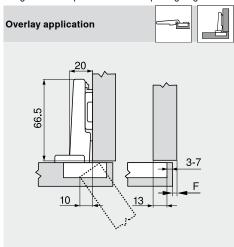






Hinge dimensions and gap calculation based on factory setting (mounting plate spacing = 0 mm)

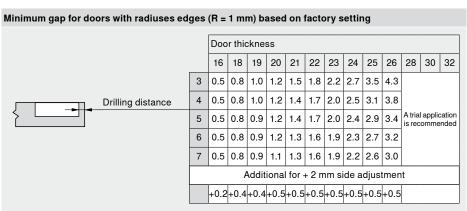
Hinge and door protrusion at full opening angle



F Gap

Drilling distance

	F	Front overlay													
	7		8	9	10	11	12	13	14	15	16	17	18	19	20
0											3	4	5	6	7
3								3	4	5	6	7			
6					3	4	5	6	7						
9	3		4	5	6	7									
Ĺ	Mounting plate														



Adjustments





max. ± 3.0 mm

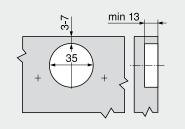
± 2.0 mm

+ 3.0 mm

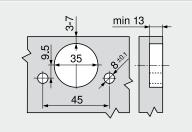
See mounting plates

- 2.0 mm

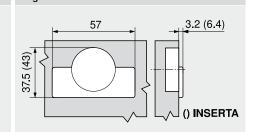
Screw-on



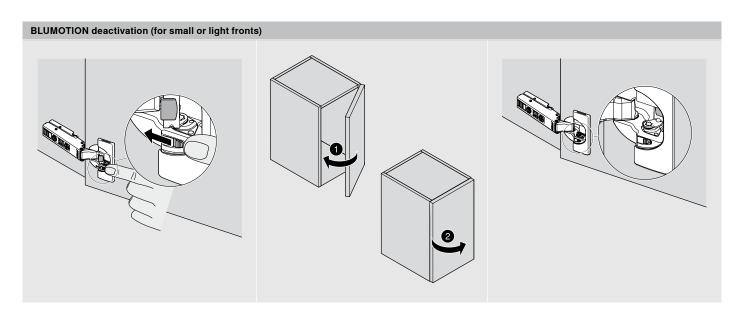
INSERTA / knock-in assembly

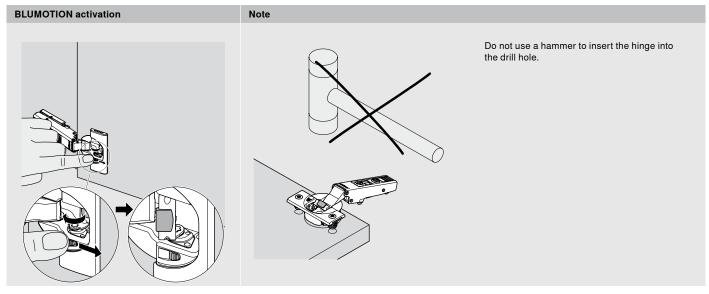


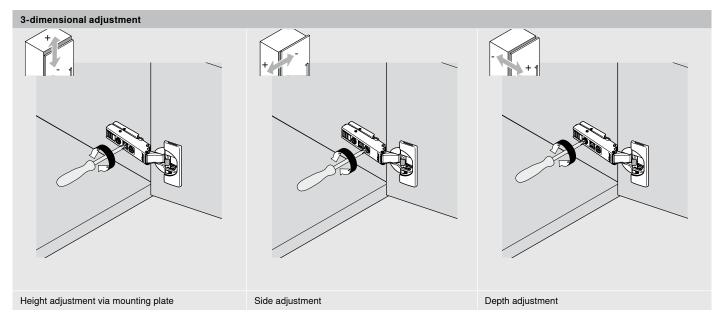
Hinge boss dimensions

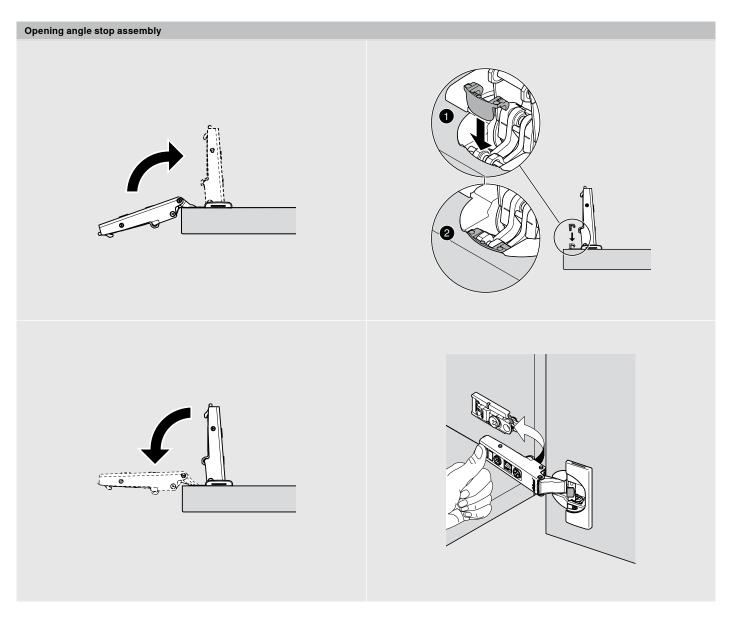


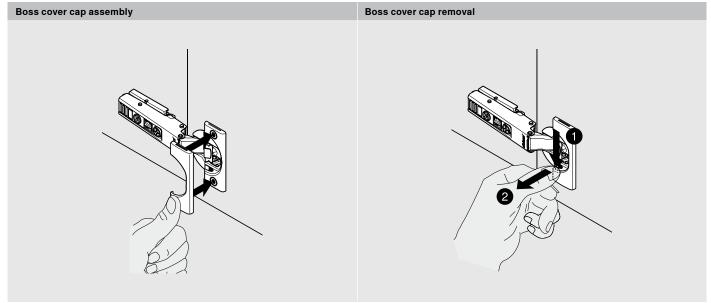
Assembly and adjustment













Perfecting motion



Our understanding of perfect **motion**

Blum turns the opening and closing of furniture into an experience that significantly increases the comfort of motion in the kitchen. Several thousand employees are continually working worldwide implementing our concept of the perfect motion possible. Within this process, we place the needs of the kitchen user as the focus of our actions. We are only satisfied when the kitchen user is satisfied. All of our partners who participate in the furniture making process profit from this focus.

For over 50 years, quality has been the highest principle for the development and manufacture of our products. Our fittings systems shout "high quality" with their well-thought-out function, recognised design and high durability. They are designed to inspire and trigger fascination for perfect motion. We also set the bar very high for the services we offer. They must provide the best possible support to our partners.

So that we can target our efforts at all levels, we are in a constant dialogue with kitchen users and regularly exchange information with furniture manufacturers, carpenters and distributors.



Blum Fittings For the lifetime of your kitchen

Blum South East Asia Pte. Ltd. 150 Ubi Avenue 4 #02-01 Ubi Biz-Hub

Singapore 408825 Tel.: (65) 6547 1760

Fax: (65) 6547 1761 Email: info.sg@blum.com

connect.blum.com







